# Many-Body Electronic Structure of NdNiO<sub>2</sub> and CaCuO<sub>2</sub>

Jonathan Karp<sup>®</sup>, <sup>1,\*</sup> Antia S. Botana, <sup>2</sup> Michael R. Norman, <sup>3</sup> Hyowon Park, <sup>3,4</sup> Manuel Zingl<sup>®</sup>, <sup>5</sup> and Andrew Millis<sup>5,6</sup>

<sup>1</sup>Department of Applied Physics and Applied Math, Columbia University,

New York, New York 10027, USA

<sup>2</sup>Department of Physics, Arizona State University, Tempe, Arizona 85287, USA

<sup>3</sup>Materials Science Division, Argonne National Laboratory, Argonne, Illinois 60439, USA

<sup>4</sup>Department of Physics, University of Illinois at Chicago, Chicago, Illinois 60607, USA

<sup>5</sup>Center for Computational Quantum Physics, Flatiron Institute, 162 5th Avenue,

New York, New York 10010, USA

<sup>6</sup>Department of Physics, Columbia University, New York, New York 10027, USA

(Received 31 January 2020; revised manuscript received 23 March 2020; accepted 20 April 2020; published 17 June 2020)

The demonstration of superconductivity in nickelate analogs of high  $T_c$  cuprates provides new perspectives on the physics of correlated electron materials. The degree to which the nickelate electronic structure is similar to that of cuprates is an important open question. This paper presents results of a comparative study of the many-body electronic structure and theoretical phase diagram of the isostructural materials  $CaCuO_2$  and  $NdNiO_2$ . Both  $NdNiO_2$  and  $CaCuO_2$  are found to be charge transfer materials. Important differences include the proximity of the oxygen 2p bands to the Fermi level, the bandwidth of the transition metal-derived 3d bands, and the presence, in  $NdNiO_2$ , of both Nd-derived 5d states crossing the Fermi level and a van Hove singularity that crosses the Fermi level as the out-of-plane momentum is varied. The low-energy physics of  $NdNiO_2$  is found to be that of a single Ni-derived correlated band, with additional accompanying weakly correlated bands of Nd-derived states that dope the Ni-derived band. The effective correlation strength of the Ni-derived d band crossing the Fermi level in  $NdNiO_2$  is found to be greater than that of the Cu-derived d band in  $CaCuO_2$ , but the predicted magnetic transition temperature of  $NdNiO_2$  is substantially lower than that of  $CaCuO_2$  because of the smaller bandwidth.

DOI: 10.1103/PhysRevX.10.021061

Subject Areas: Condensed Matter Physics,
Strongly Correlated Materials,
Superconductivity

# I. INTRODUCTION

The remarkable physics of layered copper oxide materials [1–4], including high transition temperature superconductivity for carrier concentrations not too far from optimal doping, electronic pseudogaps, and various forms of long- and short-range order, has challenged researchers over the more than 30 years since the discovery of superconductivity in La<sub>2-x</sub>Ba<sub>x</sub>CuO<sub>4</sub> [5]. Many cuprate superconductors are known; all share the structural motif of CuO<sub>2</sub> planes weakly coupled in the third dimension and the electronic motif of an approximately  $d^9$  electronic configuration for Cu, but differ in other details. A key question is whether the novel physics of these materials can be essentially understood in a one-band model with

Published by the American Physical Society under the terms of the Creative Commons Attribution 4.0 International license. Further distribution of this work must maintain attribution to the author(s) and the published article's title, journal citation, and DOI. strong local correlations [1] or whether other physics is important [6,7].

It was recognized early on that perspective on this issue could be gained from the analysis of materials with similar features but with a different local chemistry. Ni, which is adjacent to Cu on the periodic table, has been of particular interest in this regard [8-11]. Because Ni has one fewer proton than Cu, the d-electron count for Ni is typically expected to be lower than for Cu, but with appropriate chemistry a configuration close to Ni  $d^9$ , with one hole in the  $d_{x^2-y^2}$  orbital, might be achieved. Proposals to use artificial superlattices [12] have yet to yield such a configuration, but recently, trilayer systems with a formal valence of Ni<sup>4/3+</sup> ( $d^{8.67}$ ) and  $d_{x^2-y^2}$  holes were synthesized [13]. One of these materials (Pr<sub>4</sub>Ni<sub>3</sub>O<sub>8</sub>) is metallic but not superconducting, likely because the carrier concentration corresponds to a doping far beyond the optimal doping of typical cuprate superconductors.

 $NdNiO_2$  is isostructural to the "infinite layer" cuprate  $CaCuO_2$  and has a formal Ni  $d^9$  valence. The recent discovery [14] that  $NdNiO_2$  can be synthesized, hole doped, and made superconducting has created intense

<sup>\*</sup>jk3986@columbia.edu

excitement. There has been an outpouring of theoretical interest, with density-functional theory (DFT) [15–29], dynamical mean-field theory (DMFT) [24–27,30], and model-system [18,19,21,31–35] studies of the material. These papers have come to a variety of conclusions about the important low-energy physics of the nickelate materials and its relation to the low-energy physics of the cuprates. In this paper, we aim to clarify some of the issues.

Because transition metal oxides such as cuprates and nickelates are relatively ionic, the basic electronic structure problem may be posed in terms of corrections to a "formal valence" analysis of isolated ion electron affinities and ionization energies. The formal valence analysis provides an estimate of the average occupancies of the relevant orbitals including the transition metal d and oxygen p states. Hybridization in the solid leads to fluctuations about these average occupancies; the fluctuations are constrained by the strong local correlations of the transition metal d states, and the implications for the low-energy physics of the resulting correlated hybridization problem need to be determined.

For cuprates such as CaCuO<sub>2</sub>, formal valence and crystal symmetry considerations lead to the configuration Ca<sup>2+</sup>  $\operatorname{Cu}^{2+}(d^9)\operatorname{O}^{2-}(p^6)$  with the Cu hole in the  $d_{v^2-v^2}$  orbital. The Ca-d states are very high in energy and weakly coupled to the Cu-d and O-p states of relevance at lower energies, so Ca<sup>2+</sup> may be regarded as electrically inert. The two potentially relevant charge fluctuation processes are transfer of an electron from one Cu to another  $(2d^9 \rightarrow d^8d^{10})$ and from an O to a Cu  $(d^9 \rightarrow d^{10}\underline{L})$ . The energy cost of the former process defines the Hubbard parameter  $U = E[d^8d^{10}] - 2E[d^9]$ , while the energy cost of the latter defines the charge transfer parameter  $\Delta = E[d^{10}\underline{L}] - E[d^9]$ . In cuprates it is believed that  $U \sim 7-8 \gg \Delta \lesssim 3$  eV [36], so the  $d^8$  configuration is essentially irrelevant: the low-energy physics may be discussed in the manifold of states defined by the  $d^9$  and  $d^{10}$ L configurations.

For NdNiO<sub>2</sub> the formal valence considerations are similar, implying an average electronic configuration of Nd<sup>3+</sup> Ni<sup>1+</sup> ( $d^9$ ) O<sup>2-</sup> ( $p^6$ ). However, the relative importance of the Ni  $d^8$  configuration vis-à-vis  $d^{10}$ L is not yet determined. Further, Nd<sup>2+</sup> is low enough in energy that there is some charge transfer to Nd, meaning that at least the  $d^9$ L configuration, and perhaps also the  $d^8$ , needs to be considered even in the stoichiometric material. If  $d^8$  is important, one may ask whether the relevant  $d^8$  state is high spin (implying one hole in the  $d_{x^2-y^2}$  and one in the  $d_{3z^2-r^2}$ ), as proposed or implied by some calculations [10,15,24,31,34,35], or low spin (both holes in the  $d_{x^2-y^2}$  orbitals).

In this paper, we address these issues via a comparative study of the many-body electronic structure of  $NdNiO_2$  and the isostructural cuprate  $CaCuO_2$ . We use the density-functional theory plus dynamical mean-field theory method (DFT + DMFT) [37–40], building on previous DFT [9,15]

and DFT + DMFT [24–27,30] studies to determine manybody densities of states, orbital occupancies, phase boundaries, and mass enhancements.

### II. METHODS

Our study, in common with most theoretical studies of many-body electronic structure of solids, is formulated in a subspace of the full electronic Hilbert space that is constructed from single particle states obtained from a relatively inexpensive mean-field-type calculation. We employ DFT (QUANTUM ESPRESSO [41] with the Perdew-Burke-Ernzerhof form of the generalized gradient approximation exchange-correlation functional [42]); our DFT results are in agreement with prior literature [15–21,23,24,31]. We then use WANNIER90 [43] to construct a basis of maximally localized Wannier functions [44,45] spanning an energy window of interest. We employ two energy windows. One is a wide energy window that includes the full transition metal d manifold, the O-p states, and, in NdNiO<sub>2</sub>, the relevant Nd states. The second is a narrow energy window that includes only the "frontier orbitals" that cross the chemical potential. The wide energy window enables a natural connection to formal valence considerations and high-energy spectroscopies and helps define the frontier orbital model, while the frontier orbital window is better suited to discussions of the low-energy physics. In both cases the resulting Wannier bands reproduce the DFT bands very well. Details, including lattice constants, k-mesh and energy cutoffs used in the DFT calculations, specification of the energy windows in the Wannierization, visualization of some of the Wannier functions, and comparison of Wannier bands to the DFT bands, are provided in the Supplemental Material [46].

The Wannierization of the Nd-derived 5d states in NdNiO<sub>2</sub> has been the subject of discussion in the literature [16,17,19,23]. We use selective localization methods [50] as implemented in WANNIER90 [43] to localize only the Ni-d Wannier functions, which are also constrained to be centered on the Ni sites. The resulting fit yields not only physically reasonable Ni-d Wannier functions but also two Nd-centered orbitals, one of xy and one of  $3z^2 - r^2$  symmetry.

We define an effective Hamiltonian by projecting the Kohn-Sham states onto the Wannier basis and adding interactions that couple some of the states in the subspace. The interaction terms depend on the energy window and the choice of correlated orbitals, both because the sizes of the relevant orbitals are window dependent and because the value of U depends on screening which again is affected by the energy window. For our wide energy window calculations we choose the transition metal  $d_{x^2-y^2}$  and  $d_{3z^2-r^2}$  orbitals as the correlated subspace and use an interaction of Kanamori form [51] with U = 7 eV and J = 0.7 eV, representative of nickelates [52] and cuprates [36]. To compensate for the Hartree shifts induced by the added interactions, we include a double counting correction in the form proposed by Held [53] (see Supplemental Material for

details [46]). For the frontier orbital calculations we correlate only the  $d_{x^2-y^2}$ -derived orbitals and consider a range of U, noting that recent constrained random phase approximation calculations suggest a value of  $U \approx 3.1$  eV [16]. We then perform single-site DMFT calculations using the TRIQS software library [54,55] with the continuous-time hybridization expansion solver (CT-HYB) [56]. These calculations are "single shot" in the sense that the DFT density is not further updated.

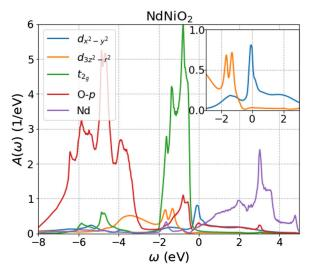
## III. RESULTS

The main panels of Fig. 1 show the many-body density of states projected onto the Wannier orbitals computed in the wide energy window for CaCuO<sub>2</sub> (right-hand panel) and NdNiO<sub>2</sub> (left-hand panel). In both materials, the removal spectrum ( $\omega < 0$ , with the chemical potential defined as the zero of energy) is dominated by O-p and non- $d_{x^2-y^2}$  states, and the addition spectrum ( $\omega > 0$ ) by a transition metal  $d_{x^2-y^2}$  and O-p hybrid, along with nearly empty Nd-derived bands in NdNiO2. The transition metal  $t_{2q}$  and  $d_{3z^2-r^2}$  states are essentially filled, although in NdNiO<sub>2</sub> close inspection of Fig. 1 reveals a tail of these states at  $\omega > 0$ . This tail is a consequence of hybridization with the Nd bands and is discussed in more detail below. In both materials the near chemical potential transition metal  $d_{x^2-y^2}$  spectrum exhibits a van Hove peak, which is at the chemical potential in the Ni material and below in the Cu material, a weak maximum at  $\omega \sim -2$  eV, and a gap (due to hybridization with the O-p states) at  $\sim 1-2$  eV below the chemical potential. The higher-lying parts of both the  $CaCuO_2$  and  $NdNiO_2$   $d_{x^2-y^2}$  and O-p addition spectra are similar, implying a non-negligible mixing of  $d_{x^2-y^2}$  and  $O-p_{\sigma}$  in both materials.

While the broad features of the spectral function are similar, several important differences are immediately evident. In the Ni material, Nd-derived states appear in both the addition and removal spectra. The resultant charge transfer to the Nd states dopes the Ni-O complex of states. We see that the centroid of the O-p states is about 2 eV lower in NdNiO<sub>2</sub> than in CaCuO<sub>2</sub>. In the Cu compound the oxygen degrees of freedom are very strongly hybridized with the transition metal degrees of freedom, as can be seen from the close correspondence of the near and above chemical potential O-p and Cu-d addition and removal spectra. In the Ni material, comparison of the O-p and Ni-d densities of states suggests weaker hybridization with the oxygen degrees of freedom in the immediate vicinity of the chemical potential.

We now consider the electronic states more quantitatively, beginning with the occupation probabilities of the different Wannier orbitals presented in Table I. We characterize the (uncorrelated) Nd and O states by their mean occupancies, obtained from an integral over negative energies of the relevant diagonal parts of the on-site portion of the many-body Green's function in the Wannier basis. For the transition metal ions, we present the mean occupancies of the  $d_{x^2-y^2}$  and  $d_{3z^2-r^2}$  states and the occurrence probabilities of different many-body configurations of the correlated orbitals, obtained as in Ref. [57].

For CaCuO<sub>2</sub>, all of the orbitals except the Cu- $d_{x^2-y^2}$  and O- $p_{\sigma}$  are to good approximation fully filled. Measured with respect to the Cu  $d^{10}/O$   $p^6$  configuration, there is one hole, which our calculation finds to be approximately equally



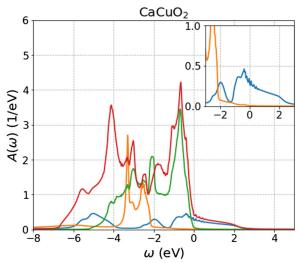


FIG. 1. Main panels: Orbitally resolved wide energy window DFT + DMFT spectral function summed over spin computed for NdNiO<sub>2</sub> (left-hand panel) and CaCuO<sub>2</sub> (right-hand panel) in the paramagnetic phase, treating the transition metal  $d_{x^2-y^2}$  and  $d_{3z^2-r^2}$  orbitals as correlated, with on-site interaction U=7 eV and J=0.7 eV at temperature T=290 K. Insets: Expanded view of near chemical potential region showing only  $d_{x^2-y^2}$  and  $d_{3z^2-r^2}$  contributions to the spectral function. The zero of energy is defined to be the chemical potential.

TABLE I. Left-hand portion: Occurrence probabilities P[config] of transition metal d configurations ( $e_g$  manifold). Right-hand portion: Occupancies  $N_{\text{state}}$  of transition metal  $d_{x^2-y^2}$ , O- $p_{\sigma}$ , and Nd-5d orbitals (summed over spin).

	$P[d^{10}]$	$P[d_{x^2-y^2}^9]$	$P[d_{3z^2-r^2}^9]$	$P[d^8]$	$N_{d_{x^2-y^2}}$	$N_{d_{3z^2-r^2}}$	$N_{\mathrm{O}-p_{\sigma}}$	$N_{ m Nd}$
NdNiO <sub>2</sub>	0.26	0.65	0.04	0.05	1.28	1.93	3.54	0.53
CaCuO <sub>2</sub>	0.55	0.43	0.00	0.02	1.54	2.00	3.50	

shared between the O- $p_{\sigma}$  and Cu- $d_{x^2-v^2}$  orbitals  $(\sim 50\% \ d^{10}\underline{L}$  and  $\sim 50\% \ d^9$ ). The total weight in the  $d^8$ configuration is very small relative to the  $d^{10}\underline{L}$  configuration, consistent with an identification of the cuprates as charge transfer insulators. The occurrence probabilities can be related to features in the spectral function following arguments given by Eskes and Sawatzky [36]. Corresponding to the  $\sim 50\%$  weight of the  $d^{10}\underline{L}$  configuration, the addition spectrum shows approximately equal weight of  $\text{O-}p_{\sigma}$  and  $\text{Cu-}d_{x^2-y^2}$  character. The feature in the removal spectrum at  $\omega \sim -5$  eV corresponds to the removal of an electron from a  $d^9$  configuration to create  $d^8$ , while the feature at  $-3 \text{ eV} \lesssim \omega < 0$  corresponds to the removal of an electron from  $d^{10}\underline{L}$  to create  $d^{9}\underline{L}$ . The approximately equal areas of the -5 and -3 eV  $< \omega < 0$  removal features is consistent with the calculated small proportion of  $d^8$  in the ground state.

Turning now to the Ni material we find that the Nd ions capture about 0.5 electrons (summed over both relevant Nd orbitals). A similar charge transfer is found in DFT and DFT + U calculations. About 0.3 of these electrons come from the Ni- $t_{2_a}$ , Ni- $d_{3z^2-r^2}$ , and O  $p_{\pi}$  and  $p_z$  orbitals. The remaining 0.2 is transferred from the Ni- $d_{x^2-y^2}$  and O- $p_{\sigma}$ complex, leading to a density of  $\text{O-}p_\sigma$  holes very much similar to that of the cuprates and  $d_{x^2-y^2}$  density about 0.2 electrons lower. The different ratio of  $d_{x^2-y^2}$  and O- $p_{\sigma}$  holes in the nickelate versus the cuprate is a reflection of the larger charge transfer energy in the nickelate. Most of this charge transfer is a hybridization effect, arising because occupied orbitals contain an admixture of Nd and higherlying unoccupied orbitals of Ni-d and  $O-p_{\sigma}$  states. However, as discussed in more detail below in our analysis of the Fermi surface in the narrow energy window case, there is an ~0.1 electron "self-doping" effect arising from actual charge transfer from primarily Ni-derived bands to primarily Nd-derived bands.

The proportion of  $d^8$  in the ground state remains very small (although slightly larger than in the Cu material). This finding is at variance with the results of Ref. [21], which employs a constrained DFT analysis and concludes that the  $d^8$  state is highly relevant in the nickelates. Looking at the spectral functions we see that, consistent with the small  $d^8$  fraction, the relative weight of the low-energy  $\omega \lesssim -4$  eV part of the removal spectrum for the Ni material is comparable to that in the near Fermi level part. The peak of

the  $d^8$  feature is at -5.5 eV in the nickelate and at -5 eV in the cuprate; in both materials the feature exhibits a tail to lower energies, which is longer in the nickelate. It is interesting that while the admixture of  $O-p_\sigma$  and  $d_{x^2-y^2}$  is only slightly smaller in the nickelate than in the cuprate, in the nickelates the admixture of O-p orbitals with  $t_{2g}$  is substantially smaller. While the wide spread in energy of the oxygen-related removal features makes it difficult to precisely define a charge transfer energy, we may conclude that the DMFT data place the Ni material in the same charge transfer insulator class as the cuprates but with less O-p involvement in the near Fermi-level states and a larger charge transfer gap.

We now consider in more detail the nature of the correlated near chemical potential states in the Ni material. Several authors have investigated the infinite layer nickelates using the spin density functional plus U (SDFT + U) method [9,10,15], which is in effect the Hartree approximation to the wide energy window DFT + DMFT method [58], although the use of a spin density-functional rather than the simple density-functional method is an important difference [59,60]. For a range of U including U = 0 this method finds that the ground state is antiferromagnetic and metallic with some hole doping on the majority spin  $d_{x^2-y^2}$ orbital and an empty minority spin  $d_{x^2-v^2}$  orbital. This state is the Hartree (single determinant) version of the DMFT state reported here. As the magnitude of the on-site interaction is increased beyond a critical value  $U_c \approx$ 6 eV, the DFT + U method with the fully localized limit double counting scheme [61] finds [10,15] a first-order transition to a state with a fully filled majority spin  $d_{x^2-y^2}$ orbital and holes on the  $d_{3z^2-r^2}$  orbital in the minority spin channel (the transition is absent if the around mean field double counting scheme [62] is used instead). The full occupancy of the majority spin  $d_{x^2-y^2}$  state indicates an orbitally selective Mott transition, while the holes in the minority spin channel indicate an admixture of high spin  $d^8$ in the ground state, thus identifying the nature of the firstorder transition. This transition is not found in the DFT + DMFT calculations at the U values we have studied, but within a DFT + DMFT perspective at U = 10 eV, Lechermann [24] finds an orbitally selective state with insulating  $d_{x^2-y^2}$  and metallic  $d_{3z^2-r^2}$ , implying a small but important admixture of  $d^8$ . Studies of other compounds find that the DFT + U approximation very substantially

underestimates the critical U of the low-spin to high-spin transition [59] and that the spin-polarized DFT functionals overestimate the spin splitting of the d states [60]. We therefore believe that this aspect of the DFT + U calculations is not relevant to NdNiO<sub>2</sub>. However, as an exploration of a theoretically interesting model, a DMFT-based investigation of orbitally selective Mott and high-spin-low-spin transitions in models with two correlated orbitals coupled to one or more uncorrelated bands would be desirable.

In charge transfer systems the effective interaction strength is determined not only by the U and J parameters but by the double counting correction, which is the subject of some discussion [63,64] and is one of the significant uncertainties in the DFT + DMFT and DFT + U methodologies. A decreasing of the double counting shifts the d bands up with respect to the p bands, and can thus have the effect of increasing the correlation strength. To show this effect, we have performed additional calculations for CaCuO<sub>2</sub> with the O-p orbital energies decreased by 1 eV, effectively increasing the charge transfer energy  $(\varepsilon_d - \varepsilon_p)$ . This decreases the admixture of  $d^{10}\underline{L}$  in the ground state and yields a density of states somewhat closer to the one for the nickelate (see Supplemental Material [46]). The occurrence probabilities are  $P[d^{10}] = 0.42$ ,  $P[d^9] = 0.56$ , and  $P[d^8] = 0.02$ , which are approximately halfway between the results obtained for both compounds using the Held double counting (see Table I). In NdNiO<sub>2</sub>, changing the double counting would change both the p-d energy splitting and the overlap in energy between Niderived and Nd-derived states. The latter effect would change the doping of the Ni-derived states, which raises issues of charge self-consistency. A detailed investigation of the effects of the double counting correction and full charge self-consistency in NdNiO2 is beyond the scope of this work, but is desirable to be addressed in future works.

Finally, we quantify the strength of correlations via the  $d_{x^2-y^2}$  component of the electron self-energy shown in Fig. 2. We see immediately that the self-energy magnitude in the Cu material is much less than in the Ni material. The self-energy corresponding to the calculation with increased charge transfer energy  $(\varepsilon_d - \varepsilon_p)$  in CaCuO<sub>2</sub> is still somewhat smaller than the self-energy for the nickelate material. One quantitative metric is the renormalization factor  $Z=[1-\partial {\rm Im}\Sigma(i\omega_n)/\partial\omega_n|_{\omega_n\to 0}]^{-1}.$  For the transition metal  $d_{r^2-v^2}$  orbitals, these are Z=0.26 (Ni) and Z=0.75 (Cu) in the wide energy window calculations. In the case of increased  $\varepsilon_d - \varepsilon_p$  in the Cu material we find Z = 0.50. Note that these are the "orbital basis" Z values, determined from the diagonal elements of the projection of the selfenergy operator onto the Wannier basis. Also of physical relevance is the "band basis" Z, describing the states crossing the Fermi level, where the admixture of  $O-p_{\sigma}$ reduces the magnitude of the band basis self-energy. For the Ni material we find that the band basis Z is about 0.33. For

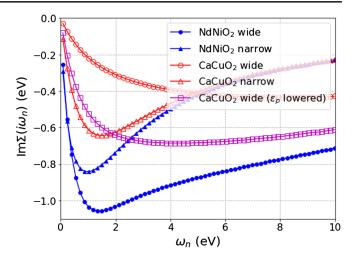


FIG. 2. Imaginary part of the Matsubara self-energy for the  $d_{x^2-y^2}$  orbital for NdNiO<sub>2</sub> (blue, filled symbols) and CaCuO<sub>2</sub> (red and magenta, open symbols) at T=290 K, for both the wide energy window with U=7 eV (circles) and the narrow energy window with U=3.1 eV (triangles). Also shown is the wide energy window result for CaCuO<sub>2</sub> with  $\varepsilon_d - \varepsilon_p$  increased by 1 eV (squares, referred to in the legend as " $\varepsilon_p$  lowered").

CaCuO<sub>2</sub>, the band basis Z is roughly 0.83 and about 0.62 with increased  $\varepsilon_d - \varepsilon_p$  splitting (see Supplemental Material [46]).

We now investigate the low-energy physics by considering a narrow energy window in our Wannier analysis. From the wide energy window analysis, we see that only the transition metal  $d_{x^2-y^2}$  and low-lying Nd-5d bands are relevant near the Fermi level, so we retain only these orbitals in our Wannierization (see Supplemental Material for details [46]). This yields a one-band (cuprate) or three-band (nickelate) Hamiltonian (see Table II for some of the parameters). We see immediately that the bandwidth W of the cuprate is about 1.4 times the nickelate bandwidth. This difference is a consequence of the closer proximity of the O-p states to the Fermi level in the cuprate case. Increasing  $\varepsilon_d - \varepsilon_p$  by 1 eV in the cuprate case yields  $W \approx 3.6$  eV, smaller than that found with the original  $\varepsilon_d - \varepsilon_p$  but still larger than the nickelate bandwidth (Table II). Note that the

TABLE II. Bandwidth W and near-neighbor hopping parameters (in eV) for the NdNiO<sub>2</sub> and CaCuO<sub>2</sub> narrow energy window Wannier Hamiltonians. Here, t, t', and t'' are the first-, second-, and third-neighbor in-plane hopping parameters (further neighbor hoppings are smaller, thus not shown),  $t_z$  is the nearest-neighbor interplane hopping parameter, and  $t^{\text{Ni-Nd}}$  is the largest hybridization found between the Ni  $d_{x^2-y^2}$  and the two Nd-5d orbitals.

	W	t	t'	t''	$t_z$	$t_{3z^2-r^2}^{\text{Ni-Nd}}$	$t_{xy}^{ ext{Ni-Nd}}$
$NdNiO_2$	3.01	-0.357	0.091	-0.043	-0.032	0.023	0.012
$CaCuO_2$	4.14	-0.469	0.100	-0.090	-0.054		

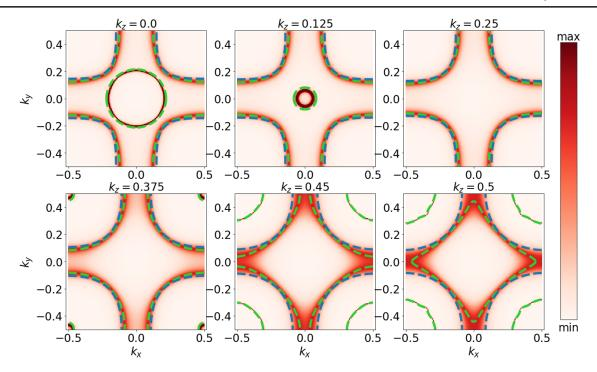


FIG. 3. Many-body Fermi surfaces for NdNiO<sub>2</sub> shown along with the DFT Fermi surface for NdNiO<sub>2</sub> (dashed green line) and CaCuO<sub>2</sub> (dashed blue line). The many-body Fermi surface is defined via a false-color plot of  $Tr[A(\omega = 0)]$ , obtained as described in the text from a narrow energy window calculation with U = 3.1 eV at T = 290 K. Note that for CaCuO<sub>2</sub> the DFT and DMFT Fermi surfaces are indistinguishable.

ratios t'/t and  $t^z/t$  are similar although the bandwidths of the two materials are rather different.

To these Wannier Hamiltonians we add an on-site interaction U that correlates the transition metal  $d_{x^2-y^2}$ -derived states. The subject of the "correct" U for the low-energy theory is an area of current research, particularly in situations (such as occur in the cuprate materials) where oxygen bands strongly overlap the transition metal bands (for a discussion in the context of pseudocubic perovskite nickelates, see Ref. [65]). Recent CRPA calculations give  $U \approx 3.1$  eV for the Ni material [16].

In Fig. 2, we show the frontier orbital self-energies for both materials obtained for this U value. The frequency dependence of the self-energy is quite different at high frequencies from that found in the wide energy window calculations, as expected from the further truncation of the Hilbert space in the frontier orbital case, but the behavior in the low-frequency regime can be compared. We obtain Z=0.25 for the Ni-derived band, slightly lower than what we found in the band basis ( $Z\sim0.3$ ) for the wide energy window calculation. The larger bandwidth of the cuprate material leads to less correlation and only Z=0.42. That is much smaller than the renormalization we obtained in the wide energy window calculations (Z=0.83) and still smaller than in the calculation with increased  $\varepsilon_d-\varepsilon_p$  difference (Z=0.62).

The resulting many-body Fermi surfaces (trace of the many-body spectral function evaluated at  $\omega = 0$ ) are shown in Fig. 3 as plots in the space of in-plane momenta

for different  $k_z$ . Because of the smaller self-energy, the many-body Fermi surface is quite sharply defined for the cuprate; it overlaps the noninteracting Fermi surface precisely so only the latter quantity is shown. NdNiO<sub>2</sub> displays clear differences in its fermiology from CaCuO<sub>2</sub>. The Nd  $d_{3z^2-r^2}$  orbital gives rise to a band that crosses the chemical potential, leading to an oblate Fermi surface centered on the  $\Gamma$  point (see panels for  $k_z = 0.0$  and 0.125), while the Nd  $d_{xy}$  orbital gives rise to an oblate Fermi surface pocket centered on A (see panels for  $k_z = 0.375$ , 0.45, and 0.5), as also found in previous DFT and DFT + U calculations [9,10,15] and in a recent DFT + DMFT study [24]. Interestingly, in DFT calculations for LaNiO<sub>2</sub> the pocket at  $\Gamma$  is noticeably smaller than in NdNiO<sub>2</sub> [9] and it is absent in DFT + DMFT calculations for the La material [27].

The Nd-derived bands centered at  $\Gamma$  and A cross the Fermi level and contain electrons, thereby doping the Ni-d-derived band. The amount of doping may be obtained from the areas of the Fermi surfaces; we find that the two Nd-derived bands each contain about 0.05 electrons (summed over spin) yielding a total doping of the Ni-derived band of about 0.1 holes. This doping is substantially smaller than the 0.5 total charge transfer to the Nd found in the wide energy window calculation, and only about half of the electron transfer from the Ni  $d_{x^2-y^2}$  orbitals, respectively. This doping is also larger than what was found for LaNiO<sub>2</sub> in DFT calculations [15]; the difference is a result of the different electronegativities of La and Nd.

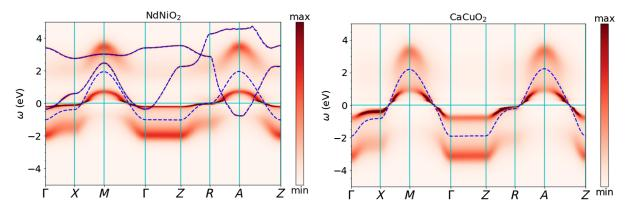


FIG. 4. Frequency dependence of the spectral function  $A(k,\omega)$  plotted along indicated lines in momentum space (false color), computed from narrow energy window paramagnetic phase DMFT with  $U=3.1~{\rm eV}$  at temperature  $T=290~{\rm K}$ , along with uncorrelated Wannier bands (dashed blue lines) for NdNiO<sub>2</sub> (left-hand panel) and CaCuO<sub>2</sub> (right-hand panel).

The wide energy window calculations show that while these Nd-derived bands have some admixture of Ni-d character, the band basis self-energies are quite small (Z > 0.9) in the vicinity of the Fermi level). Further, analysis of the Wannier Hamiltonian in the narrow energy window shows that the hybridization between these bands and the Ni- $d_{x^2-y^2}$ -derived band is small (see Table II), and thus the bands are effectively decoupled (as may also be seen from the lack of level repulsion where the bands cross). To further investigate the effect of hybridization with the Nd bands, we perform a one-band Wannier fit capturing only the Ni- $d_{x^2-y^2}$ -derived band (thus freezing out any dynamical charge transfer) and recompute the self-energy with the occupancy of the band set equal to the self-doped value. No significant differences are found (a comparison of the two calculations is shown in the Supplemental Material [46]). This key insight proves that the low-energy physics of the nickelate material can be understood as a (doped) single-band Hubbard model, similar to the physics of cuprates. The important difference is, however, the "self-doping" effect of the Nd-derived bands which mainly act as an electron reservoir.

Additionally, the self-doping of the Ni-derived orbital makes it acquire a non-negligible  $k_z$  dispersion, leading to a region of momentum space where the Ni- $d_{x^2-y^2}$ -derived Fermi surface passes through the van Hove point (see Fig. 3). The resulting enhanced density of states leads to more pronounced correlation effects in the Ni material; for example, it is clearly seen that the Fermi surface is substantially broadened when the van Hove point is near the Fermi level.

In Fig. 4, we compare the DFT bands (blue dashed lines) to the momentum-resolved correlated spectral function (false color) computed at U = 3.1 eV in the paramagnetic phase for both materials. The results for CaCuO<sub>2</sub> show the expected behavior: a quasiparticle band renormalized by about a factor of 2 with respect to the DFT bands, and a shakeoff feature, below the band for occupied states and

above for empty states. The results for NdNiO $_2$  show similar shakeoff features and renormalization structure (with a somewhat larger renormalization constant). An important difference is that even at  $k_z=0$  the van Hove singularity near the X point is much closer to the Fermi level in the Ni material than in the Cu one; this difference is in essence a doping effect, enhanced by the stronger correlations and the  $k_z$  dispersion. The renormalization is strong enough that the bottom of the Nd band at A lies substantially ( $\sim$ 1 eV) below the bottom of the quasiparticle band, and even the bottom of the shallower Nd band at  $\Gamma$  is at about the same energy as the bottom of the quasiparticle band. This suggests that it might be difficult to dope NdNiO $_2$  to the point where the Nd states are fully emptied out.

We now explore a wider range of interactions in the frontier orbital model, presenting in Fig. 5 the metal-insulator and paramagnetic-antiferromagnetic phase transitions calculated for the two materials for a range of interaction strengths. The obtained magnetic transition temperatures are high, consistent with the known DMFT overestimation of the magnetic transition temperature by a factor of 2–3 [66–69]. This overestimation is especially large in quasi-two-dimensional systems where spatial fluctuations can play an important role. Still, the calculated transition temperatures set a scale at which magnetic correlations become relevant.

The calculated cuprate phase diagram is consistent with the large body of existing literature on the one-band Hubbard model [66]: The transition temperature is high enough that the theoretically predicted paramagnetic metal-paramagnetic insulator transition is preempted by the antiferromagnetic phase. The calculated Néel temperature is maximized at  $U \approx 4 \text{ eV} \approx$  the bandwidth; this scale is a demarcation between Mott insulating physics and intermediate correlations; the wide energy window calculations suggest that the cuprate materials are on the moderately correlated side of this crossover.

The nickelate phase diagram differs in several aspects. The critical U required for the onset of magnetism is

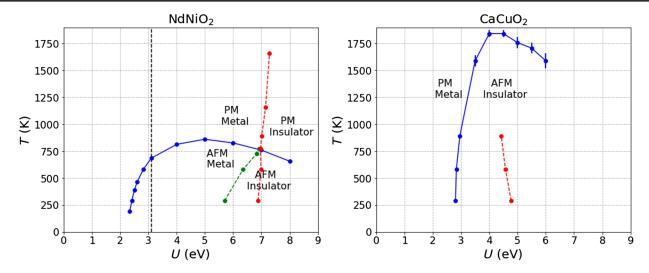


FIG. 5. Phase diagrams of NdNiO<sub>2</sub> (left-hand panel) and  $CaCuO_2$  (right-hand panel) in the plane of temperature T and on-site interaction U, calculated using single-site DMFT with band parameters obtained from a narrow energy window Wannier construction. The solid blue line shows the paramagnetic-antiferromagnetic (PM-AFM) transition. The red dashed lines show the paramagnetic metal to paramagnetic insulator transition, and in the left-hand panel the green dashed line shows the antiferromagnetic metal to antiferromagnetic insulator transition. In the antiferromagnetic regime (temperatures below the blue line) the red dashed line indicates the paramagnetic metal-insulator transition if the antiferromagnetic solution is suppressed. Note that the end points do not correspond to critical points, but show the parameter range in which we have performed calculations. The dashed black vertical line marks the approximate narrow window interaction parameter found in CRPA calculations [16].

smaller than in the cuprate case, corresponding to the smaller bandwidth of the Ni compound; however, the ratio of the critical U to the bandwidth is about the same in the two cases. In the large U regime of the phase diagram, where the model is insulating at all temperatures, the Néel temperature of the Ni material is lower than that of the cuprate by about a factor of 2, consistent with the 3:4 ratio of nearest-neighbor hoppings and the superexchange estimate  $J = t^2/U$ .

The most important difference between the two phase diagrams, however, is that the self-doping provided by the Nd-5d bands means that up to a moderately large U, the Nimaterial is an antiferromagnetic metal, as found in other DMFT calculations [25]. Only if U is increased beyond a large, temperature-dependent value of about 5 eV is an antiferromagnetic insulator phase found in this calculation. The physics of the transition is that the antiferromagnetic order parameter opens a gap in the Ni spectral function; when this gap becomes large enough so that the top of the lower antiferromagnetic band falls below the bottom of the Nd-5d bands, then all of the charge from the Nd-5d states is transferred to the Ni band, which becomes half filled such that an insulating state may result. The transition in the paramagnetic phase is similarly driven when the splitting between the upper and lower Hubbard band becomes large enough. This transition depends crucially on the energetics of Ni-Nd charge transfer, which, however, may not be correctly captured by the three-band frontier orbital model used here. It may also be preempted by a high-spin-lowspin transition in which holes are added to the Ni- $d_{3z^2-r^2}$ sector. Both of these effects will tend to push the transition to larger *U*. Understanding these issues is a theoretically interesting question requiring a fully charge self-consistent calculation and a theoretically justified double counting correction.

#### IV. CONCLUSION

We have presented a comparative study of two isostructural materials, NdNiO2 and CaCuO2. Both have a transition metal configuration near  $d^9$  and correlation physics dominated by the transition metal  $d_{x^2-y^2}$  orbital, and both should be regarded as charge transfer materials with a significant admixture of an oxygen hole  $d^{10}$  configuration and a negligible role of the  $d^8$  configuration. A salient difference between the two materials is that the energy splitting between the oxygen 2p and transition metal 3dbands is less in the cuprate than in the nickelate material, leading to relatively weaker correlations in the cuprate case. Previous work of Weber et al. [70] on cuprates suggests that the charge transfer gap is anticorrelated with the superconducting transition temperature, suggesting that the nickelate material will have a lower superconducting transition temperature than its cuprate analog [15]. However, this difference appears to be quantitative and not a fundamental difference between the physics of these two materials. This conclusion is different from that found in DFT + U calculations at  $U \gtrsim 6$  eV [10,15] and DFT + DMFT calculations at  $U \gtrsim 10$  eV [24].

Other differences between the materials are a modest decrease in the proportion of oxygen holes and, most importantly, that in the nickelate material bands of Nd-5d

origin cross the Fermi level, so that charge is transferred from the Ni-d/O-p complex to the Nd bands, leading to a "self-doped" situation. The Nd states also hybridize with the Ni/O states, leading to a non-negligible  $k_z$  dispersion and the presence of a van Hove singularity that crosses the chemical potential as  $k_z$  is varied. We find, however, that dynamical charge transfer to Nd is not important: one obtains the same self-energy in a one-band model with the same Fermi surface for the Ni-derived band. Among other things, this means that the interesting Kondo effects discussed in Ref. [34] are not relevant to the present calculation.

Perhaps the greatest theoretical uncertainties in the calculated results arise from the value of U and from the double counting correction. The double counting correction, which controls the placement in energy of the correlated states with respect to the uncorrelated ones, is of particular importance. In the cuprate case, the standard double counting leads to a higher overlap between the O and Cu states, and thus to weaker correlations, while adjusting the double counting leads to weaker Cu-O overlap, increasing the correlations in the frontier orbitals. In the Ni case, adjusting the double counting would also affect the charge transfer to the Nd states. The  $\it U$  value affects whether the  $d_{x^2-y^2}$  orbitals can be driven into a Mott state [24]. Despite these uncertainties, it is clear that the Ni material is more strongly correlated than the Cu material. Other uncertainties, including whether to include the other (almost completely filled) Ni-d orbitals, Nd-d orbitals, or O-p orbitals as correlated states, seem to us to have much less effect.

Our conclusions are at variance with others reported in the literature. Several authors argue for the importance of the high-spin  $d^8$  state [10,15,24], which combined with an orbital selective Mott transition leads to a picture of a Nd/Ni hybridized band Kondo hybridized to local moments on the Ni sites. Our belief is that this physics is unlikely to be relevant to the 112 nickelates. However, higher-U parameter regimes of the models we and others have derived for the Ni materials display very interesting physics, including the Kondo and multiorbital effects discussed in Refs. [30,33] and the high-spin-low-spin and orbitally selective Mott physics found in DFT + U [10,15] and DFT + DMFT [24], which warrant further investigation.

Most importantly, we find that the low-energy physics of the Ni material is described by a three-band model, with one correlated Ni- $d_{x^2-y^2}$ -derived band with a van Hove singularity that crosses the Fermi level as  $k_z$  is varied and two Nd-derived weakly correlated spectator bands. We argue that the main effect of these spectator bands is a self-doping of the Ni- $d_{x^2-y^2}$ -derived band. Thus, a fundamental insight of our work is that the low-energy physics of NdNiO<sub>2</sub> can be modeled by a doped single-band Hubbard model, which is (besides the doping) similar to the one for CaCuO<sub>2</sub>, albeit with a larger charge transfer gap and thus likely weaker superconductivity upon Sr doping [70].

The effect of the van Hove singularity and the spectator bands on the superconducting physics of the Ni-derived band remains to be determined. For example, one may ask, within the theory as defined here, why the (self-)doped Ni compound is not superconducting even in the nominally stoichiometric case [14]. Cluster dynamical mean-field calculations to answer this question are in progress. The evolution of quasiparticle properties and long-range order as a function of doping is also an important open question.

### ACKNOWLEDGMENTS

We thank A. Georges and F. Lechermann for very helpful discussions. J. K. thanks A. B. Georgescu and H. U. R. Strand for assistance with DFT and DMFT calculations. This work was supported by the Materials Sciences and Engineering Division, Basic Energy Sciences, Office of Science, U.S. DOE. A. S. B. thanks ASU for start-up funds. The Flatiron Institute is a division of the Simons Foundation.

- [1] P. W. Anderson, *The Resonating Valence Bond State in* La2CuO₄ and Superconductivity, Science **235**, 1196 (1987).
- [2] W. E. Pickett, *Electronic Structure of the High-Temperature Oxide Superconductors*, Rev. Mod. Phys. **61**, 433 (1989).
- [3] B. Keimer, S. A. Kivelson, M. R. Norman, S. Uchida, and J. Zaanen, From Quantum Matter to High-Temperature Superconductivity in Copper Oxides, Nature (London) 518, 179 (2015).
- [4] C. Proust and L. Taillefer, *The Remarkable Underlying Ground States of Cuprate Superconductors*, Annu. Rev. Condens. Matter Phys. **10**, 409 (2019).
- [5] J. G. Bednorz and K. A. Müller, Possible High T<sub>c</sub> Superconductivity in the Ba-La-Cu-O System, Z. Phys. B 64, 189 (1986).
- [6] V. J. Emery, Theory of High-T<sub>c</sub> Superconductivity in Oxides, Phys. Rev. Lett. 58, 2794 (1987).
- [7] P. B. Littlewood, C. M. Varma, and E. Abrahams, *Pairing Instabilities of the Extended Hubbard Model for Cu-O-Based Superconductors*, Phys. Rev. Lett. **63**, 2602 (1989).
- [8] V. I. Anisimov, D. Bukhvalov, and T. M. Rice, *Electronic Structure of Possible Nickelate Analogs to the Cuprates*, Phys. Rev. B **59**, 7901 (1999).
- [9] K.-W. Lee and W. E. Pickett, *Infinite-Layer* LaNiO<sub>2</sub>: Ni<sup>1+</sup> *Is Not* Cu<sup>2+</sup>, Phys. Rev. B **70**, 165109 (2004).
- [10] T. Liu, H. Wu, T. Jia, X. Zhang, Z. Zeng, H. Q. Lin, and X. G. Li, *Dimensionality-Induced Insulator-Metal Cross-over in Layered Nickelates*  $La_{n+1}Ni_nO_{2n+2}$  ( $n=2, 3, and \infty$ ), AIP Adv. **4**, 047132 (2014).
- [11] A. S. Botana and M. R. Norman, Layered Palladates and Their Relation to Nickelates and Cuprates, Phys. Rev. Mater. 2, 104803 (2018).
- [12] J. Chaloupka and G. Khaliullin, *Orbital Order and Possible Superconductivity in* LaNiO<sub>3</sub>/LaMO<sub>3</sub> *Superlattices*, Phys. Rev. Lett. **100**, 016404 (2008).
- [13] J. Zhang, A. S. Botana, J. W. Freeland, D. Phelan, H. Zheng, V. Pardo, M. R. Norman, and J. F. Mitchell, *Large Orbital*

- Polarization in a Metallic Square-Planar Nickelate, Nat. Phys. 13, 864 (2017).
- [14] D. Li, K. Lee, B. Y. Wang, M. Osada, S. Crossley, H. R. Lee, Y. Cui, Y. Hikita, and H. Y. Hwang, *Superconductivity in an Infinite-Layer Nickelate*, Nature (London) 572, 624 (2019).
- [15] A. S. Botana and M. R. Norman, *Similarities and Differences between* LaNiO<sub>2</sub> *and* CaCuO<sub>2</sub> *and Implications for Superconductivity*, Phys. Rev. X **10**, 011024 (2020).
- [16] Y. Nomura, M. Hirayama, T. Tadano, Y. Yoshimoto, K. Nakamura, and R. Arita, Formation of a Two-Dimensional Single-Component Correlated Electron System and Band Engineering in the Nickelate Superconductor NdNiO<sub>2</sub>, Phys. Rev. B 100, 205138 (2019).
- [17] M. Hepting et al., Electronic Structure of the Parent Compound of Superconducting Infinite-Layer Nickelates, Nat. Mater. 19, 381 (2020).
- [18] X. Wu, D. Di Sante, T. Schwemmer, W. Hanke, H. Y. Hwang, S. Raghu, and R. Thomale, *Robust*  $d_{\chi^2-y^2}$ -*Wave Superconductivity of Infinite-Layer Nickelates*, Phys. Rev. B **101**, 060504(R) (2020).
- [19] H. Sakakibara, H. Usui, K. Suzuki, T. Kotani, H. Aoki, and K. Kuroki, Model Construction and a Possibility of Cuprate-like Pairing in a New d9 Nickelate Superconductor (Nd, Sr)NiO<sub>2</sub>, arXiv:1909.00060.
- [20] J. Gao, Z. Wang, C. Fang, and H. Weng, *Electronic Structures and Topological Properties in Nickelates* Ln<sub>n+1</sub>Ni<sub>n</sub>O<sub>2n+2</sub>, arXiv:1909.04657.
- [21] H. Zhang, L. Jin, S. Wang, B. Xi, X. Shi, F. Ye, and J.-W. Mei, *Effective Hamiltonian for Nickelate Oxides* Nd<sub>1-x</sub>Sr<sub>x</sub>NiO<sub>2</sub>, Phys. Rev. Research **2**, 013214 (2020).
- [22] P. Jiang, L. Si, Z. Liao, and Z. Zhong, *Electronic Structure of Rare-Earth Infinite-Layer RNiO*<sub>2</sub> (*R* = La, Nd), Phys. Rev. B **100**, 201106(R) (2019).
- [23] M. Hirayama, T. Tadano, Y. Nomura, and R. Arita, Materials Design of Dynamically Stable d<sup>9</sup> Layered Nickelates, Phys. Rev. B 101, 075107 (2020).
- [24] F. Lechermann, *Late Transition Metal Oxides with Infinite-Layer Structure: Nickelates versus Cuprates*, Phys. Rev. B **101**, 081110(R) (2020).
- [25] Y. Gu, S. Zhu, X. Wang, J. Hu, and H. Chen, *Hybridization* and Correlation Effects in the Electronic Structure of Infinite-Layer Nickelates, arXiv:1911.00814.
- [26] S. Ryee, H. Yoon, T. J. Kim, M. Y. Jeong, and M. J. Han, Induced Magnetic Two-Dimensionality by Hole Doping in the Superconducting Infinite-Layer Nickelate Nd<sub>1-x</sub>Sr<sub>x</sub>NiO<sub>2</sub>, Phys. Rev. B 101, 064513 (2020).
- [27] L. Si, W. Xiao, J. Kaufmann, J. M. Tomczak, Y. Lu, Z. Zhong, and K. Held, *Topotactic Hydrogen in Nickelate Superconductors and Akin Infinite-Layer Oxides ABO2*, Phys. Rev. Lett. **124**, 166402 (2020).
- [28] M.-Y. Choi, K.-W. Lee, and W. E. Pickett, Role of 4f States in Infinite-Layer NdNiO<sub>2</sub>, Phys. Rev. B 101, 020503(R) (2020).
- [29] Z. Liu, Z. Ren, W. Zhu, Z. F. Wang, and J. Yang, *Electronic and Magnetic Structure of Infinite-Layer* NdNiO<sub>2</sub>: *Trace of Antiferromagnetic Metal*, arXiv:1912.01332.
- [30] P. Werner and S. Hoshino, Nickelate Superconductors: Multiorbital Nature and Spin Freezing, Phys. Rev. B 101, 041104(R) (2020).

- [31] M. Jiang, M. Berciu, and G. A. Sawatzky, The Critical Nature of the Ni Spin State in Doped NdNiO<sub>2</sub>, arXiv:1909.02557.
- [32] J. Hirsch and F. Marsiglio, Hole Superconductivity in Infinite-Layer Nickelates, Physica (Amsterdam) 566C, 1353534 (2019).
- [33] G. M. Zhang, Y. F. Yang, and F. C. Zhang, Self-Doped Mott Insulator for Parent Compounds of Nickelate Superconductors, Phys. Rev. B 101, 020501(R) (2020).
- [34] Y.-H. Zhang and A. Vishwanath, Kondo Resonance and d-Wave Superconductivity in the t-J Model with Spin One Holes: Possible Applications to the Nickelate Superconductor Nd<sub>1-x</sub>Sr<sub>x</sub>NiO<sub>2</sub>, arXiv:1909.12865 [Phys. Rev. Research (to be published)].
- [35] L.-H. Hu and C. Wu, Two-Band Model for Magnetism and Superconductivity in Nickelates, Phys. Rev. Research 1, 032046 (2019).
- [36] H. Eskes and G. A. Sawatzky, Tendency towards Local Spin Compensation of Holes in the High-T<sub>c</sub> Copper Compounds, Phys. Rev. Lett. 61, 1415 (1988).
- [37] A. Georges, G. Kotliar, W. Krauth, and M. J. Rozenberg, Dynamical Mean-Field Theory of Strongly Correlated Fermion Systems and the Limit of Infinite Dimensions, Rev. Mod. Phys. 68, 13 (1996).
- [38] A. Georges, Strongly Correlated Electron Materials: Dynamical Mean Field Theory and Electronic Structure, AIP Conf. Proc. 715, 3 (2004).
- [39] G. Kotliar, S. Y. Savrasov, K. Haule, V. S. Oudovenko, O. Parcollet, and C. A. Marianetti, *Electronic Structure Calculations with Dynamical Mean-Field Theory*, Rev. Mod. Phys. 78, 865 (2006).
- [40] K. Held, I. A. Nekrasov, G. Keller, V. Eyert, N. Blümer, A. K. McMahan, R. T. Scalettar, T. Pruschke, V. I. Anisimov, and D. Vollhardt, *Realistic Investigations of Correlated Electron Systems with* LDA + DMFT, Phys. Status Solidi B 243, 2599 (2006).
- [41] P. Giannozzi et al., QUANTUM ESPRESSO: A Modular and Open-Source Software Project for Quantum Simulations of Materials, J. Phys. Condens. Matter 21, 395502 (2009).
- [42] J. P. Perdew, K. Burke, and M. Ernzerhof, Generalized Gradient Approximation Made Simple, Phys. Rev. Lett. 77, 3865 (1996).
- [43] G. Pizzi et al., WANNIER90 as a Community Code: New Features and Applications, J. Phys. Condens. Matter 32, 165902 (2020).
- [44] N. Marzari and D. Vanderbilt, *Maximally Localized Generalized Wannier Functions for Composite Energy Bands*, Phys. Rev. B **56**, 12847 (1997).
- [45] I. Souza, N. Marzari, and D. Vanderbilt, Maximally Localized Wannier Functions for Entangled Energy Bands, Phys. Rev. B 65, 035109 (2001).
- [46] See Supplemental Material at http://link.aps.org/supplemental/10.1103/PhysRevX.10.021061, for additional details on calculations reported in the main text, which includes Refs. [47–49].
- [47] P. Blaha, K. Schwarz, G. K. H. Madsen, D. Kvasnicka, J. Luitz, R. Laskowski, F. Tran, and L. D. Marks, WIEN2k, An Augmented Plane Wave + Local OrbitalsProgram for Calculating Crystal Properties (Techn. Universitat, Wien, Austria, 2018).

- [48] J. Kuneš, R. Arita, P. Wissgott, A. Toschi, H. Ikeda, and K. Held, Wien2wannier: From Linearized Augmentedplane Waves to Maximally Localized Wannier Functions, Comput. Phys. Commun. 181, 1888 (2010).
- [49] TRIQS/maxent website, https://triqs.github.io/maxent.
- [50] R. Wang, E. A. Lazar, H. Park, A. J. Millis, and C. A. Marianetti, *Selectively Localized Wannier Functions*, Phys. Rev. B 90, 165125 (2014).
- [51] J. Kanamori, Electron Correlation and Ferromagnetism of Transition Metals, Prog. Theor. Phys. 30, 275 (1963).
- [52] E. A. Nowadnick, J. P. Ruf, H. Park, P. D. C. King, D. G. Schlom, K. M. Shen, and A. J. Millis, *Quantifying Electronic Correlation Strength in a Complex Oxide: A Combined DMFT and ARPES Study of LaNiO*<sub>3</sub>, Phys. Rev. B 92, 245109 (2015).
- [53] K. Held, Electronic Structure Calculations Using Dynamical Mean Field Theory, Adv. Phys. **56**, 829 (2007).
- [54] O. Parcollet, M. Ferrero, T. Ayral, H. Hafermann, I. Krivenko, L. Messio, and P. Seth, TRIQS: A Toolbox for Research on Interacting Quantum Systems, Comput. Phys. Commun. 196, 398 (2015).
- [55] M. Aichhorn, L. Pourovskii, P. Seth, V. Vildosola, M. Zingl, O. E. Peil, X. Deng, J. Mravlje, G. J. Kraberger, C. Martins, M. Ferrero, and O. Parcollet, TRIQS/DFTTools: A TRIQS Application for Ab Initio Calculations of Correlated Materials, Comput. Phys. Commun. 204, 200 (2016).
- [56] P. Seth, I. Krivenko, M. Ferrero, and O. Parcollet, TRIQS/ CTHYB: A Continuous-Time Quantum Monte Carlo Hybridisation Expansion Solver for Quantum Impurity Problems, Comput. Phys. Commun. 200, 274 (2016).
- [57] K. Haule, Quantum Monte Carlo Impurity Solver for Cluster Dynamical Mean-Field Theory and Electronic Structure Calculations with Adjustable Cluster Base, Phys. Rev. B 75, 155113 (2007).
- [58] H. Park, A. J. Millis, and C. A. Marianetti, Computing Total Energies in Complex Materials Using Charge Self-Consistent DFT + DMFT, Phys. Rev. B 90, 235103 (2014).
- [59] J. Chen, A. J. Millis, and C. A. Marianetti, Density Functional Plus Dynamical Mean-Field Theory of the Spin-Crossover Molecule Fe(phen)<sub>2</sub>(NCS)<sub>2</sub>, Phys. Rev. B 91, 241111(R) (2015).

- [60] H. Chen and A. J. Millis, Spin-Density Functional Theories and Their +U and +J Extensions: A Comparative Study of Transition Metals and Transition Metal Oxides, Phys. Rev. B 93, 045133 (2016).
- [61] A. I. Liechtenstein, V. I. Anisimov, and J. Zaanen, *Density-Functional Theory and Strong Interactions: Orbital Ordering in Mott-Hubbard Insulators*, Phys. Rev. B 52, R5467 (1995).
- [62] M. T. Czyżyk and G. A. Sawatzky, *Local-Density Functional and On-Site Correlations: The Electronic Structure of* La<sub>2</sub>CuO<sub>4</sub> and LaCuO<sub>3</sub>, Phys. Rev. B **49**, 14211 (1994).
- [63] H. T. Dang, A. J. Millis, and C. A. Marianetti, Covalency and the Metal-Insulator Transition in Titanate and Vanadate Perovskites, Phys. Rev. B 89, 161113(R) (2014).
- [64] K. Haule, Exact Double Counting in Combining the Dynamical Mean Field Theory and the Density Functional Theory, Phys. Rev. Lett. 115, 196403 (2015).
- [65] P. Seth, O. E. Peil, L. Pourovskii, M. Betzinger, C. Friedrich, O. Parcollet, S. Biermann, F. Aryasetiawan, and A. Georges, Renormalization of Effective Interactions in a Negative Charge Transfer Insulator, Phys. Rev. B 96, 205139 (2017).
- [66] A. I. Lichtenstein, M. I. Katsnelson, and G. Kotliar, *Finite-Temperature Magnetism of Transition Metals: An Ab Initio Dynamical Mean-Field Theory*, Phys. Rev. Lett. **87**, 067205 (2001).
- [67] J. Mravlje, M. Aichhorn, and A. Georges, Origin of the High Néel Temperature in SrTcO<sub>3</sub>, Phys. Rev. Lett. 108, 197202 (2012).
- [68] M. Karolak, M. Edelmann, and G. Sangiovanni, Nickel-Titanium Double Perovskite: A Three-Dimensional Spin-1 Heisenberg Antiferromagnet, Phys. Rev. B 91, 075108 (2015)
- [69] M. Zingl, E. Assmann, P. Seth, I. Krivenko, and M. Aichhorn, *Importance of Effective Dimensionality in Manganese Principles*, Phys. Rev. B 94, 045130 (2016).
- [70] C. Weber, C. Yee, K. Haule, and G. Kotliar, Scaling of the Transition Temperature of Hole-Doped Cuprate Superconductors with the Charge-Transfer Energy, Europhys. Lett. 100, 37001 (2012).