Kinetic description of electron-proton instability in high-intensity proton linacs and storage rings based on the Vlasov-Maxwell equations

Ronald C. Davidson, Hong Qin, and Peter H. Stoltz* Plasma Physics Laboratory, Princeton University, Princeton, New Jersey 08543

Tai-Sen F. Wang

Los Alamos National Laboratory, Los Alamos, New Mexico 87545 (Received 11 January 1999; published 7 May 1999)

The present analysis makes use of the Vlasov-Maxwell equations to develop a fully kinetic description of the electrostatic, electron-ion two-stream instability driven by the directed axial motion of a highintensity ion beam propagating in the z direction with average axial momentum $\gamma_b m_b \beta_b c$ through a stationary population of background electrons. The ion beam has characteristic radius r_b and is treated as continuous in the z direction, and the applied transverse focusing force on the beam ions is modeled by $\mathbf{F}_{\text{foc}}^b = -\gamma_b m_b \omega_{\beta b}^{0^2} \mathbf{x}_{\perp}$ in the smooth-focusing approximation. Here, $\omega_{\beta b}^0 = \text{const}$ is the effective betatron frequency associated with the applied focusing field, \mathbf{x}_{\perp} is the transverse displacement from the beam axis, $(\gamma_b - 1)m_bc^2$ is the ion kinetic energy, and $V_b = \beta_bc$ is the average axial velocity, where $\gamma_b = (1 - \beta_b^2)^{-1/2}$. Furthermore, the ion motion in the beam frame is assumed to be nonrelativistic, and the electron motion in the laboratory frame is assumed to be nonrelativistic. The ion charge and number density are denoted by $+Z_b e$ and n_b , and the electron charge and number density by -e and n_e . For $Z_b n_b > n_e$, the electrons are electrostatically confined in the transverse direction by the space-charge potential ϕ produced by the excess ion charge. The equilibrium and stability analysis retains the effects of finite radial geometry transverse to the beam propagation direction, including the presence of a perfectly conducting cylindrical wall located at radius $r = r_w$. In addition, the analysis assumes perturbations with long axial wavelength, $k_z^2 r_b^2 \ll 1$, and sufficiently high frequency that $|\omega/k_z| \gg v_{Tez}$ and $|\omega/k_z - V_b| \gg v_{Tbz}$, where v_{Tez} and v_{Tbz} are the characteristic axial thermal speeds of the background electrons and beam ions. In this regime, Landau damping (in axial velocity space v_z) by resonant ions and electrons is negligibly small. We introduce the ion plasma frequency squared defined by $\hat{\omega}_{pb}^2 = 4\pi \hat{n}_b Z_b^2 e^2 / \gamma_b m_b$, and the fractional charge neutralization defined by $f = \hat{n}_e/Z_b \hat{n}_b$, where \hat{n}_b and \hat{n}_e are the characteristic ion and electron densities. The equilibrium and stability analysis is carried out for *arbitrary* normalized beam intensity $\hat{\omega}_{bb}^2/\omega_{bb}^2$, and *arbitrary* fractional charge neutralization f, consistent with radial confinement of the beam particles. For the moderately high beam intensities envisioned in the proton linacs and storage rings for the Accelerator for Production of Tritium and the Spallation Neutron Source, the normalized beam intensity is typically $\hat{\omega}_{pb}^2/\omega_{\beta b}^2 \lesssim 0.1$. For heavy ion fusion applications, however, the transverse beam emittance is very small, and the space-charge-dominated beam intensity is much larger, with $\hat{\omega}_{pb}^2/\omega_{\beta b}^{0^2} \leq 2\gamma_b^2$. The stability analysis shows that the instability growth rate Im ω increases with increasing normalized beam intensity $\hat{\omega}_{pb}^2/\omega_{\beta b}^{0^2}$ and increasing fractional charge neutralization f. In addition, the instability is strongest (largest growth rate) for perturbations with azimuthal mode number $\ell = 1$, corresponding to a simple (dipole) transverse displacement of the beam ions and the background electrons. For the case of overlapping step-function density profiles for the beam ions and background electrons, corresponding to monoenergetic ions and electrons, a key result is that there is no threshold in beam intensity $\hat{\omega}_{pb}^2/\omega_{\beta b}^0$ or fractional charge neutralization f for the onset of instability. Finally, for the case of continuously varying density profiles with parabolic profile shape, a semiquantitative estimate is made of the effects of the corresponding spread in (depressed) betatron frequency on stability behavior, including an estimate of the instability threshold for the case of weak density nonuniformity. [S1098-4402(99)00035-X]

PACS numbers: 29.27.Bd, 41.75.-i, 41.85.-p

I. INTRODUCTION

Periodic focusing accelerators and transport systems [1-4] have a wide range of applications ranging from

basic scientific research to applications such as tritium production, spallation neutron sources, and heavy ion fusion [5-7]. At the high beam currents and charge densities of practical interest, it is increasingly important to develop an improved theoretical understanding of the influence of the intense self-fields produced by the beam space charge and current on detailed equilibrium, stability, and transport properties. For a *one-component*

^{*}Present address: Sandia National Laboratories, Albuquerque, New Mexico 87185.

high-intensity beam, considerable progress has been made in describing the self-consistent evolution of the beam distribution function $f_b(\mathbf{x}, \mathbf{p}, t)$ and the self-generated electric and magnetic fields $\mathbf{E}^{s}(\mathbf{x}, t)$ and $\mathbf{B}^{s}(\mathbf{x}, t)$ in kinetic analyses [8-24] based on the nonlinear Vlasov-Maxwell equations. For example, in a recent calculation [23,24], a three-dimensional, kinetic stability theorem based on the Vlasov-Maxwell equations has been developed for a high-intensity ion beam (or charge bunch) in the smoothfocusing approximation. It is found that a beam equilibrium $f_b^0(\mathbf{x}', \mathbf{p}')$ that is a monotonically decreasing function of total particle energy H'_b in the beam frame is nonlinearly stable to perturbations with arbitrary amplitude and polarization. The analysis [23,24] is valid for arbitrary beam intensity consistent with transverse confinement of the beam particles by the focusing field and includes the effects of a perfectly conducting cylindrical wall located at radius $r = r_w$.

In many practical accelerator applications, however, an (unwanted) second charge component is present. For example, a background population of electrons can result locally when an H^- beam is injected through a stripper foil into a proton storage ring or when energetic ions strike the chamber wall. When a second charge component is present, it has been recognized for many years, both in theoretical studies and in experimental observations [25-42], that the relative streaming motion of the high-intensity beam particles through the background charge species provides the free energy to drive the classical two-stream instability [43-45], appropriately modified to include the effects of dc space charge, relativistic kinematics, presence of a conducting wall, etc. For electrons interacting with a proton beam, as in the Proton Storage Ring (PSR), this instability is usually referred to as the electron-proton (e-p) instability [31–35], although a similar instability also exists for other ion species, including (for example) electron-ion interactions in electron storage rings [36–41]. Moreover, a related instability (known as the "ion-resonance" instability), driven by the relative average motion of ion and electron components, also exists in electron-rich non-neutral plasmas [26,29,30] and in collective acceleration schemes such as the electron ring accelerator [42].

Theoretical treatments of the *e-p* instability are traditionally based on models [46] that analyze the center-ofmass motion of the ion and electron charge components. Such models, while treating accurately several bulk features of the instability, are limited in scope and difficult to generalize to include the dependence of stability behavior on the detailed phase-space properties of the ion and electron distribution functions. Therefore, in the present analysis, we develop and apply a theoretical formalism based on the Vlasov-Maxwell equations [1,47] that describe the self-consistent interaction of the ion and electron distribution functions, $f_b(\mathbf{x}, \mathbf{p}, t)$ and $f_e(\mathbf{x}, \mathbf{p}, t)$, with the applied field and the self-generated electric and mag-

netic fields. Furthermore, in integrating the linearized Vlasov-Maxwell equations, we make use of the method of characteristics [44,47] to integrate along the particle trajectories in the equilibrium field configuration. Such an approach has proven to be a powerful technique for describing the stability properties of spatially nonuniform, non-neutral plasmas and intense beam systems [1,47], as well as spatially nonuniform, electrically neutral plasmas [44,48]. As noted below, the present analysis does include the (stabilizing) influence of a perfectly conducting cylindrical wall located at radius $r = r_w = \text{const.}$ However, as a consequence, the analysis does not include other important instabilities, such as the resistive-wall instability [49] or the beam breakup instability [50], that can result from finite wall resistivity or the presence of structures attached to the chamber wall.

To briefly summarize, the present analysis makes use of the Vlasov-Maxwell equations to develop a fully kinetic description of the electrostatic, electron-ion two-stream instability driven by the directed axial motion of a highintensity ion beam propagating in the z direction with average axial momentum $\gamma_b m_b \beta_b c$ through a stationary population of background electrons. The ion beam has characteristic radius r_b and is treated as continuous in the z direction, and the applied transverse focusing force on the beam ions is modeled by $\mathbf{F}_{\text{foc}}^{b} = -\gamma_{b}m_{b}\omega_{\beta b}^{0^{2}}\mathbf{x}_{\perp}$ in the smooth-focusing approximation. Here, $\omega_{\beta b}^{0} = \text{const}$ is the effective betatron frequency associated with the applied focusing field, \mathbf{x}_{\perp} is the transverse displacement from the beam axis, $(\gamma_b - 1)m_bc^2$ is the ion kinetic energy, and $V_b = \beta_b c$ is the average axial velocity, where $\gamma_b = (1 - \beta_b^2)^{-1/2}$. Furthermore, the ion motion in the beam frame is assumed to be nonrelativistic, and the electron motion in the laboratory frame is assumed to be nonrelativistic. The analysis generally allows for an applied transverse focusing force on the electrons modeled by $\mathbf{F}_{\text{foc}}^{e} = -m_{e}\omega_{\beta e}^{0^{2}}\mathbf{x}_{\perp}$, where $\omega_{\beta e}^{0} = \text{const.}$ We denote the ion charge and number density by $+Z_b e$ and n_b , and the electron charge and number density by -e and n_e . For $Z_b n_b > n_e$, the electrons can be electrostatically confined in the transverse direction by the space-charge potential ϕ produced by the excess ion charge, even when $\omega_{\beta e}^{0} = 0$. The present equilibrium and stability analysis retains the effects of finite radial geometry transverse to the beam propagation direction, including the presence of a perfectly conducting cylindrical wall located at radius $r = r_w$. In the stability analysis, the z and t dependences of perturbed quantities are assumed to be of the form $\exp(ik_z z - i\omega t)$, where k_z is the axial wave number and ω is the complex oscillation frequency, with $Im\omega > 0$ corresponding to instability (temporal growth). The present analysis assumes perturbations with long axial wavelength, $k_z^2 r_b^2 \ll 1$, and sufficiently high frequency that $|\omega/k_z| \gg v_{Tez}$ and $|\omega/k_z - V_b| \gg v_{Tbz}$, where v_{Tez} and v_{Tbz} are the characteristic axial thermal speeds of the background electrons and beam ions. In

this regime, Landau damping (in axial velocity space v_z) by resonant ions and electrons is negligibly small.

For step-function density profiles, we introduce the ion plasma frequency-squared defined by $\hat{\omega}_{pb}^2 = 4\pi \hat{n}_b Z_b^2 e^2 / \gamma_b m_b$, and the fractional charge neutralization defined by $f = \hat{n}_e/Z_b \hat{n}_b$, where \hat{n}_b and \hat{n}_e are the ion and electron densities. The present analysis based on the Vlasov-Maxwell equations is carried out for *arbitrarily* normalized beam intensity $\hat{\omega}_{pb}^2/\omega_{\beta b}^{0^2}$, and arbitrary fractional charge neutralization f, consistent with radial confinement of the beam particles. For the moderately high beam intensities envisioned in the proton linacs and storage rings for the spallation neutron sources and tritium production, the normalized beam intensity is typically $\hat{\omega}_{pb}^2/\omega_{\beta b}^{0^2} \lesssim 0.1$ [51]. For heavy ion fusion applications [6,7], however, the transverse beam emittance is very small, and the space-charge-dominated beam intensity is much larger, with $\hat{\omega}_{pb}^2 / \omega_{\beta b}^{0^2} \leq 2\gamma_b^2$. The present stability analysis shows that the instability growth rate $Im\omega$ increases with increasing normalized beam intensity $\hat{\omega}_{pb}^2/\omega_{\beta b}^{0^2}$, and increasing fractional charge neutralization f. In addition, the instability is strongest (largest growth rate) for perturbations with azimuthal mode number $\ell = 1$, corresponding to a simple (dipole) transverse displacement of the beam ions and the background electrons.

The organization of this paper is the following. In Sec. II, we summarize the basic assumptions (Sec. II A) and describe the theoretical model based on the Vlasov-Maxwell equations (Sec. II B). Examples of self-consistent equilibrium solutions $(\partial/\partial t = 0)$ to the Vlasov-Maxwell equations are then presented for the case of an intense, continuous ion beam propagating through a stationary background population of electrons (Sec. IIC). In Sec. III, we formally integrate the linearized Vlasov-Maxwell equations using the method of characteristics (Sec. III A) and discuss properties of the ion and electron orbits in the applied field plus equilibrium self-field configuration. The orbit equations are analyzed both for the case of step-function ion and electron density profiles (Sec. III B), corresponding to monoenergetic beam ions and monoenergetic electrons, and for the case where the equilibrium density profiles have a continuous variation with radius r, corresponding to a spread in (depressed) betatron frequencies (Sec. III C). In Sec. IV, the necessary orbit integrals are evaluated in closed analytical form for the case of step-function ion and electron density profiles, leading to a kinetic dispersion relation which is valid for arbitrary normalized beam intensity $\hat{\omega}_{pb}^2 / \omega_{\beta b}^{0^2}$, fractional charge neutralization f, and azimuthal mode number ℓ (Sec. IV A). The resulting dispersion relation is analyzed in detail for the case of mode number $\ell = 1$, corresponding to a simple transverse displacement of the beam ions and electrons (Sec. IVB), and a brief discussion of stability behavior for quadrupole perturbations with mode number $\ell = 2$ is presented (Sec. IV C). For monoenergetic ions and electrons and the corresponding step-function density profiles considered in Sec. IV, a key result is that there is no threshold in beam intensity $\hat{\omega}_{pb}^2/\omega_{\beta b}^{0^2}$ or fractional charge neutralization f for the onset of instability. Finally, for the case of continuously varying density profiles with parabolic profile shape, we make a semiquantitative estimate in Sec. V of the effects of the corresponding spread in (depressed) betatron frequency on stability behavior, including an estimate of the instability threshold for the case of weak density nonuniformity.

II. THEORETICAL MODEL AND ASSUMPTIONS

In this section, we summarize the basic assumptions (Sec. II A) made in the present analysis and describe the theoretical model based on the Vlasov-Maxwell equations (Sec. II B). Finally, examples of self-consistent equilibrium solutions ($\partial/\partial t = 0$) of the Vlasov-Maxwell equations are presented (Sec. II C) for the case of an intense ion beam propagating through a background population of electrons.

A. Basic assumptions

We consider a thin, high-intensity ion beam with distribution function $f_b(\mathbf{x}, \mathbf{p}, t)$, characteristic radius r_b , and axial momentum $\gamma_b m_b \beta_b c$ propagating in the *z* direction through a background population of electrons with distribution function $f_e(\mathbf{x}, \mathbf{p}, t)$. While the ions have high directed axial velocity $V_b = \beta_b c$ in the *z* direction, the background electrons are assumed to be nonrelativistic and stationary with $\int d^3 p p_z f_e \approx 0$ in the laboratory frame. In the context of the smooth-beam approximation, the ion beam is assumed to be continuous in the *z* direction, and the *applied* transverse focusing force on a beam ion is modeled by

$$\mathbf{F}_{\rm foc}^b = -\gamma_b m_b \omega_{\beta b}^{0^2} \mathbf{x}_\perp \,, \tag{1}$$

where $\mathbf{x}_{\perp} = x \hat{\mathbf{e}}_x + y \hat{\mathbf{e}}_y$ is the transverse displacement from the beam axis, $(\gamma_b - 1)m_bc^2$ is the characteristic ion kinetic energy, m_b is the ion rest mass, c is the speed of light *in vacuo*, and $\omega_{\beta b}^0 = \text{const}$ is the effective betatron frequency for transverse ion motion in the applied focusing field. The focusing force in Eq. (1) would correspond to the transverse electric force produced by a uniformly distributed, fixed charge background with density $\rho_{\rm foc} = -\gamma_b m_b \omega_{\beta b}^{0^2} / 2\pi Z_b e = {\rm const},$ charge where $+Z_b e$ is the charge of a beam ion. Such a model is often used to describe the *average* focusing properties of an alternating-gradient lattice of magnetic or electric quadrupoles. For the background electrons, to the extent that the beam ion density exceeds the background electron density, the space-charge force on an electron, $\mathbf{F}_{e}^{s} = e \nabla \phi$, provides transverse confinement of the background electrons by the electrostatic potential $\phi(\mathbf{x}, t)$.

However, for completeness, the present analysis also incorporates the effects of an *applied* transverse focusing force on the electrons modeled by $\mathbf{F}_{\text{foc}}^e = -m_e \omega_{\beta e}^{0^2} \mathbf{x}_{\perp}$, where m_e is the electron rest mass and $\omega_{\beta e}^0 = \text{const is}$ the effective betatron frequency for transverse electron motion in the applied focusing field.

It is further assumed that the ion motion in the beam frame is nonrelativistic and that the transverse momentum components of a beam ion, p_x and p_y , and the characteristic spread in axial momentum, $\delta p_z = p_z - \gamma_b m \beta_b c$, are small compared with the directed axial momentum; i.e.,

$$|p_x|, |p_y|, |\delta p_z| \ll \gamma_b m_b \beta_b c.$$
⁽²⁾

While the space-charge intensity in the present analysis is allowed to be arbitrarily large, subject only to transverse confinement of the beam ions by the focusing force in Eq. (1), it *is* assumed that

$$\nu_B \equiv \frac{Z_b^2 e^2 N_b}{m_b c^2} \ll \gamma_b \,, \tag{3}$$

where ν_B is Budker's parameter, $N_b \equiv \int dx \, dy \, n_b$ is the number of beam ions per unit axial length, and $n_b(\mathbf{x}, t) = \int d^3 p \, f_b(\mathbf{x}, \mathbf{p}, t)$ is the number density of the beam ions. Equation (3) assures that the space-charge potential is sufficiently weak that $|Z_b e \phi / \gamma_b m_b c^2| \ll 1$; however, the electrostatic potential energy of a beam ion, $Z_b e \phi$, *is* allowed to be comparable to or larger than the transverse kinetic energy $(p_x^2 + p_y^2)/(2\gamma_b m_b)$ of a beam ion.

In addition, the present analysis is carried out in the electrostatic approximation, where the self-generated electric field produced by space-charge effects is

$$\mathbf{E}^{s}(\mathbf{x},t) = -\nabla \phi(\mathbf{x},t), \qquad (4)$$

and the electrostatic potential $\phi(x, y, z, t)$ is determined self-consistently from Poisson's equation

$$\nabla^2 \phi = -4\pi e (Z_b n_b - n_e). \tag{5}$$

Here, $n_e(\mathbf{x}, t) = \int d^3 p f_e(\mathbf{x}, \mathbf{p}, t)$ is the electron number density. Furthermore, to determine the self-generated magnetic field

$$\mathbf{B}^{s}(\mathbf{x},t) = \nabla A_{z}(\mathbf{x},t) \times \hat{\mathbf{e}}_{z}$$
(6)

produced by the axial ion current, it is assumed that the axial velocity profile $V_{zb}(\mathbf{x}, t) \approx \beta_b c$ is approximately *uniform* over the beam cross section. In this case, in the magnetostatic approximation, the *z* component of vector potential $A_z(x, y, z, t)$ is determined self-consistently from

$$\nabla^2 A_z = -4\pi Z_b e \beta_b n_b \,, \tag{7}$$

where use has been made of the assumption that the electrons carry zero axial current in the laboratory frame, i.e., $n_e V_{ze} = \int d^3 p (p_z/m_e) f_e \simeq 0$.

Finally, under *equilibrium* conditions $(\partial/\partial t = 0)$, the present analysis assumes that ion and electron properties are spatially uniform in the z direction with $\partial/\partial z = 0$. However, in the stability analysis (Secs. III and IV), we assume *small-amplitude* perturbations with z and t variations proportional to $\exp(ik_z z - i\omega t)$, where $k_z = 2\pi n/L$ is the axial wave number and ω is the (complex) oscillation frequency, with $\operatorname{Im}\omega > 0$ corresponding to instability. Here, n is an integer, L is the fundamental axial periodicity length of perturbed quantities in straight (e.g., linac) geometry, and $L = 2\pi R$ for the case of a storage ring with (large) radius $R \gg r_b$. As noted earlier, the electron motion is assumed to be nonrelativistic and the axial momentum spread of the ions is assumed to be small [see Eq. (2)]. For our purposes here, the present stability analysis assumes electrostatic perturbations with sufficiently long axial wavelength $\lambda_z = 2\pi/k_z$ and sufficiently high frequency ω that

$$k_z^2 r_b^2 \ll 1$$
, $\left| \frac{\omega}{k_z} - \beta_b c \right| \gg v_{Tbz}$,
 $\left| \frac{\omega}{k_z} \right| \gg v_{Tez}$. (8)

Here, $v_{Tbz} = (2T_{bz}/\gamma_b m_b)^{1/2}$ and $v_{Tez} = (2T_{ez}/m_e)^{1/2}$ are the characteristic axial thermal speeds of the beam ions and the background electrons, respectively. The inequalities in Eq. (8) lead to several simplifications in the Vlasov-Maxwell equations (Sec. II B). For example, because $k_z^2 r_b^2 \ll 1$, the three-dimensional Laplacian $\nabla^2 =$ $\partial^2/\partial x^2 + \partial^2/\partial y^2 + \partial^2/\partial z^2$ occurring in Eqs. (5) and (7) for $\phi(\mathbf{x}, t)$ and $A_z(\mathbf{x}, t)$ can be approximated by the perpendicular Laplacian $\nabla^2_{\perp} = \frac{\partial^2}{\partial x^2} + \frac{\partial^2}{\partial y^2}$. Furthermore, because of the inequalities in Eq. (8), the perturbed axial forces on the electrons and ions [e.g., $\delta \mathbf{F}_e =$ $e(\partial/\partial z)\delta\phi\hat{\mathbf{e}}_z$ and $\delta\mathbf{F}_b = -Z_b e(\partial/\partial z)\delta\phi\hat{\mathbf{e}}_z$] are treated as negligibly small. The subsequent analysis therefore neglects the effects of Landau damping (by resonant particles) due to the axial momentum spread [44] of the beam ions and background electrons.

B. Model based on nonlinear Vlasov-Maxwell equations

We now make use of the assumptions delineated in Sec. II A to simplify the theoretical model of ion beam interaction with the background electrons based on the Vlasov-Maxwell equations [1,47]. First, for narrow axial momentum spread, we introduce the reduced distribution functions $F_b(\mathbf{x}, \mathbf{p}_{\perp}, t) = F_b(x, y, z, p_x, p_y, t)$ and $F_e(\mathbf{x}, \mathbf{p}_{\perp}, t) = F_e(x, y, z, p_x, p_y, t)$ defined by

$$F_{b}(\mathbf{x}, \mathbf{p}_{\perp}, t) = \int dp_{z} f_{b}(\mathbf{x}, \mathbf{p}, t),$$

$$F_{e}(\mathbf{x}, \mathbf{p}_{\perp}, t) = \int dp_{z} f_{e}(\mathbf{x}, \mathbf{p}, t),$$
(9)

where integrations are over axial momentum p_z . Because $\int dp_z p_z f_e \approx 0$ for the electrons, and axial forces are treated as negligibly small, the nonlinear Vlasov equation

PRST-AB 2

for the reduced electron distribution function $F_e(\mathbf{x}, \mathbf{p}_{\perp}, t)$ is given (nonrelativistically) by

$$\left[\frac{\partial}{\partial t} + \frac{\mathbf{p}_{\perp}}{m_e} \cdot \frac{\partial}{\partial \mathbf{x}_{\perp}} - (m_e \omega_{\beta e}^{0^2} \mathbf{x}_{\perp} - e \nabla_{\perp} \phi) \cdot \frac{\partial}{\partial \mathbf{p}_{\perp}}\right] F_e(\mathbf{x}, \mathbf{p}_{\perp}, t) = 0.$$
(10)

Here, -e is the electron charge, $\nabla_{\perp} \equiv \hat{\mathbf{e}}_x \partial/\partial x + \hat{\mathbf{e}}_y \partial/\partial y$ is the perpendicular gradient, and use has been made of the assumptions enumerated in Sec. II A.

The ions, however, have large directed axial velocity $V_b \simeq \beta_b c$. We therefore approximate $\mathbf{v} \cdot \partial/\partial \mathbf{x} \simeq$ $(\mathbf{p}_{\perp}/\gamma_{b}m_{b}) \cdot \partial/\partial \mathbf{x}_{\perp} + V_{b}\partial/\partial z$, in the Vlasov equation for the reduced ion distribution function $F_{b}(\mathbf{x},\mathbf{p}_{\perp},t)$, and the perpendicular self-field force on an ion is approximated by $\mathbf{F}_{b\perp} = Z_b e[-\nabla_{\perp} \phi + \beta_b \hat{\mathbf{e}}_z \times (\nabla_{\perp} A_z \times \hat{\mathbf{e}}_z)]$, where ϕ and A_z are determined self-consistently from Eqs. (5) and (7). Consistent with the assumptions in Sec. II A, the Vlasov equation for the reduced ion distribution function $F_b(\mathbf{x}, \mathbf{p}_{\perp}, t)$ therefore becomes

$$\left[\frac{\partial}{\partial t} + V_b \frac{\partial}{\partial z} + \frac{\mathbf{p}_{\perp}}{\gamma_b m_b} \cdot \frac{\partial}{\partial \mathbf{x}_{\perp}} - (\gamma_b m_b \omega_{\beta b}^{02} \mathbf{x}_{\perp} + Z_b e \nabla_{\perp} \psi) \cdot \frac{\partial}{\partial \mathbf{p}_{\perp}}\right] F_b(\mathbf{x}, \mathbf{p}_{\perp}, t) = 0.$$
(11)

Here, $+Z_{h}e$ is the ion charge and $\psi(\mathbf{x}, t)$ is the *combined* wall readily gives the boundary conditions potential defined by

$$\psi(\mathbf{x},t) \equiv \phi(\mathbf{x},t) - \beta_b A_z(\mathbf{x},t), \qquad (12)$$

where the electrostatic potential $\phi(\mathbf{x}, t)$ and the combined potential $\psi(\mathbf{x}, t)$ solve

$$\left(\frac{\partial^2}{\partial x^2} + \frac{\partial^2}{\partial y^2}\right)\phi$$
$$= -4\pi e \left(Z_b \int d^2 p F_b - \int d^2 p F_e\right), \quad (13)$$

and

$$\left(\frac{\partial^2}{\partial x^2} + \frac{\partial^2}{\partial y^2}\right)\psi = -4\pi e \left(\frac{Z_b}{\gamma_b^2} \int d^2 p F_b - \int d^2 p F_e\right). \quad (14)$$

In obtaining Eqs. (13) and (14), use has been made of Eqs. (6), (7), and (12); $\int d^2 p \cdots$ denotes $\int dp_x dp_y \cdots$; $\overline{n_b(\mathbf{x},t)} = \int d^2 p F_b(\mathbf{x},\mathbf{p}_\perp,t)$ and $n_e(\mathbf{x},t) =$ $\int d^2 p F_e(\mathbf{x}, \mathbf{p}_{\perp}, z)$ are the ion and electron number densities, respectively; and we have approximated $\nabla^2 \simeq \nabla_{\perp}^2 = \partial^2/\partial x^2 + \partial^2/\partial y^2$ by virtue of the thinbeam approximation and the inequality $k_z^2 r_b^2 \ll 1$ assumed in Eq. (8).

Equations (10), (11), (13), and (14) constitute a complete nonlinear description of the collective interaction of the beam ions with the background electrons based on the nonlinear Vlasov-Maxwell equations, consistent with assumptions enumerated in Sec. II A. In the subsequent analysis, we further assume that the ion beam propagates axially through a perfectly conducting cylindrical pipe with radius $r = r_w$, where $r = (x^2 + y^2)^{1/2}$ is the radial distance from the beam axis. Enforcing $[E_{\theta}^{s}]_{r=r_{w}} = [E_{z}^{s}]_{r=r_{w}} = [B_{r}^{s}]_{r=r_{w}} = 0$ at the conducting

$$\phi(r = r_w, \theta, z, t) = 0, \qquad \psi(r = r_w, \theta, z, t) = 0.$$
(15)

Here, we have introduced cylindrical polar coordinates $x = r \cos \theta$ and $y = r \sin \theta$, and the constant values of the potentials ϕ and ψ at $r = r_w$ have been taken equal to zero without loss of generality.

C. Equilibrium profiles

Under quasisteady equilibrium conditions with $\partial/\partial t =$ 0, we assume axisymmetric beam propagation $(\partial/\partial \theta = 0)$ and negligible variation with axial coordinate $(\partial/\partial z = 0)$. Substituting

$$\frac{\partial}{\partial t} = \frac{\partial}{\partial \theta} = \frac{\partial}{\partial z} = 0 \tag{16}$$

in Eqs. (10), (11), (13), and (14), we readily conclude that equilibrium distribution functions $(\partial/\partial t = 0)$ for the beam ions and background electrons (denoted by F_b^0 and F_e^0) of the general form [47]

$$F_b^0 = F_b^0(H_{\perp b}), \qquad F_e^0 = F_e^0(H_{\perp e}), \qquad (17)$$

exactly solve the nonlinear Vlasov-Maxwell equations, where $H_{\perp b}$ and $H_{\perp e}$ are the single-particle Hamiltonians defined by

$$H_{\perp b} = \frac{1}{2\gamma_b m_b} \mathbf{p}_{\perp}^2 + \frac{1}{2} \gamma_b m_b \omega_{\beta b}^{0^2} r^2 + Z_b e[\psi^0(r) - \hat{\psi}^0], \quad (18)$$
$$H_{\perp} = \frac{1}{2} \mathbf{p}_{\perp}^2 + \frac{1}{2} \mathbf{m}_{\perp} \omega_{\perp}^{0^2} \mathbf{r}_{\perp}^2 - c[\phi^0(r) - \hat{\psi}^0], \quad (18)$$

$$H_{\perp e} = \frac{1}{2m_e} \mathbf{p}_{\perp}^2 + \frac{1}{2} m_e \omega_{\beta e}^{0^2} r^2 - e[\phi^0(r) - \hat{\phi}^0].$$

Here, for $\partial/\partial\theta = 0 = \partial/\partial z$, $H_{\perp b}$ and $H_{\perp e}$ are exact single-particle constants of the motion, and the constants $\hat{\psi}^0 \equiv \psi^0(r=0)$ and $\hat{\phi}^0 \equiv \phi^0(r=0)$ are the on-axis (r = 0) values of $\psi^0(r)$ and $\phi^0(r)$.

1 0

There is clearly very wide latitude in specifying the functional forms of the equilibrium distribution functions $F_b^0(H_{\perp b})$ and $F_e^0(H_{\perp e})$. Once $F_b^0(H_{\perp b})$ and $F_e^0(H_{\perp e})$ are specified, however, the equilibrium self-field potentials $\psi^0(r)$ and $\phi^0(r)$ can be calculated self-consistently from Eqs. (13) and (14) with $\partial/\partial\theta = 0 = \partial/\partial z$, i.e.,

$$\frac{1}{r} \frac{\partial}{\partial r} r \frac{\partial}{\partial r} \phi^{0}(r) = -4\pi e [Z_{b} n_{b}^{0}(r) - n_{e}^{0}(r)],$$

$$\frac{1}{r} \frac{\partial}{\partial r} r \frac{\partial}{\partial r} \psi^{0}(r) = -4\pi e \left[\frac{Z_{b}}{\gamma_{b}^{2}} n_{b}^{0}(r) - n_{e}^{0}(r) \right].$$
(19)

Here, the equilibrium ion and electron density profiles, $n_b^0(r)$ and $n_e^0(r)$, are defined by

$$n_b^0(r) = \int d^2 p \, F_b^0(H_{\perp b}),$$

$$n_e^0(r) = \int d^2 p \, F_e^0(H_{\perp e}).$$
(20)

A simple class of equilibrium distribution functions $F_b^0(H_{\perp b})$ and $F_e^0(H_{\perp e})$ [8,9], which correspond to overlapping *step-function* density profiles for the beam ions and background electrons, is given by [30,47]

$$F_{b}^{0}(H_{\perp b}) = \frac{\hat{n}_{b}}{2\pi\gamma_{b}m_{b}}\,\delta(H_{\perp b} - \hat{T}_{\perp b})\,,$$

$$F_{e}^{0}(H_{\perp e}) = \frac{\hat{n}_{e}}{2\pi m_{e}}\,\delta(H_{\perp e} - \hat{T}_{\perp e})\,.$$
(21)

Here, \hat{n}_b and $\hat{n}_e \equiv fZ_b\hat{n}_b$ are positive constants corresponding to the ion and electron densities, f = const is the fractional charge neutralization, and $\hat{T}_{\perp b}$ and $\hat{T}_{\perp e}$ are constants corresponding to the on-axis (r = 0) values of the transverse ion and electron temperatures, respectively. Without presenting details, some algebraic manipulation that makes use of Eqs. (19)–(21) gives the step-function density profiles [30,47]

$$n_b^0(r) = \begin{cases} \hat{n}_b = \text{const}, & 0 \le r < r_b, \\ 0, & r_b < r \le r_w, \end{cases}$$
(22)

and

$$n_{e}^{0}(r) = \begin{cases} \hat{n}_{e} \equiv f Z_{b} \hat{n}_{b} = \text{const}, & 0 \le r < r_{b}, \\ 0, & r_{b} < r \le r_{w}. \end{cases}$$
(23)

For overlapping density profiles with $r_e = r_b$ (Fig. 1), the equilibrium potential profiles calculated from Eqs. (19), (22), and (23) are given by

$$e[\phi^{0}(r) - \hat{\phi}^{0}] = \begin{cases} -(1-f)N_{b}Z_{b}e^{2}\frac{r^{2}}{r_{b}^{2}}, & 0 \leq r < r_{b}, \\ -(1-f)N_{b}Z_{b}e^{2}\left(1+2\ell n\frac{r}{r_{b}}\right), & r_{b} < r \leq r_{w}, \end{cases}$$

$$Z_{b}e[\psi^{0}(r) - \hat{\psi}^{0}] = \begin{cases} -\left(\frac{1}{\gamma_{b}^{2}} - f\right)N_{b}Z_{b}^{2}e^{2}\frac{r^{2}}{r_{b}^{2}}, & 0 \leq r < r_{b}, \\ -\left(\frac{1}{\gamma_{b}^{2}} - f\right)N_{b}Z_{b}^{2}e^{2}\left(1+2\ell n\frac{r}{r_{b}}\right), & r_{b} < r \leq r_{w}. \end{cases}$$

$$(24)$$

Here, $f \equiv \hat{n}_e/Z_b \hat{n}_b = \text{const}, N_b \equiv \hat{n}_b \pi r_b^2$ is the number of beam ions per unit axial length, and the beam radius r_b

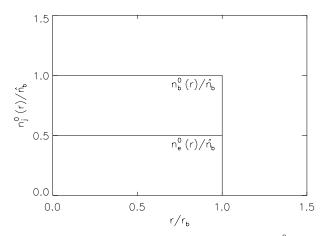


FIG. 1. Equilibrium step-function density profiles $n_b^0(r)$ and $n_e^0(r)$ [Eqs. (22) and (23)] for the choice of ion and electron distribution functions in Eq. (21). For the purpose of illustration, we have taken $Z_b = 1$ and f = 0.5 in the figure.

is related to $\hat{T}_{\perp b}$ and $\hat{T}_{\perp e}$ and other system parameters by the equilibrium constraint conditions

$$\begin{bmatrix} \omega_{\beta b}^{0^{2}} - \frac{1}{2} \left(\frac{1}{\gamma_{b}^{2}} - f \right) \hat{\omega}_{pb}^{2} \end{bmatrix} r_{b}^{2} = \frac{2\hat{T}_{\perp b}}{\gamma_{b}m_{b}},$$

$$\begin{bmatrix} \omega_{\beta e}^{0^{2}} + \frac{1}{2} \frac{\gamma_{b}m_{b}}{Z_{b}m_{e}} (1 - f) \hat{\omega}_{pb}^{2} \end{bmatrix} r_{b}^{2} = \frac{2\hat{T}_{\perp e}}{m_{e}}.$$
(26)

In Eq. (26), we have introduced the ion plasma frequencysquared defined by

$$\hat{\omega}_{pb}^2 \equiv \frac{4\pi \hat{n}_b Z_b^2 e^2}{\gamma_b m_b} = \frac{4N_b Z_b^2 e^2}{\gamma_b m_b r_b^2}, \qquad (27)$$

where $N_b = \hat{n}_b \pi r_b^2$. Note from Eqs. (24) and (25) that the constants $\hat{\phi}^0 \equiv \phi^0(r=0)$ and $\hat{\psi}^0 \equiv \psi^0(r=0)$ are readily determined by enforcing the boundary conditions in Eq. (15) at the conducting wall radius $r = r_w$. This gives $\hat{\phi}^0 = (1 - f)N_b Z_b e[1 + 2\ell n(r_w/r_b)]$ and $\hat{\psi}^0 = (1/\gamma_b^2 - f)N_b Z_b e[1 + 2\ell n(r_w/r_b)]$.

Consistent with positive values of $\hat{T}_{\perp b} > 0$ and $\hat{T}_{\perp e} > 0$, the equilibrium constraints in Eq. (26) clearly allow

a wide range of equilibrium system parameters. This is illustrated in Fig. 2 for the case where $\omega_{\beta e}^0 = 0$, corresponding to zero applied focusing force on the electrons. In this case, the electrons are radially confined by the electrostatic potential of the beam ions. Shown in Fig. 2 is the allowed region in $(f, \hat{\omega}_{pb}^2/\omega_{\beta b}^{0^2})$ parameter space corresponding to radial confinement of the ions and electrons consistent with Eq. (26). Here, the solid bounding curves in Fig. 2 correspond to f = 1, and $\hat{\omega}_{pb}^2/\omega_{\beta b}^{0^2} = 2/(1/\gamma_b^2 - f)$ for $0 \le f \le 1/\gamma_b^2$. These curves are obtained from Eq. (26) in the limits where $2\hat{T}_{\perp b}/\gamma_b m_b \ll r_b^2 \omega_{\beta b}^{0^2}$ and $2\hat{T}_{\perp e}/\gamma_b m_b \ll r_b^2 \omega_{p b}^{0^2}$.

The specific choices of distribution functions in Eq. (21) lead to the particularly simple forms for the equilibrium density and potential profiles in Eqs. (22)–(25). Most notably, the particle trajectories in the equilibrium field configuration consistent with Eqs. (22)–(25) can be calculated in closed analytical form, allowing

detailed stability properties to be determined from the linearized Vlasov-Maxwell equations (Secs. III and IV).

There are clearly many possible choices for the equilibrium distribution functions $F_b^0(H_{\perp b})$ and $F_e^0(H_{\perp e})$. Another example would correspond to the thermal equilibrium distributions [47]

$$F_b^0(H_{\perp b}) = \frac{\hat{n}_b}{(2\pi\gamma_b m_b T_{\perp b})} \exp\left(-\frac{H_{\perp b}}{T_{\perp b}}\right),$$

$$F_b^0(H_{\perp e}) = \frac{\hat{n}_e}{(2\pi m_e T_{\perp e})} \exp\left(-\frac{H_{\perp e}}{T_{\perp e}}\right).$$
(28)

Here, $H_{\perp b}$ and $H_{\perp e}$ are defined in Eq. (18), $T_{\perp b}$ and $T_{\perp e}$ are positive constants corresponding to ion and electron temperatures (energy units), and $\hat{n}_b = n_b^0(r=0)$ and $\hat{n}_e = n_e^0(r=0)$ are the on-axis ion and electron densities. Substituting Eq. (28) into Eq. (20) gives for the equilibrium density profiles

$$n_{b}^{0}(r) = \hat{n}_{b} \exp\left\{-\frac{1}{T_{\perp b}} \left(\frac{1}{2} \gamma_{b} m_{b} \omega_{\beta b}^{0^{2}} r^{2} + Z_{b} e[\psi^{0}(r) - \hat{\psi}^{0}]\right)\right\},$$

$$n_{e}^{0}(r) = \hat{n}_{e} \exp\left\{-\frac{1}{T_{\perp e}} \left(\frac{1}{2} m_{e} \omega_{\beta e}^{0^{2}} r^{2} - e[\phi^{0}(r) - \hat{\phi}^{0}]\right)\right\}.$$
(29)

When Eq. (29) is substituted into Eq. (19), we note that the resulting coupled equations for the potentials $\phi^0(r)$ and $\phi^0(r)$ are highly nonlinear and must generally be solved numerically. Requiring radial confinement of the ions and electrons with $n_b^0(r \to \infty) = 0$ and $n_e^0(r \to \infty) = 0$ generally imposes restrictions on the allowed range of system parameters $\omega_{\beta b}^{0^2}$, $\hat{\omega}_{pb}^2 = 4\pi \hat{n}_b Z_b^2 e^2 / \gamma_b m_b$, $\hat{n}_e / Z_b \hat{n}_b$, etc. For example, in the absence of electrons ($\hat{n}_e = 0$), careful examination

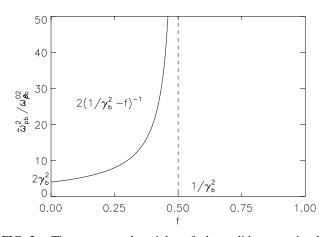


FIG. 2. The area to the right of the solid curve is the allowed region of $(f, \hat{\omega}_{pb}^2/\omega_{\beta b}^{0^2})$ parameter space corresponding to radial confinement of the ions and electrons consistent with Eq. (26) and $\omega_{\beta e}^0 = 0$, $\hat{T}_{\perp e} \ge 0$, and $\hat{T}_{\perp b} \ge 0$. For the purpose of illustration, $\gamma_b = \sqrt{2} = 1.414$ is assumed in the figure.

of Eqs. (19) and (29) shows that the ion density profile $n_b^0(r)$ is bell shaped [20], assuming a maximum value \hat{n}_b at r = 0, and decreasing monotonically with increasing r, provided the inequality $\hat{\omega}_{pb}^2/2\gamma_b^2 < \omega_{\beta b}^{0^2}$ is satisfied. This is simply a statement that (repulsive) space-charge forces must be weaker than the (applied) transverse focusing force. Typical numerical solutions to Eqs. (19) and (29) are illustrated in Fig. 3, where $n_b^0(r)$ and $n_e^0(r)$ are plotted versus radius r for the choice of system parameters $\omega_{\beta e}^0 = 0$, $\gamma_b = 1.85$, $\hat{\omega}_{pb}^2/\omega_{\beta b}^{0^2} = 0.1$, and on axis fractional charge neutralization $f = \hat{n}_e/Z_b \hat{n}_b = 0.2$.

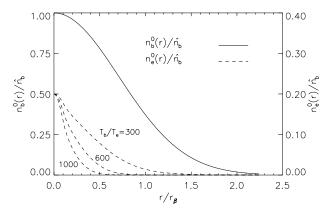


FIG. 3. Plots versus radius r of (a) the ion density profile $n_b^0(r)/\hat{n}_b$ and (b) the electron density profile $n_e^0(r)/\hat{n}_e$ obtained numerically from Eqs. (19) and (29) for the choice of system parameters $\omega_{\beta e}^0 = 0$, $\gamma_b = 1.85$, $\hat{\omega}_{pb}^2/\omega_{\beta b}^{0^2} = 0.1$, $Z_b = 1$, $m_b/m_e = 1836$, and $f = \hat{n}_e/\hat{n}_b = 0.2$.

III. LINEARIZED VLASOV-MAXWELL EQUATIONS

In preparation for the stability analysis in Sec. IV, we formally integrate the linearized Vlasov-Maxwell equations using the method of characteristics (Sec. III A) and discuss properties of the ion and electron orbits in the applied field plus equilibrium self-field configuration (Secs. III B and III C). The orbit equations are analyzed both for the case of the step-function density profiles and corresponding potential profiles in Eqs. (22)-(25) (Sec. III B) and for the case where the equilibrium density profiles have a continuous variation with radius

r corresponding to a spread in (depressed) betatron frequencies.

A. Kinetic eigenvalue equation

We now express each quantity in the nonlinear Vlasov-Maxwell equations (10), (11), (13), and (14) as an equilibrium value plus a perturbation; e.g., $F_b(\mathbf{x}, \mathbf{p}_{\perp}, t) = F_b^0(H_{\perp b}) + \delta F_b(\mathbf{x}, \mathbf{p}_{\perp}, t), \quad \psi(\mathbf{x}, t) = \psi^0(r) + \delta \psi(\mathbf{x}, t)$, etc. Linearizing Eqs. (10) and (11) for small-amplitude perturbations about the general equilibrium $F_b^0(H_{\perp b}), F_e^0(H_{\perp e}), \psi^0(r)$, and $\phi^0(r)$ consistent with Eqs. (17)–(20) then gives for the evolution of the perturbed ion distribution function $\delta F_b(\mathbf{x}, \mathbf{p}_{\perp}, t)$

$$\left\{ \frac{\partial}{\partial t} + V_b \frac{\partial}{\partial z} + \frac{\mathbf{p}_{\perp}}{\gamma_b m_b} \cdot \frac{\partial}{\partial \mathbf{x}_{\perp}} - \left[\gamma_b m_b \omega_{\beta b}^{0^2} + \frac{Z_b e}{r} \frac{\partial}{\partial r} \psi^0(r) \right] \mathbf{x}_{\perp} \cdot \frac{\partial}{\partial \mathbf{p}_{\perp}} \right\} \delta F_b(\mathbf{x}, \mathbf{p}_{\perp}, t) \\
= \frac{Z_b e}{\gamma_b m_b} \mathbf{p}_{\perp} \cdot \nabla_{\perp} \delta \psi(\mathbf{x}, t) \frac{\partial}{\partial H_{\perp b}} F_b^0(H_{\perp b}), \quad (30)$$

and for the evolution of the perturbed electron distribution function $\delta F_e(\mathbf{x}, \mathbf{p}_{\perp}, t)$

$$\left\{\frac{\partial}{\partial t} + \frac{\mathbf{p}_{\perp}}{m_{e}} \cdot \frac{\partial}{\partial \mathbf{x}_{\perp}} - \left[m_{e}\omega_{\beta e}^{0^{2}} - \frac{e}{r}\frac{\partial}{\partial r}\phi^{0}(r)\right]\mathbf{x}_{\perp} \cdot \frac{\partial}{\partial \mathbf{p}_{\perp}}\right\}\delta F_{e}(\mathbf{x},\mathbf{p}_{\perp},t) = -\frac{e}{m_{e}}\mathbf{p}_{\perp} \cdot \nabla_{\perp}\delta\phi(\mathbf{x},t)\frac{\partial}{\partial H_{\perp e}}F_{e}^{0}(H_{\perp e}).$$
(31)

In obtaining Eqs. (30) and (31), use has been made of Eq. (18) and the chain rule for differentiation to express $(\partial/\partial \mathbf{p}_{\perp})F_b^0(H_{\perp b}) = (\mathbf{p}_{\perp}/\gamma_b m_b)\partial F_b^0/\partial H_{\perp b},$ $(\partial/\partial \mathbf{x}_{\perp})\psi^0(r) = r^{-1}\mathbf{x}_{\perp}\partial\psi^0/\partial r$, etc. Furthermore, the perturbed potentials, $\delta\psi(\mathbf{x},t)$ and $\delta\phi(\mathbf{x},t)$, occurring in the linearized Vlasov equations (30) and (31), are determined self-consistently in terms of the perturbed densities, $\delta n_b(\mathbf{x},t) = \int d^2 p \ \delta F_b(\mathbf{x},\mathbf{p}_{\perp},t)$ and $\delta n_e(\mathbf{x},t) = \int d^2 p \ \delta F_e(\mathbf{x},\mathbf{p}_{\perp},t)$, from Eqs. (13) and (14). This gives

$$\left(\frac{\partial^2}{\partial x^2} + \frac{\partial^2}{\partial y^2} \right) \delta \psi$$

= $-4\pi e \left(\frac{Z_b}{\gamma_b^2} \int d^2 p \, \delta F_b - \int d^2 p \, \delta F_e \right), \quad (32)$

$$\left(\frac{\partial^2}{\partial x^2} + \frac{\partial^2}{\partial y^2}\right)\delta\phi$$

= $-4\pi e \left(Z_b \int d^2 p \,\delta F_b - \int d^2 p \,\delta F_e\right).$ (33)

Equations (30)–(33), valid for small-amplitude perturbations about general equilibrium distribution functions $F_b^0(H_{\perp b})$ and $F_e^0(H_{\perp e})$, constitute the final form of the linearized Vlasov-Maxwell equations used in the present analysis.

Equations (30) and (31) are particularly well suited to formal solution using the method of characteristics [44,47] to integrate along the particle trajectories in the equilibrium field configuration. Specifically, we note that the coefficients of $\partial/\partial \mathbf{x}_{\perp}$ and $\partial/\partial \mathbf{p}_{\perp}$ on the left-hand side of Eqs. (30) and (31) are the single-particle equations of motion in the equilibrium fields. For example, in Eq. (31) for $\delta F_e(\mathbf{x}, \mathbf{p}_{\perp}, t)$, the coefficient of $\partial/\partial \mathbf{x}_{\perp}$ is $d\mathbf{x}_{\perp}/dt = \mathbf{p}_{\perp}/m_e$ and the coefficient of $\partial/\partial \mathbf{p}_{\perp}$ is $d\mathbf{p}_{\perp}/dt = -[m_e \omega_{\beta e}^{0^2} - (e/r)\partial \phi^0/\partial r]\mathbf{x}_{\perp}$. Therefore, the derivative operation $\{\cdots\}$ on the left-hand side of Eq. (31) can be viewed as the total time derivative, d/dt', following the particle motion in the equilibrium fields, and similarly for Eq. (30). With this in mind, for amplifying perturbations, Eqs. (30) and (31) can be integrated from $t' = -\infty$, where "initial" perturbations are assumed to be negligibly small, to the present time t' = t. Because $H_{\perp b}$ and $H_{\perp e}$ are exact single-particle constants of the motion $(dH'_{\perp b}/dt' = 0 = dH'_{\perp e}/dt')$ in the equilibrium fields, this gives

$$\delta F_b(\mathbf{x}, \mathbf{p}_{\perp}, t) = Z_b e \frac{\partial}{\partial H_{\perp b}} F_p^0(H_{\perp b}) \\ \times \int_{-\infty}^t dt' \frac{\mathbf{p}'_{\perp}}{\gamma_b m_b} \cdot \nabla'_{\perp} \delta \psi(\mathbf{x}', t'), \quad (34)$$

and

$$\delta F_{e}(\mathbf{x}, \mathbf{p}_{\perp}, t) = -e \frac{\partial}{\partial H_{\perp e}} F_{e}^{0}(H_{\perp e}) \\ \times \int_{-\infty}^{t} dt' \frac{\mathbf{p}_{\perp}'}{m_{e}} \cdot \nabla_{\perp}' \delta \phi(\mathbf{x}', t').$$
(35)

In Eqs. (34) and (35), $\mathbf{x}'(t')$ and $\mathbf{p}'_{\perp}(t')$ are the particle orbits in the equilibrium fields that pass through the phase-space point $(\mathbf{x}, \mathbf{p}_{\perp})$ at time t' = t; i.e.,

$$\mathbf{x}'(t'=t) = \mathbf{x}, \qquad \mathbf{p}_{\perp}'(t'=t) = \mathbf{p}_{\perp}.$$
 (36)

For example, from the characteristics in Eq. (30), the "primed" orbits for the beam ions solve $z'(t') = z + V_b(t' - t)$, and

$$\frac{d}{dt'} \mathbf{x}_{\perp}'(t') = \frac{1}{\gamma_b m_b} \mathbf{p}_{\perp}'(t'), \qquad (37)$$

$$\frac{d}{dt'} \mathbf{p}_{\perp}'(t') = -\gamma_b m_b \omega_{\beta b}^{0^2} \mathbf{x}_{\perp}'(t') - \frac{Z_b e}{r'} \frac{\partial \psi^0(r')}{\partial r'} \mathbf{x}_{\perp}'(t'),$$

where $r'(t') = [x'^2(t') + y'^2(t')]^{1/2}$, and $\mathbf{x}'_{\perp}(t' = t) = \mathbf{x}_{\perp}$ and $\mathbf{p}'_{\perp}(t' = t) = \mathbf{p}_{\perp}$. Similarly, from the characteristics in Eq. (31), the primed orbits for the background

6

electrons solve z'(t') = z, and

$$\frac{d}{dt'} \mathbf{x}'_{\perp}(t') = \frac{1}{m_e} \mathbf{p}'_{\perp}(t'),$$

$$\frac{d}{dt'} \mathbf{p}'_{\perp}(t') = -m_e \omega_{\beta e}^{0^2} \mathbf{x}'_{\perp}(t') + \frac{e}{r'} \frac{\partial \phi^0(r')}{\partial r'} \mathbf{x}'_{\perp}(t'),$$
(38)

where $\mathbf{x}_{\perp}'(t'=t) = \mathbf{x}_{\perp}$ and $\mathbf{p}_{\perp}'(t'=t) = \mathbf{p}_{\perp}$.

For self-consistency of the field perturbations, the perturbed distribution functions in Eqs. (34) and (35) must be substituted into the Maxwell equations (32) and (33). In this regard, it is convenient to adopt a normal-mode approach in which perturbed quantities are expressed as

$$\delta F_b(\mathbf{x}, \mathbf{p}_\perp, t) = \sum_{\ell=-\infty}^{\infty} \sum_{k_z=-\infty}^{\infty} \delta \hat{F}_b^{\ell}(r, \mathbf{p}_\perp, k_z, \omega) \exp[i(\ell\theta + k_z z - \omega t)],$$

$$\delta \psi(\mathbf{x}, t) = \sum_{\ell=-\infty}^{\infty} \sum_{k_z=-\infty}^{\infty} \delta \hat{\psi}^{\ell}(r, k_z, \omega) \exp[i(\ell\theta + k_z z - \omega t)],$$
(39)

and similarly for $\delta F_e(\mathbf{x}, \mathbf{p}_{\perp}, t)$ and $\delta \phi(\mathbf{x}, t)$. Here, $(x, y) = (r \cos\theta, r \sin\theta)$, the integer ℓ is the azimuthal mode number, k_z is the axial wave number, and ω is the complex oscillation frequency. For the case of a large-aspect-ratio storage ring, $k_z = 2\pi n/L$, where *n* is an integer and $L = 2\pi R$ is the ring circumference. When carrying out the t' integration in Eqs. (34) and (35), $\text{Im}\omega > 0$ is assumed, corresponding to instability (temporal growth). We substitute the Fourier representations into Eqs. (34) and (35) and make use of $(d/dt')\delta\psi(\mathbf{x}',t') = [\partial/\partial t' + (\mathbf{p}'_{\perp}/\gamma_b m_b) \cdot \partial/\partial \mathbf{x}'_{\perp} + V_b \partial/\partial z']\delta\psi(\mathbf{x}',t')$ to integrate by parts with respect to t' in Eq. (34), and $(d/dt')\delta\phi(\mathbf{x}',t') = [\partial/\partial t' + (\mathbf{p}'_{\perp}/m_e) \cdot \partial/\partial \mathbf{x}'_{\perp}]\delta\phi(\mathbf{x}',t)$ to integrate by parts with respect to t' in Eq. (35) [30,47]. Suppressing the (k_z, ω) arguments in the Fourier amplitudes gives

$$\delta \hat{F}_{b}^{\ell}(r,\mathbf{p}_{\perp}) = Z_{b} e \frac{\partial}{\partial H_{\perp b}} F_{b}^{0}(H_{\perp b}) \left\{ \delta \hat{\psi}^{\ell}(r) + i(\omega - k_{z}V_{b}) \int_{-\infty}^{0} d\tau \, \delta \hat{\psi}^{\ell}(r') \exp[i\ell(\theta' - \theta) - i(\omega - k_{z}V_{b})\tau] \right\}$$

$$\tag{40}$$

for the beam ions, and

$$\delta \hat{F}_{e}^{\ell}(r,\mathbf{p}_{\perp}) = -e \frac{\partial}{\partial H_{\perp e}} F_{e}^{0}(H_{\perp e}) \left\{ \delta \hat{\phi}^{\ell}(r) + i\omega \int_{-\infty}^{0} d\tau \,\delta \hat{\phi}^{\ell}(r') \exp[i\ell(\theta'-\theta) - i\omega\tau] \right\}$$
(41)

for the background electrons. In Eqs. (40) and (41), τ denotes the displaced time variable $\tau = t' - t$, Im $\omega > 0$ is assumed, and the radial and azimuthal orbits, r'(t') and $\theta'(t')$, satisfy r'(t' = t) = r and $\theta'(t' = t) = \theta$. Here, r'(t') and $\theta'(t')$ are related to the Cartesian orbits, x'(t') and y'(t') by $x' = r' \cos\theta'$, and $y' = r' \sin\theta'$. Moreover, the orbits in the equilibrium fields, (r', θ') or equivalently (x', y'), are determined from Eq. (37) for the beam ions and Eq. (38) for the background electrons. Finally, for self-consistency of the perturbed fields, we substitute Eq. (39) into Eqs. (32) and (33), which gives

$$\left(\frac{1}{r}\frac{\partial}{\partial r}r\frac{\partial}{\partial r} - \frac{\ell^2}{r^2}\right)\delta\hat{\psi}^\ell(r) = -4\pi e \left[\frac{Z_b}{\gamma_b^2}\int d^2p\,\,\delta\hat{F}_b^\ell(r,\mathbf{p}_\perp) - \int d^2p\,\,\delta\hat{F}_e^\ell(r,\mathbf{p}_\perp)\right],\tag{42}$$

$$\left(\frac{1}{r}\frac{\partial}{\partial r}r\frac{\partial}{\partial r}-\frac{\ell^2}{r^2}\right)\delta\hat{\phi}^{\ell}(r) = -4\pi e \left[Z_b\int d^2p\,\delta\hat{F}_b^{\ell}(r,\mathbf{p}_{\perp}) - \int d^2p\,\delta\hat{F}_e^{\ell}(r,\mathbf{p}_{\perp})\right].$$
(43)

Here, $\delta \hat{F}_{b}^{\ell}(r, \mathbf{p}_{\perp})$ and $\delta \hat{F}_{e}^{\ell}(r, \mathbf{p}_{\perp})$ are related to the perturbed potential amplitudes $\delta \hat{\psi}^{\ell}(r)$ and $\delta \hat{\phi}^{\ell}(r)$ by Eqs. (40) and (41).

Equations (40)–(43) represent the final system of eigenvalue equations derived for small-amplitude perturbations about *general* equilibrium distribution functions $F_b^0(H_{\perp b})$ and $F_e^0(H_{\perp e})$, consistent with the kinetic model and assumptions summarized in Sec. II. Equations (40)–

(43) have a wide range of applicability and can be used to determine the complex oscillation frequency ω and detailed stability properties for a wide range of system parameters and choices of distribution functions $F_b^0(H_{\perp b})$ and $F_e^0(H_{\perp e})$. The principal challenge in analyzing Eqs. (40)–(43) is twofold. First, depending on the equilibrium profiles, the transverse orbits (r', θ') or (x', y')are often difficult to calculate in closed analytical form from Eqs. (37) and (38). Second, once the orbits in the equilibrium fields are determined, the integrations over t' in Eqs. (40) and (41) are challenging because the r' orbits occur explicitly in the arguments of the (yet unknown) eigenfunction amplitudes $\delta \psi^{\ell}(r')$ and $\delta \phi^{\ell}(r')$.

For future reference in Secs. III B, III C, and IV, we express the ion and electron orbit Eqs. (37) and (38) in the convenient forms

$$\frac{d^2}{dt'^2} \mathbf{x}'_{\perp}(t') + \nu_b^2(r') \mathbf{x}'_{\perp}(t') = 0$$
(44)

and

$$\frac{d^2}{dt'^2} \mathbf{x}'_{\perp}(t') + \nu_e^2(r') \mathbf{x}'_{\perp}(t') = 0.$$
 (45)

Here, $\nu_b^2(r)$ and $\nu_e^2(r)$ are the (depressed) betatron frequencies-squared including applied-field *plus* self-field

effects, defined by

$$\nu_b^2(r) = \omega_{\beta b}^{0^2} + \frac{Z_b e}{\gamma_b m_b} \frac{1}{r} \frac{\partial}{\partial r} \psi^0(r)$$
(46)

for the ions, and

$$\nu_e^2(r) = \omega_{\beta e}^{0^2} - \frac{e}{m_e} \frac{1}{r} \frac{\partial}{\partial r} \phi^0(r)$$
(47)

for the electrons. For specified equilibrium distribution functions $F_b^0(H_{\perp b})$ and $F_e^0(H_{\perp e})$, and corresponding equilibrium density profiles $n_b^0(r)$ and $n_e^0(r)$, the equilibrium self-field contributions in Eqs. (46) and (47) can be expressed as

$$\frac{Z_b e}{\gamma_b m_b} \frac{1}{r} \frac{\partial}{\partial r} \psi^0(r) = -\frac{4\pi Z_b e^2}{\gamma_b m_b} \frac{1}{r^2} \left[\frac{Z_b}{\gamma_b^2} \int_0^r dr \, r n_b^0(r) - \int_0^r dr \, r n_e^0(r) \right],\tag{48}$$

and

$$-\frac{e}{m_e}\frac{1}{r}\frac{\partial}{\partial r}\phi^0(r) = \frac{4\pi e^2}{m_e}\frac{1}{r^2} \left[Z_b \int_0^r dr \, rn_b^0(r) - \int_0^r dr \, rn_e^0(r) \right].$$
(49)

Here, use has been made of Eq. (19). Whenever the ion charge density exceeds the electron charge density with $Z_b n_b^0(r) > n_e^0(r)$, we note from Eqs. (45), (47), and (49) that the equilibrium self-field force on the electrons is always focusing, even when the applied betatron frequency $\omega_{\beta e}^0 = 0$.

B. Particle orbits for step-function density profiles

The orbit equations (44) and (45) simplify considerably for the case of the step-function density profiles in Eqs. (22) and (23), which correspond to the choice of equilibrium distribution functions $F_b^0(H_{\perp b})$ and $F_e^0(H_{\perp e})$ in Eq. (21). Substituting Eqs. (22) and (23) into Eqs. (46)–(49) readily gives in the beam interior $(0 \le r < r_b)$

$$\nu_{b}^{2}(r) = \hat{\nu}_{b}^{2} \equiv \omega_{\beta b}^{0^{2}} - \frac{1}{2} \hat{\omega}_{p b}^{2} \left(\frac{1}{\gamma_{b}^{2}} - f \right),$$

$$\nu_{e}^{2}(r) = \hat{\nu}_{e}^{2} \equiv \omega_{\beta e}^{0^{2}} + \frac{1}{2} \frac{\gamma_{b} m_{b}}{Z_{b} m_{e}} \hat{\omega}_{p b}^{2} (1 - f),$$
(50)

where $\hat{\nu}_b^2$ and $\hat{\nu}_e^2$ are constants (independent of radius *r*). Here, $f \equiv \hat{n}_e/Z_b\hat{n}_b$ is the fractional charge neutralization and $\hat{\omega}_{pb}^2 = 4\pi\hat{n}_bZ_b^2e^2/\gamma_bm_b$ is the ion plasma frequency squared. Because $\hat{\nu}_b$ and $\hat{\nu}_e$ are constants, Eqs. (44) and (45) are readily integrated with respect to *t'*. Enforcing the boundary conditions x'(t' = t) = x, $(dx'/dt')_{t'=t} = p_x/\gamma_bm_b$, etc. readily gives

$$x'(t') = x\cos(\hat{\nu}_b \tau) + \frac{1}{\gamma_b m_b \hat{\nu}_b} p_x \sin(\hat{\nu}_b \tau),$$

$$y'(t') = y\cos(\hat{\nu}_b \tau) + \frac{1}{\gamma_b m_b \hat{\nu}_b} p_y \sin(\hat{\nu}_b \tau),$$
(51)

for the ions, and

$$\begin{aligned} x'(t') &= x\cos(\hat{\nu}_e\tau) + \frac{1}{m_e\hat{\nu}_e} p_x \sin(\hat{\nu}_e\tau), \\ y'(t') &= y\cos(\hat{\nu}_e\tau) + \frac{1}{m_e\hat{\nu}_e} p_y \sin(\hat{\nu}_e\tau), \end{aligned}$$
(52)

for the electrons. Here, $\tau = t' - t$, $\hat{\nu}_b$ and $\hat{\nu}_e$ are defined in Eq. (50), and Eqs. (51) and (52) are valid in the beam interior where $0 \le r' = (x'^2 + y'^2)^{1/2} < r_b$.

Equations (51) and (52) constitute a Cartesian representation of the orbits in the equilibrium field configuration. The transverse orbits can also be expressed in a cylindrical coordinate representation (r', θ') , where x' = $r' \cos\theta'$ and $y' = r' \sin\theta'$. Introducing $p_x = p_{\perp} \cos\varphi$ and $p_y = p_{\perp} \sin\varphi$, where φ is the azimuthal momentum phase, it is readily shown from Eq. (51) that $r'^2(t') =$ $x'^2(t') + y'^2(t')$ can be expressed as

$$r^{\prime 2}(t') = \frac{1}{2} r^{2} [1 + \cos(2\hat{\nu}_{b}\tau)] + \frac{p_{\perp}^{2}}{2\gamma_{b}^{2}m_{b}^{2}\hat{\nu}_{b}^{2}} [1 - \cos(2\hat{\nu}_{b}\tau)] + \frac{rp_{\perp}}{\gamma_{b}m_{b}\hat{\nu}_{b}} \cos(\varphi - \theta)\sin(2\hat{\nu}_{b}\tau), \quad (53)$$

where $(x, y) = (r \cos\theta, r \sin\theta)$. Moreover, from Eq. (51), the azimuthal orbit determined from $\tan\theta' = y'/x'$ is given by $\tan\theta'(t')$

$$an\theta(l)$$

$$= \frac{r \sin\theta \cos(\hat{\nu}_b \tau) + (p_\perp / \gamma_b m_b \hat{\nu}_b) \sin\varphi \sin(\hat{\nu}_b \tau)}{r \cos\theta \cos(\hat{\nu}_b \tau) + (p_\perp / \gamma_b m_b \hat{\nu}_b) \cos\varphi \sin(\hat{\nu}_b \tau)}.$$
(54)

Note from Eq. (53) that the motion of $r'^2(t')$ corresponds to that of a displaced simple harmonic oscillator, oscillating at constant frequency $2\hat{\nu}_b$. Also note from Eqs. (53) and (54) that $(r', \theta') = (r, \theta)$ at $\tau = t' - t = 0$, as required. Finally, from Eq. (52), the transverse orbits r'(t')and $\theta'(t')$ for the electrons are identical in form to Eqs. (53) and (54) provided we make the replacements $\hat{\nu}_b \rightarrow \hat{\nu}_e$ and $\gamma_b m_b \rightarrow m_e$.

The simple form of the transverse orbits in Eqs. (51)–(54) will permit an exact evaluation in Sec. IV of the orbit integrals in Eqs. (40) and (41) for the choice of equilibrium distribution functions in Eqs. (21) and the corresponding step-function density profiles in Eqs. (22) and (23).

C. Particle orbits for continuously varying equilibrium profiles

We now examine the ion and electron orbit equations (44) and (45) for the case of continuously varying equilibrium density profiles $n_b^0(r)$ and $n_e^0(r)$. In this case, from Eqs. (48) and (49), the (depressed) betatron frequencies $v_b^2(r)$ and $v_e^2(r)$ defined in Eqs. (46) and (47) generally vary with radial coordinate r. Because the equilibrium is axisymmetric $(\partial/\partial \theta = 0)$, an exact consequence of Eqs. (44) and (45) is the conservation of

angular momentum; i.e.,

$$P'_{\theta}(t') = x' p'_{y} - y' p'_{x}$$

= P_{θ} = const (independent of t') (55)

for both the electrons and the ions. Here, $P_{\theta} = xp_y - yp_x = rp_{\perp}\sin(\varphi - \theta)$ is the angular momentum expressed in phase-space variables, and use has been made of $(x, y) = (r \cos\theta, r \sin\theta)$ and $(p_x, p_y) = (p_{\perp} \cos\varphi, p_{\perp} \sin\varphi)$. Another exact consequence of Eqs. (44) and (45) is the conservation of particle energy, i.e., $H'_{\perp b}(t') = H_{\perp b} = \text{const}$ for the ions, and $H'_{\perp e}(t') = H_{\perp e} = \text{const}$ for the electrons, where $H_{\perp b}(r, \mathbf{p}_{\perp})$ and $H_{\perp e}(r, \mathbf{p}_{\perp})$ are defined in Eq. (18). For example, conservation of energy for the electrons in cylindrical coordinates can be expressed as

$$\frac{1}{2} m_e \left(\frac{dr'}{dt'}\right)^2 + \frac{P_{\theta}^2}{2m_e r'^2} + \frac{1}{2} m_e \omega_{\beta e}^{0^2} r'^2 - e[\phi^0(r') - \hat{\phi}^0] = H_{\perp e},$$
(56)

where $P_{\theta} = \text{const}$ is the angular momentum. In obtaining Eq. (56), use has been made of $m_e r'^2(t') d\theta'(t')/dt' = P_{\theta}$ to express $(1/2)m_e r'^2 (d\theta'/dt')^2 = P_{\theta}^2/2m_e r'^2$, and the electrostatic potential $\phi^0(r')$ is determined self-consistently from Eq. (19).

For the ions, the equation of motion for r'(t') is identical in form to Eq. (56) provided we make the replacements $m_e \rightarrow \gamma_b m_b$, $\omega_{\beta e}^{0^2} \rightarrow \omega_{\beta b}^{0^2}$, $-e \rightarrow Z_b e$, $\phi^0(r') \rightarrow \psi^0(r')$, and $H_{\perp e} \rightarrow H_{\perp b}$ in Eq. (56). For present purposes, we therefore focus on an examination of Eq. (56).

It is convenient to rewrite Eq. (56) as an equation for $r'^{2}(t')$; i.e.,

$$\frac{1}{2} \left(\frac{d}{dt'} r'^2 \right)^2 + r'^2 \left\{ 2\omega_{\beta e}^{0^2} r'^2 - \frac{4e}{m_e} \left[\phi^0(r') - \hat{\phi}^0 \right] - \frac{4H_{\perp e}}{m_e} \right\} = -\frac{2P_{\theta}^2}{m_e^2}.$$
(57)

For specified potential profile $\phi^0(r)$, Eq. (57) is a convenient form for direct integration and determination of $r'^2(t')$. Alternatively, taking the derivative of Eq. (57) with respect to t' gives

$$\frac{d^2}{dt'^2} r'^2 + \left\{ (2\omega_{\beta e}^0)^2 - \frac{4e}{m_e} \frac{1}{r'^2} \frac{\partial}{\partial r'^2} r'^2 [\phi^0(r') - \hat{\phi}^0] \right\} r'^2 = \frac{4H_{\perp e}}{m_e} \,. \tag{58}$$

Equations (57) and (58) are very useful representations of the radial orbit equation for $r'^2(t')$. For example, for the step-function density profiles in Eqs. (22) and (23), it follows from Eq. (24) that $e[\phi^0(r') - \hat{\phi}^0] = -(1 - f)\pi \hat{n}_b Z_b e^2 r'^2$ for $0 \le r' < r_b$, and the coefficient of r'^2 in Eq. (58) is $\{\cdots\} = (2\hat{\nu}_e)^2 = \text{const}$, where $\hat{\nu}_e$ is defined in Eq. (50). Therefore, as expected from Eq. (58), the motion of $r'^2(t')$ corresponds to a displaced oscillator, oscillating at frequency $2\hat{\nu}_e = \text{const}$. Finally, for general equilibrium profiles, once the radial orbit $r'^2(t')$ has been determined from Eq. (57) or Eq. (58), the azimuthal orbit $\theta'(t')$ can be determined from $m_e r'^2(t') d\theta'(t')/dt' =$ $P_{\theta} = \text{const}$, where P_{θ} is the angular momentum. Integrating with respect to t' and enforcing $\theta(t' = t) = \theta$ gives

$$\theta'(t') = \theta + \frac{P_{\theta}}{m_e} \int_t^{t'} \frac{dt'}{r'^2(t')}.$$
(59)

In circumstances where the equilibrium density profiles $n_b^0(r)$ and $n_e^0(r)$ vary continuously with r, the coefficient $\{\cdots\}$ of r'^2 in Eq. (58) will depend on r'^2 , corresponding to a spread in the (depressed) betatron-frequency due to self-field effects. To illustrate this effect, we consider a simple example where $n_b^0(r)$ is *assumed* to have the

parabolic form (Fig. 4)

$$n_b^0(r) = \begin{cases} \hat{n}_b \left(1 - \epsilon \frac{r^2}{r_b^2} \right), & 0 \le r < r_b ,\\ 0, & r_b < r \le r_w . \end{cases}$$
(60)

Here, ϵ is a positive constant in the range $0 \le \epsilon \le 1$. For $\epsilon = 0$, Eq. (60) has the step-function form in Eq. (22), whereas for $\epsilon = 1$, $n_b^0(r)$ decreases monotonically to zero at the beam radius $r = r_b$. For simplicity, we further assume that the electron density profile $n_e^0(r)$ has an identical shape to Eq. (60) with $n_e^0(r) = fZ_b n_b^0(r)$, where f = const is the fractional charge neutralization. Substituting into the equilibrium Poisson equation (19) for $\phi^0(r)$ then gives

$$-\frac{4e}{m_e} \left[\phi^0(r) - \hat{\phi}^0\right] = \frac{\gamma_b m_b}{Z_b m_e} \hat{\omega}_{pb}^2 (1-f) r^2 \\ \times \left(1 - \frac{\epsilon}{4} \frac{r^2}{r_b^2}\right)$$
(61)

in the beam interior $(0 \le r < r_b)$. Here, $\hat{\omega}_{pb}^2 = 4\pi \hat{n}_b Z_b^2 e^2 / \gamma_b m_b$ is the on-axis (r = 0) ion plasma frequency-squared. We substitute Eq. (61) into Eq. (57) or Eq. (58) to determine the r'^2 motion. For example, Eq. (58) becomes

$$\frac{d^2}{dt'^2} r'^2 + (2\hat{\nu}_e)^2 \left(1 - \frac{1}{2} \eta_e \frac{r'^2}{r_b^2}\right) r'^2 = \frac{4H_{\perp e}}{m_e}, \quad (62)$$

where $\hat{\nu}_e^2$ is defined in Eq. (50) and the dimensionless coefficient η_e is defined by

$$\eta_e = \frac{(3/4) (\gamma_b m_b / 2Z_b m_e) \hat{\omega}_{pb}^2 (1-f)}{\omega_{\beta e}^{0^2} + (\gamma_b m_b / 2Z_b m_e) \hat{\omega}_{pb}^2 (1-f)} \epsilon .$$
(63)

For $\omega_{\beta e}^0 = 0$, we note that Eq. (63) reduces to $\eta_e = (3/4)\epsilon$. Note also that the nonuniform density variation $(\eta_e \neq 0)$ leads to a nonlinear frequency shift in Eq. (62).

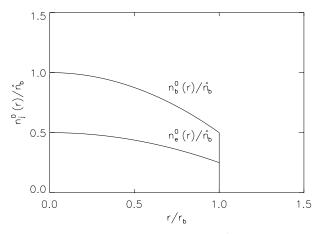


FIG. 4. Plots versus normalized radius r/r_b of the equilibrium ion density profile $n_b^0(r)$ defined in Eq. (60) and the electron density profile $n_e^0(r) = Z_b f n_b^0(r)$. For the purpose of illustration, we have taken $\epsilon = 0.5$, f = 0.5, and $Z_b = 1$ in the figure.

Substituting Eq. (61) into Eq. (57), or, alternatively, integrating Eq. (62) once with respect to t' gives

$$\left(\frac{d}{dt'}r'^{2}\right)^{2} = (2\hat{\nu}_{e})^{2} \\ \times \left\{ \left(\frac{2H_{\perp e}}{m_{e}\hat{\nu}_{e}^{2}}\right)r'^{2} - (r'^{2})^{2} \left[1 - \frac{1}{3}\eta_{e}\frac{r'^{2}}{r_{b}^{2}}\right] \\ - \left(\frac{P_{\theta}}{m_{e}\hat{\nu}_{e}}\right)^{2} \right\},$$
(64)

where $P_{\theta} = \text{const}$ is the angular momentum. The radial equation of motion for the ions in the equilibrium potential $\psi^0(r)$ calculated from Eqs. (19), (59), and (60) is identical in form to Eq. (64) provided we make the replacements $\hat{\nu}_e \rightarrow \hat{\nu}_b$, $H_{\perp e} \rightarrow H_{\perp b}$, $m_e \rightarrow \gamma_b m_b$, and $\eta_e \rightarrow \eta_b$ in Eq. (64), where η_b is defined by

$$\eta_b \equiv \frac{(3/4) \left(\hat{\omega}_{pb}^2/2\right) (1/\gamma_b^2 - f)}{\omega_{\beta b}^{0^2} - \left(\hat{\omega}_{pb}^2/2\right) (1/\gamma_b^2 - f)} \epsilon \,. \tag{65}$$

For step-function density profiles with $\epsilon = 0$, and therefore $\eta_e = 0 = \eta_b$, the electron and ion orbits for $r'^2(t')$ are identical to those calculated in Sec. III B, with oscillatory components at the constant frequencies $2\hat{\nu}_e$ and $2\hat{\nu}_b$. For $\epsilon \neq 0$ and $\eta_j \neq 0$, however, the spatial nonuniformity in the equilibrium density profiles produces a spread in (depressed) betatron frequencies for the particle orbits. For example, for specified values of $H_{\perp e}$ and P_{θ} , electrons that are confined within the beam $(r'^2 < r_b^2)$ still exhibit periodic motion as a function of $\tau = t' - t$, but the period $\tau_e(H_{\perp e}, P_{\theta})$ for the $r'^2(t')$ motion depends on the energy $H_{\perp e}$ and the angular momentum P_{θ} and is no longer equal to the constant value $\tau_e^0 = 2\pi/2\hat{\nu}_e$ obtained for $\epsilon = 0$ (see the Appendix).

It is also important to recognize that spatial nonuniformity in the equilibrium density profiles $n_b^0(r)$ and $n_e^0(r)$ can have a larger influence on the electron motion than the ion motion in many applications of practical interest. To illustrate this point, we consider the interesting case where $\omega_{\beta e}^0 = 0$ and $\omega_{\beta b}^0 \neq 0$, and Eq. (63) reduces to

$$\eta_e = \frac{3}{4} \epsilon \,. \tag{66}$$

Even for the high-intensity proton beams envisioned for the next-generation linacs and storage rings for spallation neutron sources and tritium production, the beam intensity is such that $\hat{\omega}_{pb}^2 / \omega_{\beta b}^{0^2} \leq 0.1$. Therefore, from Eqs. (65) and (66), $\eta_b \ll \epsilon$ for the protons, whereas $\eta_e = 3\epsilon/4$ for the electrons, and the nonlinear effects and frequency spread are correspondingly larger for the electron orbits.

We now return to the electron orbit equation for $r'^2(t')$ in Eq. (64), keeping in mind that the ion equation of motion is similar in form. As shown in the Appendix, for arbitrary inhomogeneity strength $0 \le \epsilon \le 1$, Eq. (64) can be solved *exactly* in terms of elliptic integrals of the first kind. For present purposes, and future reference in Sec. V, we note here that the approximate orbit for $r'^2(t')$ for the case of weak spatial nonuniformity with $\epsilon \ll 1$ and $\eta_e \ll 1$ is given by Eq. (A33) in the Appendix. As discussed in the Appendix, Eq. (A33) is identical in overall form to the electron analog of Eq. (53) (derived for $\epsilon = 0 = \eta_e$) provided we make the appropriate generalizations of the inner (r_1^2) and outer (r_2^2) turning points and replace the (constant) betatron frequency $\hat{\nu}_e$ by $\nu_e(H_{\perp e})$, defined by

$$\nu_e(H_{\perp e}) = \left(1 - \frac{1}{4} \eta_e \frac{2H_{\perp e}}{m_e \hat{\nu}_e^2 r_b^2}\right) \hat{\nu}_e \tag{67}$$

correct to order η_e . For $\epsilon = 0 = \eta_e$, we note that Eq. (A33) reduces exactly to the electron analog of Eq. (53), as expected. On the other hand, for small $\eta_e \neq 0$, the nonuniformity in the equilibrium density profiles introduces a frequency spread in the $r'^2(t')$ motion that depends on the energy $H_{\perp e}$ according to Eq. (67).

In Sec. V, we will make use of a simple model to obtain semiquantitative estimates of the influence of a nonuniformity-induced frequency spread on stability behavior.

IV. KINETIC STABILITY PROPERTIES FOR STEP-FUNCTION DENSITY PROFILES

We now return to the linearized Vlasov-Maxwell equations (40)-(43), specializing to the case where the equilibrium ion and electron density profiles have the simple step-function forms in Eqs. (22), (23), and Fig. 1, and the corresponding monoenergetic equilibrium dis-

tributions for $F_b^0(H_{\perp b})$ and $F_e^0(H_{\perp e})$ are specified by Eq. (21). In this case, the particle motion in the beam interior ($0 \le r' \le r_b$) is that described in Sec. III B. In this section, the necessary orbit integrals for the ions and electrons are evaluated in closed analytical form, leading to a kinetic dispersion relation which is valid for arbitrary beam intensity $\hat{\omega}_{pb}^2$, fractional charge neutralization f, and azimuthal mode number ℓ (Sec. IV A). The resulting dispersion relation is then analyzed in detail for the case of azimuthal mode number $\ell = 1$, corresponding to a simple transverse displacement of the beam ions and background electrons (Sec. IV B). Finally, a brief discussion of stability behavior for quadrupole perturbations ($\ell = 2$) is presented (Sec. IV C).

A. Kinetic dispersion relation

In Eqs. (42) and (43) for the potential amand $\delta \hat{\phi}^{\ell}(r)$, the integrations $\delta \hat{\psi}^{\ell}(r)$ plitudes transverse momentum are expressed over as $\int_{-\infty}^{\infty} dp_x \int_{-\infty}^{\infty} dp_y \cdots = \int_0^{\infty} dp_\perp p_\perp \int_0^{2\pi} d\varphi \cdots, \quad \text{where} \\ (p_x, p_y) = (p_\perp \cos\varphi, p_\perp \sin\varphi), \qquad p_\perp = (p_x^2 + p_y^2)^{1/2},$ and φ is the azimuthal phase of \mathbf{p}_{\perp} in the transverse plane. Because the single-particle Hamiltonians, $H_{\perp b}(r, p_{\perp})$ and $H_{\perp e}(r, p_{\perp})$, are independent of phase φ [see Eq. (18)] it follows that $\partial F_b^0(H_{\perp b})/\partial H_{\perp b}$ and $\partial F_e^0(H_{\perp e})/\partial H_{\perp e}$ are also independent of φ . Therefore, when calculating the perturbed ion and electron charge densities from Eqs. (40) and (41), what is required are the phase-averaged orbit integrals, $I_b^{\ell}(r, p_{\perp})$ and $I_e^{\ell}(r, p_{\perp})$, defined by

$$I_{b}^{\ell}(r, p_{\perp}) = i(\omega - k_{z}V_{b}) \int_{0}^{2\pi} \frac{d\varphi}{2\pi} \int_{-\infty}^{0} d\tau \,\delta\hat{\psi}_{\ell}(r') \exp\{i\ell(\theta' - \theta) - i(\omega - k_{z}V_{b})\tau\},$$

$$I_{e}^{\ell}(r, p_{\perp}) = i\omega \int_{0}^{2\pi} \frac{d\varphi}{2\pi} \int_{-\infty}^{0} d\tau \,\delta\hat{\phi}_{\ell}(r') \exp\{i\ell(\theta' - \theta) - i\omega\tau\}.$$
(68)

Here, $\tau = t' - t$, and $\theta'(t')$ and r'(t') are the transverse particle orbits in the equilibrium fields that pass through θ and *r* at time t' = t.

For the step-function density profiles consistent with Eqs. (21)–(23), we will subsequently find that Eqs. (40)–(43) permit a class of solutions in which the perturbed potentials, $\delta \hat{\psi}^{\ell}(r)$ and $\delta \hat{\phi}^{\ell}(r)$, have the exact form

 $\delta \hat{\psi}^{\ell}(r) = \hat{\psi}_{\ell} r^{\ell}, \qquad \delta \hat{\phi}^{\ell}(r) = \hat{\phi}_{\ell} r^{\ell}$

are constant amplitudes. Because the ion and electron
orbits for
$$x'(t')$$
 and $y'(t')$ have similar functional forms
[compare Eqs. (51) and (52)], we focus here on an
evaluation of the ion orbit integral $I_b^{\ell}(r, p_{\perp})$ defined in
Eq. (68).

in the beam interior $(0 \le r < r_b)$. Here, $\hat{\psi}_{\ell}$ and $\hat{\phi}_{\ell}$

We make use of $x' + iy' = r'(\cos\theta' + i\sin\theta')$ to express $r'^{\ell} \exp(i\ell\theta') = (x' + iy')^{\ell}$. Substituting Eq. (69) into Eq. (68) then gives for the ion orbit integral [30,47]

$$I_{b}^{\ell}(r,p_{\perp}) = i(\omega - k_{z}V_{b})\hat{\psi}_{\ell}\exp(-i\ell\theta)\int_{-\infty}^{0}d\tau\exp\{-i(\omega - k_{z}V_{b})\tau\}\int_{0}^{2\pi}\frac{d\varphi}{2\pi}[x'(t') + iy'(t')]^{\ell}.$$
 (70)

We substitute x'(t') + iy'(t') from Eq. (51) into Eq. (70) and represent $(x, y) = (r \cos\theta, r \sin\theta)$ and $(p_x, p_y) = (p_{\perp} \cos\varphi, p_{\perp} \sin\varphi)$. Carrying out the φ integration in Eq. (70) then gives (for $0 \le r < r_b$)

(69)

$$I_b^{\ell}(r,p_{\perp}) = \frac{1}{2^{\ell}}i(\omega - k_z V_b)\delta\hat{\psi}^{\ell}(r)\int_{-\infty}^0 d\tau \exp\{-i(\omega - k_z V_b)\tau\}[\exp(i\hat{\nu}_b \tau) + \exp(-i\hat{\nu}_b \tau)]^{\ell},\tag{71}$$

where $\delta \hat{\psi}^{\ell}(r) = \hat{\psi}^{\ell} r^{\ell}$. The τ integration in Eq. (71) can be carried out for Im $\omega > 0$ to give (exactly)

$$I_{b}^{\ell}(r, p_{\perp}) = -\frac{1}{2^{\ell}} \sum_{m=0}^{\ell} \frac{\ell!(\omega - k_{z}V_{b})}{m!(\ell - m)![\omega - k_{z}V_{b} - (\ell - 2m)\hat{\nu}_{b}]} \delta\hat{\psi}^{\ell}(r)$$
(72)

for the beam ions. A similar analysis that makes use of Eqs. (52), (68), and (69) gives for the background electron orbit integral

$$I_{e}^{\ell}(r, p_{\perp}) = -\frac{1}{2^{\ell}} \sum_{m=0}^{\ell} \frac{\ell!}{m!(\ell-m)!} \frac{\omega}{[\omega - (\ell-2m)\hat{\nu}_{e}]} \,\delta\hat{\phi}^{\ell}(r) \,.$$
(73)

Here, $\delta \hat{\phi}^{\ell}(r) = \hat{\phi}^{\ell} r^{\ell}$ for $0 \le r < r_b$, and the (depressed) betatron frequencies $\hat{\nu}_e$ and $\hat{\nu}_b$ are defined in Eq. (50) for the step-function equilibrium density profiles assumed in this section. Note from Eqs. (72) and (73) that the orbit integrals I_b^{ℓ} and I_e^{ℓ} do not depend on the perpendicular momentum variable p_{\perp} .

From Eqs. (40), (41), (68), (72), and (73), we therefore obtain

$$\int_{0}^{2\pi} d\varphi \,\delta \hat{F}_{b}^{\ell}(r,\mathbf{p}_{\perp}) = 2\pi Z_{b} e \Gamma_{b}^{\ell}(\omega - k_{z} V_{b}) \delta \hat{\psi}^{\ell}(r) \frac{\partial}{\partial H_{\perp b}} F_{b}^{0}(H_{\perp b}),$$

$$\int_{0}^{2\pi} d\varphi \,\delta \hat{F}_{e}^{\ell}(r,\mathbf{p}_{\perp}) = -2\pi e \Gamma_{e}^{\ell}(\omega) \delta \hat{\phi}^{\ell}(r) \frac{\partial}{\partial H_{\perp e}} F_{e}^{0}(H_{\perp e}),$$
(74)

where $\delta \hat{\psi}^{\ell}(r)$ and $\delta \hat{\phi}^{\ell}(r)$ are defined in Eq. (69) for $0 \le r < r_b$. Here, the ion and electron *susceptibilities*, $\Gamma_b^{\ell}(\omega - k_z V_b)$ and $\Gamma_e^{\ell}(\omega)$, are defined by

$$\Gamma_{b}^{\ell}(\omega - k_{z}V_{b}) = -\frac{1}{2^{\ell}} \sum_{m=0}^{\ell} \frac{\ell!}{m!(\ell - m)!} \frac{(\ell - 2m)\hat{\nu}_{b}}{[(\omega - k_{z}V_{b}) - (\ell - 2m)\hat{\nu}_{b}]},$$

$$\Gamma_{e}^{\ell}(\omega) = -\frac{1}{2^{\ell}} \sum_{m=0}^{\ell} \frac{\ell!}{m!(\ell - m)!} \frac{(\ell - 2m)\hat{\nu}_{e}}{[\omega - (\ell - 2m)\hat{\nu}_{e}]},$$
(75)

for general azimuthal harmonic number ℓ .

It is now straightforward to evaluate the perturbed ion and electron densities, $\delta \hat{n}_b^\ell(r) = \int d^2 p \, \delta \hat{F}_b^\ell(r, \mathbf{p}_\perp)$ and $\delta \hat{n}_e^\ell(r) = \int d^2 p \, \delta \hat{F}_e^\ell(r, \mathbf{p}_\perp)$, making use of $\int d^2 p \cdots = \int_0^{2\pi} d\varphi \int_0^{\infty} dp_\perp p_\perp \cdots$ and Eq. (74). For the choice of equilibrium distribution functions in Eq. (21), it can be shown that [30,47]

$$2\pi \int_0^\infty dp_\perp p_\perp \frac{\partial}{\partial H_{\perp b}} F_b^0(H_{\perp b}) = -\frac{\hat{n}_b}{\gamma_b m_b \hat{\nu}_b^2 r_b} \,\delta(r - r_b) \,,$$

$$2\pi \int_0^\infty dp_\perp p_\perp \frac{\partial}{\partial H_{\perp e}} F_e^0(H_{\perp e}) = -\frac{\hat{n}_e}{m_e \hat{\nu}_e^2 r_b} \,\delta(r - r_b) \,.$$
(76)

Here, $\hat{\nu}_b^2$ and $\hat{\nu}_e^2$ are defined in Eq. (50), $\hat{n}_e = fZ_b\hat{n}_b$ is the electron density, where f is the fractional charge neutralization, and the beam radius r_b is related self-consistently to other equilibrium parameters by the force-balance constraints in Eq. (26).

We make use of Eqs. (74)–(76) to evaluate the perturbed charge densities, $Z_b e \int d^2 p \, \delta \hat{F}_b^\ell(r, \mathbf{p}_\perp)$ and $-e \int d^2 p \, \delta \hat{F}_e^\ell(r, \mathbf{p}_\perp)$, required in Eqs. (42) and (43) for the potential amplitudes $\delta \hat{\psi}^\ell(r)$ and $\delta \hat{\phi}^\ell(r)$. This readily gives

$$4\pi Z_{b}e \int d^{2}p \,\delta\hat{F}_{b}^{\ell}(r,\mathbf{p}_{\perp}) = -\frac{\hat{\omega}_{pb}^{2}}{\hat{\nu}_{b}^{2}} \,\Gamma_{b}^{\ell}(\omega - k_{z}V_{b})\delta\hat{\psi}^{\ell}(r)\frac{1}{r_{b}}\,\delta(r - r_{b}),$$

$$-4\pi e \int d^{2}p \,\delta\hat{F}_{e}^{\ell}(r,\mathbf{p}_{\perp}) = -\frac{\hat{\omega}_{pe}^{2}}{\hat{\nu}_{e}^{2}} \,\Gamma_{e}^{\ell}(\omega)\delta\hat{\phi}^{\ell}(r)\frac{1}{r_{b}}\,\delta(r - r_{b}).$$
(77)

Substituting Eq. (77) into Eqs. (42) and (43) then gives the coupled eigenvalue equations for $\delta \hat{\psi}^{\ell}(r)$ and $\delta \hat{\phi}^{\ell}(r)$,

$$\left(\frac{1}{r}\frac{\partial}{\partial r}r\frac{\partial}{\partial r}-\frac{\ell^2}{r^2}\right)\delta\hat{\psi}^\ell(r) = \left[\frac{\hat{\omega}_{pb}^2}{\gamma_b^2\hat{\nu}_b^2}\Gamma_b^\ell(\omega-k_zV_b)\delta\hat{\psi}^\ell(r) + \frac{\hat{\omega}_{pe}^2}{\hat{\nu}_e^2}\Gamma_e^\ell(\omega)\delta\hat{\phi}^\ell(r)\right]\frac{1}{r_b}\delta(r-r_b), \quad (78)$$

and

$$\left(\frac{1}{r}\frac{\partial}{\partial r}r\frac{\partial}{\partial r}-\frac{\ell^2}{r^2}\right)\delta\hat{\phi}^{\ell}(r) = \left[\frac{\hat{\omega}_{pb}^2}{\hat{\nu}_b^2}\Gamma_b^{\ell}(\omega-k_zV_b)\delta\hat{\psi}^{\ell}(r) + \frac{\hat{\omega}_{pe}^2}{\hat{\nu}_e^2}\Gamma_e^{\ell}(\omega)\delta\hat{\phi}^{\ell}(r)\right]\frac{1}{r_b}\delta(r-r_b).$$
(79)

054401-14

We note that the perturbed charge and current densities on the right-hand side of Eqs. (78) and (79) correspond to surface-charge perturbations localized to the beam surface at $r = r_b$ (see Fig. 1). Therefore, the exact solutions to Eqs. (78) and (79) can be expressed as

$$\delta \hat{\psi}^{\ell}(r) = \begin{cases} \delta \hat{\psi}_{I}^{\ell}(r) = \hat{\psi}_{\ell} r^{\ell}, & 0 \le r < r_{b}, \\ \delta \hat{\psi}_{II}^{\ell}(r) = \hat{\psi}_{\ell} r_{b}^{\ell} \frac{\left[(r/r_{w})^{\ell} - (r_{w}/r)^{\ell} \right]}{\left[(r_{b}/r_{w})^{\ell} - (r_{w}/r_{b})^{\ell} \right]}, & r_{b} < r \le r_{w}, \end{cases}$$
(80)

and

$$\delta \hat{\phi}^{\ell}(r) = \begin{cases} \delta \hat{\phi}_{I}^{\ell}(r) = \hat{\phi}_{\ell} r^{\ell}, & 0 \le r < r_{b}, \\ \delta \hat{\phi}_{II}^{\ell}(r) = \hat{\phi}_{\ell} r^{\ell}_{b} \frac{\left[(r/r_{w})^{\ell} - (r_{w}/r)^{\ell} \right]}{\left[(r_{b}/r_{w})^{\ell} - (r_{w}/r_{b})^{\ell} \right]}, & r_{b} < r \le r_{w}. \end{cases}$$
(81)

In Eqs. (80) and (81), $\hat{\psi}_{\ell}$ and $\hat{\phi}_{\ell}$ are constant amplitudes and we have enforced the boundary conditions, $\delta \hat{\psi}^{\ell}(r = r_w) = 0 = \delta \hat{\phi}^{\ell}(r = r_w)$ at the perfectly conducting wall at $r = r_w$. We have also enforced continuity of $\delta \hat{\phi}^{\ell}(r)$ and $\delta \hat{\psi}^{\ell}(r)$ at the surface of the beam $(r = r_b)$. The remaining boundary conditions are obtained by integrating Eqs. (78) and (79) from $r_b(1 - \epsilon)$ to $r_b(1 + \epsilon)$ across the surface of the beam at $r = r_b$ and taking the limit $\epsilon \to 0_+$. Operating on Eqs. (78) and (79) with $\int_{r_b(1-\epsilon)}^{r_b(1+\epsilon)} dr r \cdots$ readily gives

$$\left[r\frac{\partial}{\partial r}\delta\hat{\psi}_{II}^{\ell}(r)\right]_{r_{b}(1+\epsilon)} - \left[r\frac{\partial}{\partial r}\delta\hat{\psi}_{I}^{\ell}(r)\right]_{r_{b}(1-\epsilon)} = \frac{\hat{\omega}_{pb}^{2}}{\gamma_{b}^{2}\hat{\nu}_{b}^{2}}\Gamma_{b}^{\ell}(\omega-k_{z}V_{b})\hat{\psi}_{\ell} + \frac{\hat{\omega}_{pe}^{2}}{\hat{\nu}_{e}^{2}}\Gamma_{e}^{\ell}(\omega)\hat{\phi}_{\ell}, \qquad (82)$$

and

$$\left[r\frac{\partial}{\partial r}\delta\hat{\phi}_{II}^{\ell}(r)\right]_{r_{b}(1+\epsilon)} - \left[r\frac{\partial}{\partial r}\delta\hat{\phi}_{I}^{\ell}(r)\right]_{r_{b}(1-\epsilon)} = \frac{\hat{\omega}_{pb}^{2}}{\hat{\nu}_{b}^{2}}\Gamma_{b}^{\ell}(\omega - k_{z}V_{b})\hat{\psi}_{\ell} + \frac{\hat{\omega}_{pe}^{2}}{\hat{\nu}_{e}^{2}}\Gamma_{e}^{\ell}(\omega)\hat{\phi}_{\ell}, \qquad (83)$$

where $\epsilon \to 0_+$. Note that Eqs. (82) and (83) relate the discontinuities in the perturbed radial electric field, $-(\partial/\partial r)\delta\hat{\phi}^{\ell}(r)$, and the perturbed azimuthal magnetic field, $-(\partial/\partial r)\delta\hat{A}_{z}^{\ell}(r)$ [where $\delta\hat{\psi}^{\ell} = \delta\hat{\phi}^{\ell} - \beta_{b}\delta\hat{A}_{z}^{\ell}$], to the perturbed surface charge and current densities at $r = r_{b}$. Substituting Eqs. (80) and (81) into Eqs. (82) and (83), we obtain two coupled equations relating the potential amplitudes $\hat{\psi}_{\ell}$ and $\hat{\phi}_{\ell}$; i.e.,

$$\begin{bmatrix} \frac{2}{1 - (r_b/r_w)^{2\ell}} + \frac{\hat{\omega}_{pb}^2}{\ell\gamma_b^2\hat{\nu}_b^2} \Gamma_b^\ell(\omega - k_z V_b) \end{bmatrix} \hat{\psi}_\ell + \frac{\hat{\omega}_{pe}^2}{\ell\hat{\nu}_e^2} \Gamma_e^\ell(\omega) \hat{\phi}_\ell = 0, \frac{\hat{\omega}_{pb}^2}{\ell\hat{\nu}_b^2} \Gamma_b^\ell(\omega - k_z V_b) \hat{\psi}_\ell + \begin{bmatrix} \frac{2}{1 - (r_b/r_w)^{2\ell}} + \frac{\hat{\omega}_{pe}^2}{\ell\hat{\nu}_e^2} \Gamma_e^\ell(\omega) \end{bmatrix} \hat{\phi}_\ell = 0.$$
(84)

The condition for a nontrivial solution to Eq. (84) with nonzero $\hat{\psi}_{\ell}$ and $\hat{\phi}_{\ell}$ is that the two-by-two determinant of the coefficients of $\hat{\psi}_{\ell}$ and $\hat{\phi}_{\ell}$ vanish. This gives

$$\left[\frac{2}{1-(r_b/r_w)^{2\ell}} + \frac{\hat{\omega}_{pb}^2}{\ell\gamma_b^2\hat{\nu}_b^2}\Gamma_b^\ell(\omega - k_z V_b)\right] \left[\frac{2}{1-(r_b/r_w)^{2\ell}} + \frac{\hat{\omega}_{pe}^2}{\ell\hat{\nu}_e^2}\Gamma_e^\ell(\omega)\right] \\
= \frac{\hat{\omega}_{pe}^2}{\ell\hat{\nu}_e^2}\frac{\hat{\omega}_{pb}^2}{\ell\hat{\nu}_b^2}\Gamma_e^\ell(\omega)\Gamma_b^\ell(\omega - k_z V_b).$$
(85)

Here, the ion and electron susceptibilities, $\Gamma_b^\ell(\omega - k_z V_b)$ and $\Gamma_e^\ell(\omega)$, are defined in Eq. (75) and the (depressed) betatron frequencies, $\hat{\nu}_b$ and $\hat{\nu}_e$, are defined in Eq. (50). Equation (85) is the final form of the fully kinetic dispersion relation, derived from the linearized Vlasov-Maxwell equations for small-amplitude perturbations about the equilibrium distribution functions, $F_b^0(H_{\perp b})$ and $F_e^0(H_{\perp e})$, in Eq. (21), and the corresponding stepfunction density profiles in Eqs. (22) and (23). As such, Eq. (85) can be used to determine the complex oscillation frequency ω over a wide range of system parameters, including beam intensity $(\hat{\omega}_{pb}^2)$, fractional charge neutralization $(f = \hat{n}_e/Z_b \hat{n}_b)$, focusing field strength $(\omega_{\beta b}^{0^2})$, azimuthal mode number (ℓ) , axial wave number (k_z) , etc., subject only to the simplifying assumptions summarized in Sec. II.

In the absence of electrons $(\hat{n}_e = 0 = \hat{\omega}_{pe}^2)$, the dispersion relation (85) reduces to the simple result

$$\frac{2}{1 - (r_b/r_w)^{2\ell}} + \frac{\hat{\omega}_{pb}^2}{\ell \gamma_b^2 \hat{\nu}_b^2} \Gamma_b^\ell(\omega - k_z V_b) = 0.$$
(86)

Equation (86) supports purely stable (Im $\omega = 0$) collective oscillations of the ion beam and reveals a rich harmonic content at frequencies $\omega = \pm \hat{\nu}_b, \pm 2\hat{\nu}_b, \dots, \pm \ell\hat{\nu}_b$.

When background electrons are present $(\hat{n}_e \neq 0)$, however, Eq. (85) supports unstable solutions (Im $\omega > 0$) with instability resulting from the axial streaming ($V_b \neq 0$) of the beam ions through the background electrons.

B. Electron-ion instability for azimuthal mode number $\ell = 1$

We defer an analysis of the dispersion relation (85) for general azimuthal mode number ℓ to a subsequent investigation and focus the present analysis on dipole perturbations with azimuthal mode number $\ell = 1$, corresponding to a simple transverse displacement of the beam ions and background electrons. A brief discussion of the dispersion relation for quadrupole perturbations with mode number $\ell = 2$ is given in Sec. IV C.

For azimuthal mode number $\ell = 1$, it follows from the definitions of the electron and ion susceptibilities in Eq. (75) that

$$\frac{\hat{\omega}_{pb}^{2}}{\hat{\nu}_{b}^{2}}\Gamma_{b}^{1}(\omega - k_{z}V_{b}) = -\frac{\hat{\omega}_{pb}^{2}}{(\omega - k_{z}V_{b})^{2} - \hat{\nu}_{b}^{2}}, \\ \frac{\hat{\omega}_{pe}^{2}}{\hat{\nu}_{e}^{2}}\Gamma_{e}^{1}(\omega) = -\frac{\hat{\omega}_{pe}^{2}}{\omega^{2} - \hat{\nu}_{e}^{2}}.$$
(87)

Here, $\hat{\omega}_{pb}^2 = 4\pi \hat{n}_b Z_b^2 e^2 / \gamma_b m_b$ and $\hat{\omega}_{pe}^2 = 4\pi \hat{n}_e e^2 / m_e$ are the ion and electron plasma frequency-squared, respectively, and the (depressed) betatron frequencies, $\hat{\nu}_b$ and $\hat{\nu}_e$, are defined in Eq. (50). Substituting Eq. (87) into the dispersion relation (85) gives

$$\left[\frac{2}{1-r_b^2/r_w^2} - \frac{\hat{\omega}_{pb}^2/\gamma_b^2}{(\omega-k_z V_b)^2 - \hat{\nu}_b^2}\right] \left[\frac{2}{1-r_b^2/r_w^2} - \frac{\hat{\omega}_{pe}^2}{\omega^2 - \hat{\nu}_e^2}\right] = \frac{\hat{\omega}_{pe}^2}{[\omega^2 - \hat{\nu}_e^2]} \frac{\hat{\omega}_{pb}^2}{[(\omega-k_z V_b)^2 - \hat{\nu}_b^2]}$$
(88)

for $\ell = 1$. We define the electron and ion collective oscillation frequencies, ω_e and ω_b , by

$$\omega_e^2 \equiv \hat{\nu}_e^2 + \frac{1}{2} \,\hat{\omega}_{pe}^2 \left(1 - \frac{r_b^2}{r_w^2}\right) = \omega_{\beta e}^{0^2} + \frac{1}{2} \,\frac{\gamma_b m_b}{Z_b m_e} \,\hat{\omega}_{pb}^2 \left(1 - f \,\frac{r_b^2}{r_w^2}\right),\tag{89}$$

and

$$\omega_b^2 \equiv \hat{\nu}_b^2 + \frac{\hat{\omega}_{pb}^2}{2\gamma_b^2} \left(1 - \frac{r_b^2}{r_w^2} \right) = \omega_{\beta b}^{0^2} + \frac{1}{2} \,\hat{\omega}_{pb}^2 \left(f - \frac{1}{\gamma_b^2} \frac{r_b^2}{r_w^2} \right),\tag{90}$$

where $\hat{\omega}_{pe}^2$ has been expressed as $\hat{\omega}_{pe}^2 = (\gamma_b m_b / Z_b m_e) f \hat{\omega}_{pb}^2$. Substituting Eqs. (89) and (90) into Eq. (88) and rearranging terms, the $\ell = 1$ dispersion relation (88) can be expressed in the equivalent (compact) form

$$[(\omega - k_z V_b)^2 - \omega_b^2][\omega^2 - \omega_e^2] = \omega_f^4, \quad (91)$$

where ω_f is defined by

$$\omega_f^4 = \frac{1}{4} f \left(1 - \frac{r_b^2}{r_w^2} \right)^2 \frac{\gamma_b m_b}{Z_b m_e} \, \hat{\omega}_{pb}^4 \,. \tag{92}$$

In the absence of background electrons (f = 0 and $\omega_f =$ 0), Eq. (91) gives stable collective oscillations of the ion beam with frequency $\omega - k_z V_b = \pm \omega_b$, where ω_b is defined in Eq. (90). For $f \neq 0$, however, the ion and electron terms on the left-hand side of Eq. (91) are coupled by the ω_f^4 term on the right-hand side, leading to one unstable solution with $Im\omega > 0$. The instability is two-stream in nature and results from the directed ion motion with axial velocity V_b through the (stationary) background electrons. Equation (91) is a fourth-order algebraic equation for the complex oscillation frequency ω . Some straightforward analysis shows that there are two stable solutions to Eq. (91) with purely real ω and two complex solutions that are complex conjugates (one is growing with $Im\omega > 0$ and the other is damped with Im $\omega < 0$) for certain ranges of axial wave number k_z . Equation (91) can of course be solved numerically for ω over a wide range of system parameters, including fractional charge (*f*), normalized beam intensity $(\hat{\omega}_{pb}^2/\omega_{\beta b}^{0^2})$, proximity of the conducting wall (r_b/r_w) , etc.

In the interesting application to proton linacs and storage rings, the natural oscillation frequencies, ω_e and ω_b , occurring in Eq. (91) tend to be large in comparison with ω_f , even for fractional charge neutralization f = 1 and moderately large normalized beam intensity $\hat{\omega}_{pb}^2/\omega_{\beta b}^{0^2} \leq 0.5$. In this case, it is found that the unstable branch in Eq. (91) has real frequency and axial wave number (ω, k_z) very closely tuned to the values (ω_0, k_{z0}) defined by

$$\omega_0 \equiv \omega_e, \qquad \omega_0 - k_{z0} V_b \equiv -\omega_b. \tag{93}$$

Here, we consider the electron branch with *positive* frequency, $\omega \simeq +\omega_e$, and the down-shifted ion branch (in the beam frame) with $\omega - k_z V_b \simeq -\omega_b$, which are (unstably) coupled by the ω_f^4 term in Eq. (91). Expressing $\omega = \omega_0 + \delta \omega$ and $k_z = k_{z0} + \delta k_z$, and assuming $|\delta \omega| \ll 2\omega_e$ and $|\delta \omega - \delta k_z V_b| \ll 2\omega_b$, it is straightforward to show that Eq. (91) can be approximated by the quadratic dispersion relation

$$\delta\omega(\delta\omega - \delta k_z V_b) = -\frac{\omega_f^4}{4\omega_e \omega_b} \equiv -\Gamma_0^2. \quad (94)$$

Equation (94) supports an unstable solution with $\text{Im}\delta\omega > 0$ for δk_z in the interval $-2\Gamma_0 < \delta k_z V_b < +2\Gamma_0$. In this range of δk_z , the unstable solution to Eq. (94) is given by

$$\operatorname{Re}\delta\omega = \frac{1}{2}\,\delta k_z V_b, \qquad \operatorname{Im}\delta\omega = \Gamma_0 [1 - (\delta k_z V_b / 2\Gamma_0)^2]^{1/2}. \tag{95}$$

As evident from Eq. (95) and illustrated in Fig. 5, the growth rate Im $\delta \omega$ is a symmetric function of δk_z , achieving a maximum value of Γ_0 for $\delta k_z = 0$ and decreasing to zero for $\delta k_z V_b = \pm 2\Gamma_0$. From Eqs. (89), (90), and (92), the maximum growth rate, $(\text{Im}\delta\omega)_{\text{max}} = \Gamma_0$, is given explicitly by

$$(\mathrm{Im}\delta\omega)_{\mathrm{max}} = \frac{\omega_f^2}{2(\omega_e\omega_b)^{1/2}} = \frac{\frac{1}{4}f^{1/2}(1 - \frac{r_b^2}{r_w^2})(\frac{\gamma_b m_b}{Z_b m_e})^{1/2}\hat{\omega}_{pb}^2}{[\omega_{\beta e}^{0^2} + \frac{1}{2}(\frac{\gamma_b m_b}{Z_b m_e})\hat{\omega}_{pb}^2(1 - f\frac{r_b^2}{r_w^2})]^{1/4}[\omega_{\beta b}^{0^2} + \frac{1}{2}\hat{\omega}_{pb}^2(f - \frac{1}{\gamma_b^2}\frac{r_b^2}{r_w^2})]^{1/4}}.$$
(96)

Equation (96) can be applied over a wide range of system Setting $\omega_{\beta e}^0 = 0$ and $r_b/r_w \to 0$ in Eq. (96) gives parameters subject to the assumptions $|\delta \omega| \ll 2\omega_b, 2\omega_e$, or, equivalently,

$$\frac{1}{16}\,\omega_f^4 \ll \omega_b^3 \omega_e, \omega_b \omega_e^3. \tag{97}$$

Several points are noteworthy from Eq. (96). First, the growth rate increases with increasing fractional charge neutralization (f) and increasing normalized ion beam intensity $(\hat{\omega}_{pb}^2/\omega_{\beta b}^{0^2})$. Second, the growth rate decreases when the conducting wall is in close proximity to the beam (larger values of r_b/r_w). Third, there is no threshold value of f for the onset of instability, which is likely a consequence of the fact that there is no spread in (depressed) betatron frequencies for the step-function density profiles in Eqs. (22) and (23) and the corresponding monoenergetic ion and electron distributions in Eq. (21) considered in this section. Finally, the linearized Vlasov equations (30) and (31), and therefore the resulting dispersion relation (88), neglect the effects of Landau damping [44] associated with an axial velocity spread in the beam ions or background electron population. The expression for $(\text{Im}\delta\omega)_{\text{max}}$ in Eq. (96) simplifies further for the case of negligible applied focusing force on the electrons $(\omega_{\beta e}^0 = 0)$ and large conducting wall radius $(r_w \gg r_b)$.

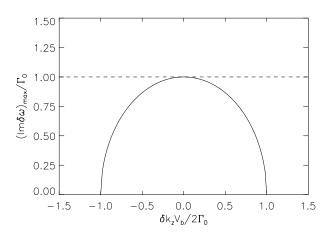


FIG. 5. Plot of normalized growth rate $(\text{Im}\delta\omega)/\Gamma_0$ versus normalized axial wave number $\delta k_z V_b/2\Gamma_0$ calculated from Eq. (95).

$$\frac{(\mathrm{Im}\delta\omega)_{\max}}{\omega_{\beta b}^{0}} = \frac{1}{2^{7/4}} \frac{f^{1/2} (\gamma_{b} m_{b}/Z_{b} m_{e})^{1/4} (\hat{\omega}_{pb}^{2}/\omega_{\beta b}^{0^{2}})^{3/4}}{[1 + (f/2)\hat{\omega}_{pb}^{2}/\omega_{\beta b}^{0^{2}}]^{1/4}}.$$
(98)

For example, for a proton beam $(Z_b = 1, m_b/m_e =$ 1836) with relativistic mass factor $\gamma_b = 1.85$, a moderate value of normalized beam intensity $\hat{\omega}_{pb}^2 / \omega_{\beta b}^{0^2} = 0.1$, and fractional charge neutralization f = 0.1, Eq. (98) gives $(\text{Im}\delta\omega)_{\text{max}} = 0.127\omega_{\beta b}^0$, corresponding to a particularly virulent growth rate for the e-p instability. For this choice of system parameters, the central oscillation frequency and wave number calculated from Eq. (93) are $\omega_0 =$

13.03 $\omega_{\beta b}^{0}$ and $k_{z0}V_{b} = 14.03\omega_{\beta b}^{0}$. For completeness, shown in Fig. 6 is a plot of normalized growth rate $(\text{Im}\delta\omega)_{\text{max}}/\omega_{\beta b}^{0}$ versus normalized beam intensity $\hat{\omega}_{pb}^2/\omega_{\beta b}^{0^2}$ calculated from Eq. (96) for the choice of system parameters $\omega_{\beta e}^0 = 0$, $\gamma_b = 1.85$, $m_b/m_e = 1836$, $r_b/r_w = 0.5$, and several values of fractional charge neutralization corresponding to f = 0.1, 0.3, 0.6, and 0.9. Note that $(Im \delta \omega)_{max}$ increases with increasing beam intensity and increasing charge neutralization, as expected.

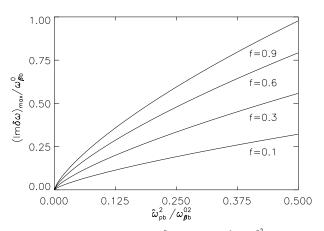


FIG. 6. Plot of $(\text{Im}\delta\omega)_{\text{max}}/\omega_{\beta b}^0$ versus $\hat{\omega}_{pb}^2/\omega_{\beta b}^{0^2}$ calculated from Eq. (96) for $\omega_{\beta e}^0 = 0$, $\gamma_b = 1.85$, $Z_b = 1$, $m_b/m_e = 1836$, $r_b/r_w = 0.5$, and several values of fractional charge neutralization corresponding to f = 0.1, 0.3, 0.6, and 0.9.

While the beam distribution function in the PSR experiment [31-35] has a (small) energy spread, and is not modeled well by the monoenergetic distribution in Eq. (21), it is nonetheless instructive to apply the stability results obtained in Eqs. (94) and (96) to characteristic parameters in PSR. An instability, believed to be caused by trapped electrons in the proton beam, has been observed in PSR [31-35] for coasting beams at currents exceeding $I_b = 2.23$ A. If we take illustrative parameters for PSR to be $I_b = \pi \hat{n}_b r_b^2 e \beta_b c = 2.23 \text{ A}, \ \gamma_b = 1.85, \ \beta_b = 0.84, \ f = 0.02, \ r_b = 2 \text{ cm}, \ r_w = 5 \text{ cm}, \ \omega_{\beta e}^0 = 0, \ \text{and} \ \omega_{\beta b}^0 = 4.05 \times 10^7 \text{ s}^{-1}, \ \text{then} \ \hat{n}_b = 4.4 \times 10^7 \text{ cm}^{-3}$ and $\hat{\omega}_{pb}^{2}/\omega_{\beta b}^{02} = 0.025$. Substituting into Eq. (96) gives a predicted maximum growth rate $(Im\delta\omega)_{max} = 6.9 \times$ 10^5 s^{-1} for step-function density profiles. On the other hand, the observed growth rate in PSR at a beam current of $I_b = 2.23$ A is in the range of 3×10^4 s⁻¹. The discrepancy between theory and experiment is likely due to the reduction in growth rate caused by a spread in depressed betatron frequencies [see, e.g., Ref. [28] and Sec. V], an effect which is *not* incorporated in the monoenergetic distributions in Eq. (21).

The quadratic approximation to the dispersion relation given in Eq. (94) is valid for the moderately high beam intensities $(\hat{\omega}_{pb}^2/\omega_{\beta b}^{0^2})$ envisioned in the proton linacs and storage rings for tritium production and spallation neutron sources [51]. For heavy ion fusion applications [6,7], however, the beam emittance, which is proportional to $\hat{T}_{\perp b}$ in Eq. (26), is very low and the normalized beam intensity is such that $\hat{\omega}_{pb}^2/2\gamma_b^2\omega_{\beta b}^{0^2}$ can approach unity in the absence of background electrons (f = 0). This is evident from the equilibrium force constraint for the ions in Eq. (26), where, for f = 0 and $2\hat{T}_{\perp b}/\gamma_b m_b r_b^2 \omega_{\beta b}^{0^2} \ll 1$, it follows that $\hat{\omega}_{pb}^2/2\gamma_b^2 \omega_{\beta b}^{0^2} \rightarrow 1$. At such high beam intensities, it follows that it is necessary to solve the full quartic dispersion relation (91) for the complex oscillation frequency ω . Typical numerical results obtained from Eq. (91) are illustrated in Fig. 7. Here, $(\text{Im}\omega)/\omega^0_{\beta b}$ and $(\text{Re}\omega - \omega_e)/\omega_{\beta b}^0$ are plotted versus $(k_z - k_{z0})V_b/\omega_{\beta b}^0$ for several values of $\hat{\omega}_{pb}^2 / \omega_{\beta b}^{0^2}$ ranging from 0.1 to 2.0. Other system parameters in Fig. 7 correspond to $Z_b =$ 1, mass number $A = m_b/m_p = 200$, $(\gamma_b - 1)m_bc^2 =$ 10 GeV, $r_b/r_w = 0.5$, f = 0.1, and $\omega_{\beta e}^0 = 0$. For sufficiently small values of $\hat{\omega}_{pb}^2/\omega_{\beta b}^{0^2}$, the numerical results obtained in Fig. 7 from the full quartic dispersion relation (91) are in excellent agreement with the approximate quadratic dispersion relation in Eq. (94). On the other hand, at very high beam intensity with $\hat{\omega}_{pb}^2 / \omega_{\beta b}^{0^2} =$ 2, say, it is evident from Fig. 7 that the growth rate $\mathrm{Im}\omega/\omega_{\beta b}^{0}$ has very large bandwidth and becomes significantly skewed about $k_z = k_{z0}$ [in contrast with the symmetric results obtained from the quadratic approximation in Eq. (95)]. It is also striking from Fig. 7 that the instability growth rate can be large for the very high beam

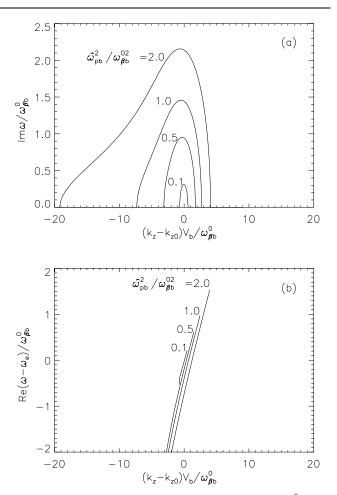


FIG. 7. Plots of (a) normalized growth rate $\text{Im}\omega/\omega_{\beta b}^{0}$ and (b) normalized real frequency $(\text{Re}\omega - \omega_{e})/\omega_{\beta b}^{0}$ versus shifted axial wave number $(k_{z} - k_{z0})V_{b}/\omega_{\beta b}^{0}$ obtained numerically from the full dispersion relation (91) for the unstable branch with positive real frequency. System parameters correspond to $Z_{b} = 1$, $m_{b}/m_{p} = 200$, $(\gamma_{b} - 1)m_{b}c^{2} = 10$ GeV, $r_{b}/r_{w} =$ 0.5, f = 0.1, and $\omega_{\beta e}^{0} = 0$. Curves are shown for several values of normalized beam intensity $\hat{\omega}_{pb}^{2}/\omega_{\beta b}^{02}$ ranging from 0.1 to 2.0.

intensities of interest for heavy ion fusion. For example, $(\text{Im}\omega)_{\text{max}} = 2.15\omega_{\beta b}^{0}$ for $\hat{\omega}_{pb}^{2}/\omega_{\beta b}^{0^{2}} = 2$ in Fig. 7.

In concluding Sec. IV B, it is important to recognize that the dispersion relation (85) has been derived under the assumptions [Eq. (8)] of long-wavelength, high-frequency perturbations satisfying $k_z^2 r_b^2 \ll 1$, $|\omega/k_z - V_b| \gg v_{T_{bz}}$, and $|\omega/k_z| \gg v_{T_{ez}}$, which allowed us to neglect kinetic effects (such as Landau damping) in the *z* direction [44]. Here, $v_{T_{bz}} = (2T_{bz}/\gamma_b m_b)^{1/2}$ and $v_{T_{ez}} = (2T_{ez}/m_e)^{1/2}$ are the characteristic axial thermal speeds of the beam ions and background electrons, respectively. For mode number $\ell = 1$, we estimate $\omega \approx \omega_0 = \omega_e$ and $k_z \approx k_{z0} = V_b^{-1}(\omega_e + \omega_b)$ [see Eq. (93)] and make use of Eqs. (26) and (50) to express $r_b^2 = 2T_{\perp b}/\gamma_b m_b \hat{v}_b^2 = v_{T_{b\perp}}^2/\hat{v}_b^2$. The inequalities in Eq. (8) can then be

expressed as

$$v_{T_{b\perp}}^2 \ll V_b^2 \frac{\hat{\nu}_b^2}{(\omega_e + \omega_b)^2}, \qquad v_{T_{bz}}^2 \ll V_b^2 \frac{\omega_b^2}{(\omega_e + \omega_b)^2},$$

$$v_{T_{ez}}^2 \ll V_b^2 \frac{\omega_e^2}{(\omega_e + \omega_b)^2},$$
(99)

where $\hat{\nu}_b$, ω_b , and ω_e are defined in Eqs. (50), (89), and (90). Equation (99) clearly requires that the directed axial velocity V_b be large in comparison with the thermal speeds $v_{T_{b\perp}}$, $v_{T_{bz}}$, and $v_{T_{ez}}$. Moreover, the first two inequalities in Eq. (99) are the most difficult to satisfy because ω_e is typically larger than ω_b and $\hat{\nu}_b$.

C. Dispersion relation for azimuthal mode number $\ell = 2$

Detailed analysis of the kinetic dispersion relation (85) for perturbations with azimuthal mode numbers $\ell \ge 2$ will be the subject of a future investigation. For present purposes, we briefly summarize here properties of the dispersion for quadrupole perturbations with $\ell = 2$. For $\ell = 2$, Eq. (75) gives for the ion and electron susceptibilities

$$\Gamma_b^2(\omega - k_z V_b) = -\frac{\hat{\nu}_b^2}{(\omega - k_z V_b)^2 - (2\hat{\nu}_b)^2}, \qquad \Gamma_e^2(\omega) = -\frac{\hat{\nu}_e^2}{\omega^2 - (2\hat{\nu}_e)^2}.$$
(100)

Substituting Eq. (100) into Eq. (85), we obtain for $\ell = 2$

$$\begin{bmatrix} \frac{2}{1 - r_b^4/r_w^4} - \frac{\hat{\omega}_{pb}^2/2\gamma_b^2}{(\omega - k_z V_b)^2 - (2\hat{\nu}_b)^2} \end{bmatrix} \begin{bmatrix} \frac{2}{1 - r_b^4/r_w^4} - \frac{\hat{\omega}_{pe}^2/2}{\omega^2 - (2\hat{\nu}_e)^2} \end{bmatrix} \\ = \frac{\hat{\omega}_{pe}^2/2}{[\omega^2 - (2\hat{\nu}_e)^2]} \frac{\hat{\omega}_{pb}^2/2}{[(\omega - k_z V_b)^2 - (2\hat{\nu}_b)^2]}.$$
 (101)

Equation (101) is similar in form to Eq. (88) (for $\ell = 1$), but the particle resonances in the denominators in Eq. (101) (for $\ell = 2$) occur at the *second* harmonics of $\hat{\nu}_b$ and $\hat{\nu}_e$, i.e., at $\omega - k_z V_b = \pm 2\hat{\nu}_b$ and $\omega = \pm 2\hat{\nu}_e$. Expressing $\hat{\omega}_{pe}^2 = (\gamma_b m_b/Z_b m_e) f \hat{\omega}_{pb}^2$, where $f = \hat{n}_e/Z_b \hat{n}_b$, the $\ell = 2$ dispersion relation (101) can be rewritten in the form

$$\left\{ (\omega - k_z V_b)^2 - \left[(2\hat{\nu}_b)^2 + \frac{\hat{\omega}_{pb}^2}{4\gamma_b^2} \left(1 - \frac{r_b^4}{r_w^4} \right) \right] \right\} \left\{ \omega^2 - \left[(2\hat{\nu}_e)^2 + \frac{1}{4} \frac{\gamma_b m_b}{Z_b m_e} f \hat{\omega}_{pb}^2 \left(1 - \frac{r_b^4}{r_w^4} \right) \right] \right\} = \frac{1}{16} \left(1 - \frac{r_b^4}{r_w^4} \right)^2 \frac{\gamma_b m_b}{Z_b m_e} f \hat{\omega}_{pb}^4 .$$
(102)

Comparing Eq. (102) with Eq. (91), it is clear that the $\ell = 2$ dispersion relation (102) is identical in form to the $\ell = 1$ dispersion relation (91), with simple redefinitions of the frequencies ω_b , ω_e , and ω_f . Therefore, for $f \neq 0$, Eq. (102) always has one unstable solution with Im $\omega > 0$ for certain ranges of k_z , and the analysis developed in Sec. IV B for $\ell = 1$ can also be applied to Eq. (102) for azimuthal mode number $\ell = 2$. Without presenting algebraic details, for specified values of f, $\hat{\omega}_{pb}^2/\omega_{\beta b}^{0^2}$, γ_b , etc., the $\ell = 2$ growth rate calculated from Eq. (102) is smaller than the $\ell = 1$ growth rate calculated from Eq. (102) is maller than the $\ell = 1$ growth rate calculated from Eq. (102). For example, the quadratic dispersion relation estimate, $(\text{Im}\delta\omega)_{\text{max}} = \omega_f^2/2(\omega_e\omega_b)^{1/2}$, gives a smaller growth rate for $\ell = 2$, using the new definitions for ω_b , ω_e , and ω_f . In this regard, the $\ell = 1$ mode is the most "dangerous" mode because it has the largest growth rate.

V. EFFECTS OF A SPREAD IN BETATRON FREQUENCIES

The general kinetic eigenvalue equations (40)-(43) developed in Sec. III can be applied to electrostatic pertur-

054401-19

bations about a wide range of nonmonoenergetic equilibrium distribution functions, $F_b^0(H_{\perp b})$ and $F_e^0(H_{\perp e})$, and corresponding self-consistent equilibrium density profiles, $n_b^0(r)$ and $n_e^0(r)$, that vary continuously with radial coordinate r. A detailed, self-consistent stability analysis based on Eqs. (40)–(43) for continuously varying equilibrium profiles is beyond the scope of the present article and will be the subject of a future investigation. For present purposes, based on the insights gained in Secs. III C and IV and the Appendix, we summarize the results of a simple *model* that illustrates semiquantitatively the stabilizing influence [28] that a (weak) density nonuniformity and the corresponding spread in betatron frequencies can have on stability behavior.

The model assumes overlapping ion and electron density profiles with parabolic profile shape specified by Eq. (60) for the ion density profile $n_b^0(r)$, and electron density profile specified by $n_e^0(r) = Z_b f n_b^0(r)$, where f = const is the fractional charge neutralization. The model further makes the *ansatz* that the dispersion relation (considered here for azimuthal mode number $\ell = 1$) has similar form to Eq. (85), obtained by making the susceptibility replacements [see Eq. (87)]

$$\frac{\hat{\omega}_{pb}^{2}}{\hat{\nu}_{b}^{2}} \Gamma_{b}^{1}(\omega - k_{z}V_{b}) \rightarrow \chi_{b}(\omega - k_{z}V_{b}) \equiv -\frac{2}{r_{b}^{2}} \int_{0}^{r_{b}} \frac{dr \, r \, \omega_{pb}^{2}(r)}{(\omega - k_{z}V_{b})^{2} - \nu_{b}^{2}(r)},$$

$$\frac{\hat{\omega}_{pe}^{2}}{\hat{\nu}_{e}^{2}} \Gamma_{e}^{1}(\omega) \rightarrow \chi_{e}(\omega) \equiv -\frac{2}{r_{b}^{2}} \int_{0}^{r_{b}} \frac{dr \, r \, \omega_{pe}^{2}(r)}{\omega^{2} - \nu_{e}^{2}(r)}.$$
(103)

This model implicitly assumes, for weak spatial nonuniformity with $\epsilon \ll 1$, that the eigenfunctions $\delta \hat{\psi}^{\ell}(r)$ and $\delta \hat{\phi}^{\ell}(r)$ have (approximately) the same radial dependence [Eqs. (80) and (81)] as obtained for the case of step-function density profiles in Sec. IV. In Eq. (103), $\omega_{pj}^2(r) = \hat{\omega}_{pj}^2(1 - \epsilon r^2/r_b^2)$ for j = b, e, and we make use of the radial orbit equation (62) to express

$$\nu_b^2(r) = \hat{\nu}_b^2 \left(1 - \frac{1}{2} \eta_b \frac{r^2}{r_b^2} \right),$$

$$\nu_e^2(r) = \hat{\nu}_e^2 \left(1 - \frac{1}{2} \eta_e \frac{r^2}{r_b^2} \right).$$
(104)

In Eq. (104), η_b and η_e are both proportional to the inhomogeneity parameter ϵ and are defined in Eqs. (65) and (63), respectively. Moreover, $\hat{\nu}_b$ and $\hat{\nu}_e$ are the (constant) orbital oscillation frequencies defined in Eq. (50) for $\epsilon = 0$. It follows trivially for $\epsilon = 0$ that Eq. (103) reduces exactly to the susceptibility expressions in Eq. (87), obtained for step-function density profiles. For $\epsilon \neq 0$, however, Eq. (103) incorporates the effects of spatial nonuniformity in the equilibrium density profiles and the corresponding spreads in betatron oscillation frequencies, at least in the context of the present simple model.

Some straightforward algebraic manipulation shows that the *r* integrations in Eq. (103) can be carried out exactly for ϵ in the interval $0 \le \epsilon \le 1$ to give

$$\chi_{b}(\omega - k_{z}V_{b}) = \frac{2\hat{\omega}_{pb}^{2}}{\eta_{b}\hat{\nu}_{b}^{2}} \left\{ \boldsymbol{\epsilon} - \left[1 + \frac{2\boldsymbol{\epsilon}}{\eta_{b}\hat{\nu}_{b}^{2}} \left[(\omega - k_{z}V_{b})^{2} - \hat{\nu}_{b}^{2} \right] \ln \left(1 + \frac{1}{2} \eta_{b} \frac{\hat{\nu}_{b}^{2}}{(\omega - k_{z}V_{b})^{2} - \hat{\nu}_{b}^{2}} \right) \right\},$$

$$\chi_{e}(\omega) = \frac{2\hat{\omega}_{pe}^{2}}{\eta_{e}\hat{\nu}_{e}^{2}} \left\{ \boldsymbol{\epsilon} - \left[1 + \frac{2\boldsymbol{\epsilon}}{\eta_{e}\hat{\nu}_{e}^{2}} (\omega^{2} - \hat{\nu}_{e}^{2}) \right] \ln \left(1 + \frac{1}{2} \eta_{e} \frac{\hat{\nu}_{e}^{2}}{\omega^{2} - \hat{\nu}_{e}^{2}} \right) \right\}.$$
(105)

For present purposes, we limit the analysis of Eq. (105) and the corresponding dispersion relation to the case of weak spatial nonuniformity with ϵ , η_b , and $\eta_e \ll 1$. Taylor expanding Eq. (105) gives to first order in ϵ

$$\chi_{b}(\omega - k_{z}V_{b}) = -\frac{\hat{\omega}_{pb}^{2}}{(\omega - k_{z}V_{b})^{2} - \hat{\nu}_{b}^{2}} \times [1 - \epsilon \alpha_{b}(\omega - k_{z}V_{b})], \quad (106)$$
$$\chi_{e}(\omega) = -\frac{\hat{\omega}_{pe}^{2}}{\omega^{2} - \hat{\nu}_{e}^{2}} [1 - \epsilon \alpha_{e}(\omega)],$$

where α_b and α_e are defined by

$$\alpha_{b}(\omega - k_{z}V_{b}) = \frac{1}{2} + \frac{1}{4} \frac{\eta_{b}}{\epsilon} \frac{\hat{\nu}_{b}^{2}}{(\omega - k_{z}V_{b})^{2} - \hat{\nu}_{b}^{2}},$$

$$\alpha_{e}(\omega) = \frac{1}{2} + \frac{1}{4} \frac{\eta_{e}}{\epsilon} \frac{\hat{\nu}_{e}^{2}}{\omega^{2} - \hat{\nu}_{e}^{2}}.$$
 (107)

Here, η_b/ϵ and η_e/ϵ are defined in terms of $\hat{\omega}_{pb}^2$, $\omega_{\beta b}^{0^2}$, etc., in Eqs. (65) and (63), respectively. As expected, Eq. (106) reduces exactly to the susceptibility expressions in Eq. (87) in the limit of step-function density profiles with $\epsilon = 0$.

We substitute Eqs. (103) and (106) into Eq. (85) for azimuthal mode number $\ell = 1$. Rearranging terms, this gives the dispersion relation

$$[(\omega - k_z V_b)^2 - \omega_b^2 + \Delta \omega_b^2] [\omega^2 - \omega_e^2 + \Delta \omega_e^2]$$

= $\omega_f^4 (1 - \epsilon \alpha_e) (1 - \epsilon \alpha_b)$, (108)

where ω_e^2 , ω_b^2 , and ω_f^4 are defined exactly as in Eqs. (89), (90), and (92) in Sec. IV, and the inhomogeneity-induced frequency spreads, $\Delta \omega_b^2$ and $\Delta \omega_e^2$, are defined by

$$\Delta \omega_b^2 = \frac{1}{2} \epsilon \alpha_b \left(1 - \frac{r_b^2}{r_w^2} \right) \frac{\hat{\omega}_{pb}^2}{\gamma_b^2},$$

$$\Delta \omega_e^2 = \frac{1}{2} \epsilon \alpha_e \left(1 - \frac{r_b^2}{r_w^2} \right) \frac{\gamma_b m_b}{Z_b m_e} f \hat{\omega}_{pb}^2,$$
(109)

Here, $\hat{\omega}_{pb}^2 = 4\pi \hat{n}_b Z_b^2 e^2 / \gamma_b m_b$, and use has been made of $\hat{\omega}_{pe}^2 = (\gamma_b m_b / Z_b m_e) f \hat{\omega}_{pb}^2$. In Eq. (108), the frequency spreads $\Delta \omega_b^2$ and $\Delta \omega_e^2$ are treated as small for $\epsilon \ll 1$ and, similar to Sec. IV B, the dispersion relation is analyzed for moderate values of normalized beam intensity $\hat{\omega}_{pb}^2 / \omega_{pb}^{0^2}$. In this case, a quadratic approximation to Eq. (108) is valid in which the frequency and wave number (ω, k_z) of the unstable branch are very closely tuned to the values $\omega_0 = \omega_e$ and $\omega_0 - k_{z0}V_b = -\omega_b$ defined in Eq. (93). Expressing $\omega = \omega_0 + \delta \omega$ and $k_z = k_{z0} + \delta k_z$, and paralleling the analysis in Sec. IV B, Eq. (108) reduces to the approximate form

$$\left(\delta \omega + \frac{\Delta \omega_e^{0^2}}{2\omega_e} \right) \left(\delta \omega - \delta k_z V_b - \frac{\Delta \omega_b^{0^2}}{2\omega_b} \right)$$

= $-\frac{\omega_f^4}{4\omega_e \omega_b} (1 - \epsilon \alpha_e^0) (1 - \epsilon \alpha_b^0).$ (110)

054401-20

Here, $\Delta \omega_e^{0^2}$ and $\Delta \omega_b^{0^2}$ are defined by

$$\Delta\omega_{b}^{0^{2}} = \frac{1}{2} \epsilon \alpha_{b}^{0} \left(1 - \frac{r_{b}^{2}}{r_{w}^{2}} \right) \frac{\hat{\omega}_{pb}^{2}}{\gamma_{b}^{2}}, \qquad \Delta\omega_{e}^{0^{2}} = \frac{1}{2} \epsilon \alpha_{e}^{0} \left(1 - \frac{r_{b}^{2}}{r_{w}^{2}} \right) \frac{\gamma_{b} m_{b}}{Z_{b} m_{e}} f \hat{\omega}_{pb}^{2}, \tag{111}$$

where the coefficients α_b^0 and α_e^0 are defined by $\alpha_b^0 \equiv \alpha_b(\omega_0 - k_{z0}V_b)$ and $\alpha_e^0 \equiv \alpha_e(\omega_0)$, i.e.,

$$\alpha_b^0 = \frac{1}{2} + \frac{1}{4} \frac{\eta_b}{\epsilon} \frac{\hat{\nu}_b^2}{(\omega_0 - k_{z0}V_b)^2 - \hat{\nu}_b^2} = \frac{1}{2} + \frac{3}{16} \frac{\gamma_b^2(1/\gamma_b^2 - f)}{(1 - r_b^2/r_w^2)},$$

$$\alpha_e^0 = \frac{1}{2} + \frac{1}{4} \frac{\eta_e}{\epsilon} \frac{\hat{\nu}_e^2}{\omega_0^2 - \hat{\nu}_e^2} = \frac{1}{2} + \frac{3}{16} \frac{(1 - f)}{f(1 - r_b^2/r_w^2)}.$$
(112)

In obtaining Eq. (112), we have made use of Eqs. (63) and (65) to eliminate η_e/ϵ and η_b/ϵ in terms of $\hat{\omega}_{pb}^2$, $\omega_{\beta b}^{0^2}$, etc., and also made use of Eqs. (89), (90), and (93) to express $\omega_0^2 - \hat{\nu}_e^2 = (\hat{\omega}_{pe}^2/2)(1 - r_b^2/r_w^2)$ and $(\omega_0 - k_{z0}V_b)^2 - \hat{\nu}_b^2 = (\hat{\omega}_{pb}^2/2\gamma_b^2)(1 - r_b^2/r_w^2)$.

The quadratic dispersion relation (110) of course reduces exactly to Eq. (94) for the case of uniform step-function density profiles with $\epsilon = 0$. In this case, as discussed in Sec. IV B, there is no threshold in $\hat{\omega}_{pb}^2$ and f for the onset of instability. The situation is different when $\epsilon \neq 0$ and the (small) frequency spreads $\Delta \omega_b^{0^2}$ and $\Delta \omega_e^{0^2}$ defined in Eq. (111) are nonzero. A straightforward analysis of Eq. (110) for $\delta k_z = 0$ shows that the necessary and sufficient condition for instability (existence of a solution with Im $\delta \omega > 0$) is given by

$$\frac{1}{4} \frac{\omega_f^4}{\omega_e \omega_b} > \left(\frac{\Delta \omega_b^{0^2}}{2\omega_b} + \frac{\Delta \omega_e^{0^2}}{2\omega_e}\right)^2.$$
(113)

Here, we have approximated $(1 - \epsilon \alpha_e^0)(1 - \epsilon \alpha_b^0) \approx$ 1 to good accuracy on the left-hand side of Eq. (113). Whenever the frequency spread is sufficiently large that the inequality in Eq. (113) is violated, the system is stable with $\text{Im}\delta\omega = 0$. Making use of the definitions of ω_f^4 , $\Delta \omega_b^{0^2}$, and $\Delta \omega_e^{0^2}$ in Eqs. (92) and (111), the necessary and sufficient condition for instability in Eq. (113) can be expressed in the equivalent form

$$\frac{1}{4} f \frac{\gamma_b m_b}{Z_b m_e} \omega_e \omega_b > \epsilon^2 \left(\frac{\alpha_b^0}{\gamma_b^2} \omega_e + \alpha_e^0 \frac{\gamma_b m_b}{Z_b m_e} f \omega_b \right)^2,$$
(114)

where ω_e , ω_b , α_e^0 , and α_b^0 are defined in Eqs. (89), (90), and (112).

Equation (114) leads to a threshold in beam intensity for the onset of the two-stream instability. To illustrate this point, we consider the case where $\omega_{\beta e}^0 = 0$ and $r_w/r_b \rightarrow \infty$. Equations (89), (90), and (112) then give

$$\omega_e = \frac{1}{\sqrt{2}} \left(\frac{\gamma_b m_b}{Z_b m_e} \right)^{1/2} \hat{\omega}_{pb}, \quad \omega_b = \omega_{\beta b}^0 \left(1 + \frac{1}{2} f \frac{\hat{\omega}_{pb}^2}{\omega_{\beta b}^{0^2}} \right)^{1/2}, \quad \alpha_b^0 = \frac{11}{16} - \frac{3}{16} f \gamma_b^2, \quad f \alpha_e^0 = \frac{5}{16} f + \frac{3}{16}.$$
(115)

Making use of Eq. (115) in Eq. (114), the necessary and sufficient condition for the onset of instability can be expressed as

$$\frac{1}{4} \frac{f\hat{\omega}_{pb}/\omega_{\beta b}^{0}}{(1+f\hat{\omega}_{pb}^{2}/2\omega_{\beta b}^{0^{2}})^{1/2}} > \epsilon^{2} \left(\frac{2\gamma_{b}m_{b}}{Z_{b}m_{e}}\right)^{1/2} \left[\frac{\alpha_{b}^{0}}{\gamma_{b}^{2}} \left(\frac{Z_{b}m_{e}}{2\gamma_{b}m_{b}}\right)^{1/2} \frac{\hat{\omega}_{pb}/\omega_{\beta b}^{0}}{(1+f\hat{\omega}_{pb}^{2}/2\omega_{\beta b}^{0^{2}})^{1/2}} + f\alpha_{e}^{0}\right]^{2}.$$
 (116)

The ion term proportional to $\alpha_b^0 (m_e/m_b)^{1/2}$ on the righthand side of Eq. (116) is small in comparison with the electron term $(f \alpha_e^0)$ in the parameter regimes of practical interest. Therefore, making use of $f \alpha_e^0 =$ 3/16 + (5/16)f, Eq. (116) reduces to

$$\frac{f\hat{\omega}_{pb}/\omega_{\beta b}^{0}}{(1+f\hat{\omega}_{pb}^{2}/2\omega_{\beta b}^{0^{2}})^{1/2}} > \epsilon^{2} \left(\frac{2\gamma_{b}m_{b}}{Z_{b}m_{e}}\right)^{1/2} \left(\frac{3}{8} + \frac{5}{8}f\right)^{2}.$$
(117)

The derivation of the quadratic dispersion relation (110) and therefore the instability threshold condition in Eq. (117) have assumed weak spatial nonuniformity with $\epsilon \ll 1$ and moderate values of beam intensity with $\hat{\omega}_{pb}^2 / \omega_{\beta b}^{0^2} \lesssim 0.5$, say (see discussion in Sec. IV B).

As a simple example, we consider Eq. (117) for inhomogeneity parameter $\epsilon = 0.075$ and protons with $\gamma_b = 1.85$, $Z_b = 1$, and $m_b/m_e = 1836$. Equation (117) then reduces to

$$\frac{f\hat{\omega}_{pb}/\omega_{\beta b}^{0}}{(1+f\hat{\omega}_{pb}^{2}/2\omega_{\beta b}^{0^{2}})^{1/2}} > 0.065 \left(1+\frac{5}{3}f\right)^{2}.$$
 (118)

If, for example, the fractional charge neutralization by the background electrons is f = 0.2, then Eq. (118) gives $\hat{\omega}_{pb}^2/\omega_{\beta b}^{0^2} > 0.34$ as the threshold in beam intensity for the onset of instability. If f < 0.2, then the threshold is larger, and if f > 0.2, the threshold is smaller. For example, for full charge neutralization with f = 1,

Eq. (118) gives $\hat{\omega}_{pb}^2 / \omega_{\beta b}^{0^2} > 0.24$ as the threshold for the onset of instability.

To briefly summarize, the present simple model provides semiquantitative evidence that a spread in betatron frequencies (particularly for the electrons) induced by spatial nonuniformity in the density profiles has a stabilizing influence on the two-stream instability, leading to a threshold for the onset of instability. It should be reiterated, however, that a fully self-consistent treatment of electrostatic stability properties for nonmonoenergetic distributions with continuously varying equilibrium profiles should be based on the kinetic eigenvalue equations (40)-(43) derived in Sec. III.

VI. CONCLUSIONS

The present analysis made use of the Vlasov-Maxwell equations to develop a fully kinetic description of the electrostatic, electron-ion two-stream instability driven by the directed axial motion of a high-intensity ion beam propagating through a stationary population of background electrons. The basic assumptions, theoretical model, and examples of self-consistent equilibrium solutions for a continuous ion beam-electron plasma system were discussed in Sec. II. In Sec. III, the linearized Vlasov-Maxwell equations were formally integrated using the method of characteristics and the properties of the ion and electron orbits in the applied field plus equilibrium self-field configuration were discussed, both for the case of overlapping step-function ion and electron density profiles, corresponding to monoenergetic beam ions and monoenergetic electrons, and for the case where the equilibrium density profiles have a continuous variation with radius r, corresponding to a spread in (depressed) betatron frequencies. The necessary orbit integrals were evaluated in closed analytical form in Sec. IV for the case of stepfunction ion and electron density profiles, leading to a kinetic dispersion relation which is valid for arbitrary normalized beam intensity $\hat{\omega}_{pb}^2/\omega_{\beta b}^{0^2}$, fractional charge neutralization f, and azimuthal mode number ℓ . The resulting dispersion relation was analyzed in detail for the case of azimuthal mode number $\ell = 1$, which corresponds to the strongest instability (largest growth rate). As a general remark, the instability growth rate is found to increase with increasing beam intensity $\hat{\omega}_{pb}^2/\omega_{\beta b}^{0^2}$ and increasing fractional charge neutralization f, and decrease with increasing proximity of the conducting wall r_{h}/r_{w} . For monoenergetic ions and electrons and the corresponding step-function density profiles considered in Sec. IV, a key result is that there is no threshold in beam intensity or fractional charge neutralization for the onset of instability. Finally, for the case of continuously varying density profiles with parabolic profile shape, in Sec. V we made use of a simple model to obtain a semiguantitative estimate of the effects of the corresponding spread in (depressed) betatron frequency on stability behavior,

including an estimate of the instability threshold for the case of weak density nonuniformity. As expected, it is the spread in the electron oscillation frequency that has the largest stabilizing influence.

In conclusion, we reiterate that the kinetic eigenvalue equations (40)-(43) can be applied to electrostatic perturbations about a wide range of nonmonoenergetic equilibrium distribution functions, $F_b^0(H_{\perp b})$ and $F_e^0(H_{\perp e})$, and corresponding equilibrium density profiles, $n_b^0(r)$ and $n_e^0(r)$, that vary continuously with radial coordinate r. In future investigations, we will make use of the kinetic eigenvalue equations (40)-(43) to determine self-consistently the influence of spreads in electron energy $H_{\perp e}$ and ion energy $H_{\perp b}$ on stability behavior for continuously varying equilibrium profiles.

ACKNOWLEDGMENTS

This research was supported by the U.S. Department of Energy, and by the APT Project, the Short Pulse Spallation Source Project, and the LANSCE Division of Los Alamos National Laboratory. It is a pleasure to acknowledge the benefit of useful discussions with Thomas P. Wangler and Han S. Uhm.

APPENDIX: PARTICLE MOTION IN PARABOLIC DENSITY PROFILES

To analyze the radial orbit equation (64), we introduce the dimensionless quantities $R'^2(t')$, τ' , h, and p^2 defined by

$$R^{\prime 2}(t') \equiv r^{\prime 2}(t')/r_{b}^{2}, \qquad \tau' \equiv 2\hat{\nu}_{e}(t'-t),$$

$$h \equiv \frac{2H_{\perp e}}{m_{e}\hat{\nu}_{e}^{2}r_{b}^{2}}, \qquad p^{2} \equiv \left(\frac{P_{\theta}}{m_{e}\hat{\nu}_{e}r_{b}^{2}}\right)^{2},$$
(A1)

where the particle motion in the equilibrium field configuration is restricted to the region $0 \le R'^2 < 1$ (the beam interior). Substituting Eq. (A1) into Eq. (64) gives in dimensionless variables

$$\left(\frac{d}{d\tau'}R'^2\right)^2 = hR'^2 - R'^4 - p^2 + \frac{1}{3}\eta_e R'^6.$$
(A2)

Uniform beam density ($\epsilon = 0 = \eta_e$): For $\eta_e = 0$, Eq. (A2) reduces to

$$\left(\frac{d}{d\tau'}R'^2\right)^2 = (R_2^{0^2} - R'^2)(R'^2 - R_1^{0^2}), \qquad (A3)$$

where

$$R_1^{0^2} \equiv \frac{h}{2} - \left[\left(\frac{h}{2} \right)^2 - p^2 \right]^{1/2},$$

$$R_2^{0^2} \equiv \frac{h}{2} + \left[\left(\frac{h}{2} \right)^2 - p^2 \right]^{1/2}.$$
(A4)

Motion is allowed by Eq. (A3) for $R'^2(t')$ in the interval $R_1^{0^2} \le R'^2 \le R_2^{0^2}$. Equation (A3) can be integrated exactly to give

$$R^{\prime 2}(t') = (1/2) \left(R_1^{0^2} + R_2^{0^2} \right) + \left[R^2 - (1/2) \left(R_1^{0^2} + R_2^{0^2} \right) \right] \cos[2\hat{\nu}_e(t'-t)] + \left(\frac{d}{d\tau'} R^{\prime 2} \right)_{\tau'=0} \sin[2\hat{\nu}_e(t'-t)], \quad (A5)$$

where $R'^2(t' = t) = R^2 \equiv r^2/r_b^2$ and use has been made of $\tau' = 2\hat{\nu}_e(t' - t)$. Note that for $\epsilon = 0$ the oscillations in $R'^2(t')$ are exactly at frequency $2\hat{\nu}_e = \text{const}$, as expected [compare with Eq. (53)].

Nonuniform density profile ($\epsilon \neq 0$, $\eta_e \neq 0$): For $\eta_e \neq 0$, we rewrite Eq. (A2) in the form

$$\left(\frac{d}{d\tau'}R'^2\right)^2 = \frac{1}{3} \eta_e \left\{ R'^6 - \frac{3}{\eta_e}R'^4 + \frac{3h}{\eta_e}R'^2 - \frac{3p^2}{\eta_e} \right\}$$
$$= \frac{1}{3} \eta_e (R'^2 - R_1^2) (R_2^2 - R'^2) (R_3^2 - R'^2).$$
(A6)

Here, $R_1^2 < R_2^2 < R_3^2$ is assumed, and $\{R_j^2\}$ are related by

$$R_1^2 R_2^2 R_3^2 = \frac{3p^2}{\eta_e},$$

$$R_2^2 R_3^2 + R_1^2 R_3^2 + R_1^2 R_2^2 = \frac{3h}{\eta_e},$$

$$R_1^2 + R_2^2 + R_3^2 = \frac{3}{\eta_e}.$$
(A7)

For $\epsilon = 0 = \eta_e$, note that $(R_1^2, R_2^2, R_3^2) \rightarrow (R_1^{0^2}, R_2^{0^2}, \infty)$. Furthermore, because $\eta_e \leq (3/4)\epsilon$ [see Eq. (63)], and ϵ is in the interval $0 \leq \epsilon \leq 1$, it follows from Eq. (A7) when $\eta_e \neq 0$ that $R_3^2 > 1$ (which is outside the beam). Therefore, the region of allowed motion in Eq. (A6) is in the interval $R_1^2 \leq R'^2 \leq R_2^2 \leq 1$).

To solve Eq. (A6) we introduce the scaled variables

$$Y' = \frac{R'^2 - R_1^2}{R_2^2 - R_1^2}, \qquad Y = \frac{R^2 - R_1^2}{R_2^2 - R_1^2}, \qquad (A8)$$

where R'(t' = t) = R and Y'(t' = t) = Y. We also define

$$\kappa^2 = \frac{R_2^2 - R_1^2}{R_3^2 - R_1^2},$$
 (A9)

where $\kappa^2 < 1$. Substituting Eqs. (A8) and (A9) into Eq. (A6) and integrating with respect to $\tau' = 2\hat{\nu}_e(t'-t)$ gives

$$\int_{Y}^{Y'} \frac{dY'}{[Y'(1-Y')(1-\kappa^{2}Y')]^{1/2}} = \pm \sqrt{\frac{\eta_{e}}{3}} (R_{3}^{2} - R_{1}^{2})^{1/2} \tau'.$$
(A10)

Here, the +(-) sign corresponds to particles with $dR'^2/d\tau' > 0$ (< 0). Defining

$$Y' = \sin^2 \phi' = \frac{R'^2 - R_1^2}{R_2^2 - R_1^2},$$
 (A11)

Eq. (A10) gives

$$F(\phi',\kappa) - F(\phi,\kappa) = \pm \frac{1}{2} \sqrt{\frac{\eta_e}{3}} (R_3^2 - R_1^2)^{1/2} \tau'.$$
(A12)

Here, $\phi'(t' = t) = \phi$, where $\sin^2 \phi = Y = (R^2 - R_1^2)/(R_2^2 - R_1^2)$, and

$$F(\phi',\kappa) = \int_0^{\phi'} \frac{d\alpha}{(1-\kappa^2 \sin^2 \alpha)^{1/2}}$$
(A13)

is the elliptic integral of the first kind.

Equations (A11) and (A12) constitute a closed analytical expression for the periodic motion of $R'^2(t') = r'^2(t')/r_b^2$ in the interval $R_1^2 \leq R'^2 \leq R_2^2$. If we denote by $\tau_e(H_{\perp e}, P_{\theta})$ the period for one complete oscillation of $R'^2(t')$ from R_1^2 to R_2^2 and back to R_1^2 again, then it follows directly from Eq. (A12) that $\tau_e(H_{\perp e}, P_{\theta}) = 2\pi/2\nu_e(H_{\perp e}, P_{\theta})$, where

$$\nu_{e}(H_{\perp e}, P_{\theta}) \equiv \hat{\nu}_{e} \left(\frac{R_{3}^{2} - R_{1}^{2}}{3/\eta_{e}}\right)^{1/2} \\ \times \left[\frac{2}{\pi} \int_{0}^{\pi/2} \frac{d\alpha}{(1 - \kappa^{2} \sin^{2} \alpha)^{1/2}}\right]^{-1}.$$
(A14)

Here, $\kappa^2 < 1$ is defined in Eq. (A9). Equations (A12) and (A14) are valid for the arbitrary value of density nonuniformity parameter ϵ in the interval $0 \le \epsilon \le 1$. In the limit $\epsilon \to 0$ (and therefore $\eta_e \to 0$), note from Eqs. (A7) and (A9) that $\kappa^2 \to 0$ and $R_3^2 \to 3/\eta_e \to \infty$, and Eq. (A14) reduces to $\nu_e(H_{\perp e}, P_{\theta}) = \hat{\nu}_e$, as expected.

Some algebraic manipulation that makes use of Eqs. (A8), (A9), (A11), (A12), and $\sin^2 \phi' =$ $(1/2)(1 - \cos 2\phi')$ shows that the orbit for $R'^2(t')$ can be expressed in the equivalent form

$$R'^{2}(t') = \frac{1}{2} (R_{1}^{2} + R_{2}^{2}) + \left[R^{2} - \frac{1}{2} (R_{1}^{2} + R_{2}^{2}) \right] \cos[2(\phi' - \phi)] + \frac{(R'dR'/dt')_{t'=t}}{(d\phi'/dt')_{t'=t}} \sin[2(\phi' - \phi)], \quad (A15)$$

where $\phi'(t')$ is determined from Eq. (A12). Here, the turning points R_1^2 and R_2^2 (≤ 1) solve Eq. (A7), and

$$\left(\frac{d\phi'}{dt'}\right)_{t'=t} = \frac{1}{m_e r_b^2} (xp_x + yp_y),$$

$$\left(\frac{d\phi'}{dt'}\right)_{t'=t} = \pm \frac{2}{\pi} F(\pi/2, \kappa) \nu_e(H_{\perp e}, P_\theta) \left(\frac{R_3^2 - R^2}{R_3^2 - R_1^2}\right)^{1/2} = \pm \hat{\nu}_e \left(\frac{R_3^2 - R^2}{3/\eta_e}\right)^{1/2}.$$
(A16)

In Eq. (A16), $(r'dR'dt')_{t'=t}$ has been expressed in terms of the transverse phase space-space variables (x, y, p_x, p_y) . Furthermore, use has been made of Eq. (A12) to express $(d\phi'/dt')_{t'=t} =$ $\pm (1 - \kappa^2 \sin^2 \phi)^{1/2} (\eta_e/3)^{1/2} (R_3^2 - R_1^2)^{1/2} \hat{\nu}_e.$

Equation (A15), which is similar in overall form to Eqs. (A5) and (53), is valid for general inhomogeneity strength η_e consistent with $\kappa^2 < 1$ and $0 \le \epsilon \le 1$ and the discussion in Sec. III C. Furthermore, Eq. (A15) is a particularly useful representation for application of standard Fourier series representations [52] of $\cos \phi'(t')$ and $\sin \phi'(t')$ obtained from Eq. (A12). For example, defining

$$q = \exp\left\{-\frac{\pi F(\pi/2, \sqrt{1-\kappa^2})}{F(\pi/2, \kappa)}\right\},$$
 (A17)

we obtain from Eq. (A12) [52]

$$\cos\phi' = \frac{2\pi}{\kappa F(\pi/2,\kappa)} \sum_{n=1}^{\infty} \frac{q^{n-1/2}}{1+q^{2n-1}} \cos\left\{ (2n-1) \left[\frac{\pi F(\phi,\kappa)}{2F(\pi/2,\kappa)} \pm \nu_e(H_{\perp e}, P_{\theta})(t'-t) \right] \right\},$$

$$\sin\phi' = \frac{2\pi}{\kappa F(\pi/2,\kappa)} \sum_{n=1}^{\infty} \frac{q^{n-1/2}}{1-q^{2n-1}} \sin\left\{ (2n-1) \left[\frac{\pi F(\phi,\kappa)}{2F(\pi/2,\kappa)} \pm \nu_e(H_{\perp e}, P_{\theta})(t'-t) \right] \right\},$$
(A18)

where $\nu_e(H_{\perp e}, P_{\theta})$ is defined in Eq. (A14). It is evident \mid and from Eqs. (A15) and (A18) that the $\cos[2(\phi' - \phi)]$ and $sin[2(\phi' - \phi)]$ oscillations in the radial orbit $R'^2(t') =$ $r^{\prime 2}(t')/r_b^2$ are at harmonics of $2\nu_e(H_{\perp e}, P_{\theta})$, and that the period of the $R'^2(t')$ motion is $\tau_e = 2\pi/2\nu_e(H_{\perp e}, P_{\theta})$, as expected.

Radial orbit $r'^{2}(t')$ for zero angular momentum ($P_{\theta} =$ 0): Before considering the case of weak inhomogeneity, it should be noted that certain simplifications occur in the radial motion when $P_{\theta} = 0$. In this special case, the transverse orbits (x', y') pass through the origin (0, 0), and the solutions to Eq. (A7) are given exactly by

$$R_1^2 = 0,$$

$$R_2^2 = \frac{3}{2\eta_e} \left\{ 1 - \left[1 - \frac{4}{3} \eta_e h \right]^{1/2} \right\}, \quad (A19)$$

$$R_3^2 = \frac{3}{2\eta_e} \left\{ 1 + \left[1 - \frac{4}{3} \eta_e h \right]^{1/2} \right\},$$

for $p^2 = (P_{\theta}/m_e \hat{\nu}_e r_b^2)^2 = 0$. From Eq. (63), for $\omega_{\beta e}^0 =$ 0, we note that $\eta_e = (3/4)\epsilon$, where the inhomogeneity parameter ϵ is in the interval $0 \le \epsilon \le 1$ [see Eq. (60)]. For weak inhomogeneity with $\eta_e \ll 1$, Eq. (A19) gives $R_2^2 \simeq h \le 1$ and $R_3^2 \simeq 3/\eta_e \gg 1$. For general inhomogeneity parameter $\eta_e \le (3/4)\epsilon$, where $0 \le \epsilon \le 1$, it follows from Eq. (A19) that the condition $R_2^2 \le 1$ gives the requirement $h \leq 1 - \eta_e/3$, and that the inequality $R_3^2 > 1$ is automatically satisfied. The expressions for κ^2 and $\nu_e(H_{\perp e}, P_{\theta})$ also simplify in the special case where $P_{\theta} = 0$ and $R_1^2 = 0$. We obtain from Eqs. (A9), (A14), and (A19)

$$\kappa^2 = \frac{1 - (1 - 4\eta_e h/3)^{1/2}}{1 + (1 - 4\eta_e h/3)^{1/2}},$$
 (A20)

$$\nu_e(H_{\perp e}, P_{\theta}) = \hat{\nu}_e \frac{\pi}{2F(\pi/2, \kappa)} \frac{1}{2^{1/2}} \\ \times \left\{ 1 + \left[1 - \frac{4}{3} \eta_e h \right]^{1/2} \right\}^{1/2}.$$
 (A21)

While Eqs. (A19)–(A21) have been derived for $P_{\theta} = 0$, these expressions are valid for arbitrary inhomogeneity parameter ϵ in the interval $0 \le \epsilon \le 1$.

Radial orbit $r'^{2}(t')$ for weak inhomogeneity ($\epsilon \ll 1$): We now allow for general values of angular momentum P_{θ} and energy $H_{\perp e}$, assuming weak density inhomogeneity with $\epsilon \ll 1$. In this case, $\eta_e \ll 1$, and the leading-order solutions for $\{R_j^2\}$ obtained from Eq. (A7) are $(R_1^{0^2}, R_2^{0^2}, R_3^{0^2})$, where $R_3^{0^2} = 3/\eta_e \gg 1$, and $R_1^{0^2}$ and $R_2^{0^2}$ are defined in terms of $h = 2H_{\perp e}/m_e \hat{\nu}_e^2 r_b^2$ and $p^2 =$ $(P_{\theta}/m_e \hat{\nu}_e r_b^2)^2$ by Eq. (A4). We express

$$R_1^2 = R_1^{0^2} (1 + \Delta_1), \quad R_2^2 = R_2^{0^2} (1 + \Delta_2),$$

$$R_3^2 = R_3^{0^2} (1 + \Delta_3),$$
(A22)

and solve Eq. (A7) iteratively for $\{\Delta_i\}$, treating $\eta_e \ll 1$. This gives to leading order

$$\Delta_{1} = -\frac{1}{3} \eta_{e} \frac{R_{1}^{0^{4}}}{R_{2}^{0^{2}} - R_{1}^{0^{2}}}, \qquad \Delta_{2} = \frac{1}{3} \eta_{e} \frac{R_{2}^{0^{4}}}{R_{2}^{0^{2}} - R_{1}^{0^{2}}},$$

$$\Delta_{3} = -\frac{1}{3} \eta_{e} (R_{1}^{0^{2}} + R_{2}^{0^{2}}), \qquad (A23)$$

where $R_1^{0^2} + R_2^{0^2} = h$ and $R_2^{0^2} - R_1^{0^2} = 2[(h/2)^2 - p^2]^{1/2}$ follow from Eq. (A4).

We further expand Eq. (A12) for $\kappa^2 \ll 1$, where $\kappa^2 = (R_2^2 - R_1^2)/(R_3^2 - R_1^2)$. Retaining terms to order κ^2 , this gives

$$(\phi' - \phi) \left(1 + \frac{1}{4} \kappa^2 + \dots \right) = \pm \left(\frac{R_3^2 - R_1^2}{3/\eta_e} \right)^{1/2} \hat{\nu}_e(t' - t) + \frac{1}{8} \kappa^2 \{ \sin[2(\phi' - \phi) + 2\phi] - \sin 2\phi \} + \dots$$
(A24)

Solving Eq. (A24) for $\phi' - \phi$, we obtain

$$\phi' - \phi = \pm \nu_e(t' - t) + \frac{1}{8} \kappa^2 \{ \sin[\pm 2\nu_e(t' - t) + 2\phi] - \sin 2\phi \} + \cdots,$$
(A25)

sion

$$\nu_e(H_{\perp e}, P_{\theta}) = \left(1 - \frac{1}{4}\kappa^2\right) \left(\frac{R_3^2 - R_1^2}{3/\eta_e}\right)^{1/2} \hat{\nu}_e, \quad (A26)$$

correct to order $\eta_e \ll 1$. We make use of $R_3^{0^2} = 3/\eta_e$ and Eqs. (A22) and (A23) to express

$$1 - \frac{1}{4}\kappa^{2} = 1 - \frac{1}{4}\frac{R_{2}^{2} - R_{1}^{2}}{R_{3}^{2} - R_{1}^{2}} \approx 1 - \frac{\eta_{e}}{12}(R_{2}^{0^{2}} - R_{1}^{0^{2}}),$$
(A27)

and

$$\left(\frac{R_3^2 - R_1^2}{3/\eta_e}\right)^{1/2} = \left(1 + \Delta_3 - \frac{\eta_e}{3}R_1^2\right)^{1/2}$$
$$\approx 1 - \frac{\eta_e}{6}\left(2R_1^{0^2} + R_2^{0^2}\right). \quad (A28)$$

Substituting Eqs. (A27) and (A28) into Eq. (A26) then gives

$$\nu_e(H_{\perp e}, P_{\theta}) = \left[1 - \frac{1}{4} \eta_e(R_1^{0^2} + R_2^{0^2})\right] \hat{\nu}_e \quad (A29)$$

correct to order η_e . From Eq. (A4), $R_1^{0^2} + R_2^{0^2} = h \equiv 2H_{\perp e}/m_e \hat{\nu}_e^2 r_b^2$, so that Eq. (A29) becomes

$$\nu_e(H_{\perp e}) = \left(1 - \frac{1}{4} \eta_e \frac{2H_{\perp e}}{m_e \hat{\nu}_e^2 r_b^2}\right) \hat{\nu}_e \,. \tag{A30}$$

For weak inhomogeneity with $\eta_e \ll 1$, we note from Eq. (A30) that the oscillation frequency $\nu_e(H_{\perp e})$ deviates from $\hat{\nu}_e = \text{const}$ by a (small) amount proportional to $\eta_e H_{\perp e}$, but is independent of angular momentum P_{θ} .

We now return to the exact representation of the radial orbit $R^{\prime 2}(t^{\prime})$ in Eq. (A15). Here, we express $R_1^2 + R_2^2 =$

where $\nu_e(H_{\perp e}, P_{\theta})$ is given by the approximate expres- $R_1^{0^2}(1 + \Delta_1) + R_2^{0^2}(1 + \Delta_2)$, where Δ_1 and Δ_2 are approximated by Eq. (A23) for $\eta_e \ll 1$. Some straightforward algebra that makes use of Eqs. (A4) and (A23) gives

$$R_1^2 + R_2^2 = R_1^{0^2} + R_2^{0^2} + \frac{1}{3} \eta_e (R_1^{0^4} + R_2^{0^4} + R_1^{0^2} R_2^{0^2})$$

= $h + \frac{1}{3} m (h^2 + n^2)$ (A21)

$$= h + \frac{1}{3} \eta_e (h^2 + p^2), \qquad (A31)$$

where $h = 2H_{\perp e}/m_e \hat{\nu}_e^2 r_b^2$ and $p^2 = (P_\theta/m_e \hat{\nu}_e r_b^2)^2$. Here, making use of Eqs. (18), (50), (61), and (63), the electron Hamiltonian $H_{\perp e}$ is given (exactly) by

$$H_{\perp e} = \frac{\mathbf{p}_{\perp}^2}{2m_e} + \frac{1}{2} m_e \hat{\nu}_e^2 r^2 \left(1 - \frac{1}{3} \eta_e \frac{r^2}{r_b^2}\right) \quad (A32)$$

for $0 \le r \le r_b$ and arbitrary ϵ in the interval $0 \le \epsilon \le 1$. For present purposes, we approximate Eq. (A25) by $\phi'(t') - \phi = \pm \nu_e(H_{\perp e})(t' - t),$ where $\nu_e(H_{\perp e})$ is defined in Eq. (A30) for $\eta_e \ll 1$. This gives $(d\phi'/dt')_{t'=t} = \pm \nu_e(H_{\perp e})$, and Eq. (A15) for the radial orbit $r'^2(t') = R'^2(t')/r_b^2$ reduces to

$$r'^{2}(t') = \frac{1}{2} (r_{1}^{2} + r_{2}^{2}) + \left[r^{2} - \frac{1}{2} (r_{1}^{2} + r_{2}^{2}) \right]$$

$$\times \cos[2\nu_{e}(H_{\perp e}) (t' - t)]$$

$$+ \frac{(xp_{x} + yp_{y})}{m_{e}\nu_{e}(H_{\perp e})} \sin[2\nu_{e}(H_{\perp e}) (t' - t)]. \quad (A33)$$

Here, making use of Eqs. (A1) and (A31), $r_1^2 + r_2^2$ is defined by

$$r_{1}^{2} + r_{2}^{2} = r_{b}^{2} \left[h + \frac{1}{3} \eta_{e} (h^{2} + p^{2}) \right] = r_{b}^{2} \left\{ \left(\frac{2H_{\perp e}}{m_{e} \hat{\nu}_{e}^{2} r_{b}^{2}} \right) + \frac{1}{3} \eta_{e} \left[\left(\frac{2H_{\perp e}}{m_{e} \hat{\nu}_{e}^{2} r_{b}^{2}} \right)^{2} + \left(\frac{P_{\theta}}{m_{e} \hat{\nu}_{e} r_{b}^{2}} \right)^{2} \right] \right\}.$$
 (A34)

Note that Eq. (A33) is similar in form to the electron analog of Eq. (53) (derived for $\epsilon = 0 = \eta_e$), provided we make the appropriate generalization of $r_1^2 + r_2^2$, and the replacement $\hat{\nu}_e \rightarrow \nu_e(H_{\perp e})$. Equation (A33) has been derived for the case of weak spatial inhomogeneity with $\eta_e \ll 1$. In the limit where $\epsilon = 0 = \eta_e$, note that Eq. (A33) reduces exactly to the electron analog of Eq. (53), derived for uniform, step-function density profiles.

Cartesian orbits x'(t') and y'(t') for weak inhomogeneity ($\epsilon \ll 1$): In the previous section of this Appendix, we showed for weak spatial nonuniformity with $\epsilon \ll 1$ and $\eta_e \ll 1$ that the radial orbit for $r'^2(t') = x'^2(t') + y'^2(t')$ oscillates at one distinct frequency $2\nu_e(H_{\perp e})$, where $\nu_e(H_{\perp e})$ is defined in Eq. (A30) [see Eq. (A33)]. This is true both for $P_{\theta} = 0$ and for $P_{\theta} \neq 0$. Whenever $P_{\theta} \neq 0$, however, analysis of the complete Cartesian orbit equation for $\mathbf{x}'_{\perp}(t') = x'(t')\hat{\mathbf{e}}_x + y'(t')\hat{\mathbf{e}}_y$ in the beam

interior $(0 \le r' < r_b)$,

$$\frac{d^2}{dt'^2} \mathbf{x}'_{\perp}(t') + \hat{\nu}_e^2 \left(1 - \frac{2}{3} \eta_e \frac{r'^2(t')}{r_b^2}\right) \mathbf{x}'_{\perp}(t') = 0, \qquad (A35)$$

shows that the *individual motions* for x'(t') and y'(t') have two distinct frequency components. We define

$$\nu_{e}^{+}(H_{\perp e}^{0}, P_{\theta}) \equiv \hat{\nu}_{e} \left[1 - \frac{1}{4} \eta_{e} \left(\frac{2H_{\perp e}^{0}}{m_{e} \hat{\nu}_{e}^{2} r_{b}^{2}} + \frac{2}{3} \frac{P_{\theta}}{m_{e} \hat{\nu}_{e} r_{b}^{2}} \right) \right],$$

$$\nu_{e}^{-}(H_{\perp e}^{0}, P_{\theta}) \equiv \hat{\nu}_{e} \left[1 - \frac{1}{4} \eta_{e} \left(\frac{2H_{\perp e}^{0}}{m_{e} \hat{\nu}_{e}^{2} r_{b}^{2}} - \frac{2}{3} \frac{P_{\theta}}{m_{e} \hat{\nu}_{e} r_{b}^{2}} \right) \right],$$
(A36)

where $P_{\theta} \equiv xp_y - yp_x = \text{const}$ is the angular momentum and $H_{\perp e}^0$ is the zero-order ($\eta_e = 0$) Hamiltonian for the electrons defined by

$$H^{0}_{\perp e} \equiv \frac{\mathbf{p}^{2}_{\perp}}{2m_{e}} + \frac{1}{2} m_{e} \hat{\nu}^{2}_{e} (x^{2} + y^{2}).$$
(A37)

A careful analysis of Eq. (A35) for $\eta_e \ll 1$ shows that the transverse orbits for x'(t') and y'(t') are given to leading order by

$$x'(t') = A_{+} \cos[\nu_{e}^{+}(t'-t) - \psi_{+}] + A_{-} \cos[\nu_{e}^{-}(t'-t) - \psi_{-}], y'(t') = -A_{+} \sin[\nu_{e}^{+}(t'-t) - \psi_{+}] + A_{-} \sin[\nu_{e}^{-}(t'-t) - \psi_{-}],$$
(A38)

Here, the constant amplitudes (A_-, A_+) and phases (ψ_-, ψ_+) are defined in terms of the phase-space variables (x, y, p_x, p_y) by

$$A_{+} \equiv \frac{1}{(2m_{e}\hat{\nu}_{e}^{2})^{1/2}} (H_{\perp e}^{0} - \hat{\nu}_{e}P_{\theta})^{1/2}$$

$$= \frac{1}{2m_{e}\hat{\nu}_{e}} [(p_{x} + m_{e}\hat{\nu}_{e}y)^{2} + (p_{y} - m_{e}\hat{\nu}_{e}x)^{2}]^{1/2},$$

$$A_{-} \equiv \frac{1}{(2m_{e}\hat{\nu}_{e}^{2})^{1/2}} (H_{\perp e}^{0} + \hat{\nu}_{e}P_{\theta})^{1/2}$$

$$= \frac{1}{2m_{e}\hat{\nu}_{e}} [(p_{x} - m_{e}\hat{\nu}_{e}y) + (p_{y} + m_{e}\hat{\nu}_{e}x)^{2}]^{1/2},$$
(A39)

and

$$\tan\psi_{+} \equiv \left(\frac{m_{e}\hat{\nu}_{e}y + p_{x}}{m_{e}\hat{\nu}_{e}x - p_{y}}\right),$$

$$\tan\psi_{-} \equiv \left(\frac{p_{x} - m_{e}\hat{\nu}_{e}y}{p_{y} + m_{e}\hat{\nu}_{e}x}\right).$$
 (A40)

To the level of accuracy of Eq. (A38), a careful examination of the transverse orbits for x'(t') and y'(t') shows that the radial orbit for $r'^2(t') = x'^2(t') + y'^2(t')$ oscillates at a *single* distinct frequency given by

$$2(\nu_e^+ + \nu_e^-) = 2\hat{\nu}_e \left(1 - \frac{1}{4} \eta_e \frac{2H_{\perp e}^0}{m_e \hat{\nu}_e^2 r_b^2}\right), \quad (A41)$$

which is identical to $2\nu_e(H_{\perp e}^0)$ defined in Eq. (A30). Whenever $P_{\theta} \neq 0$, however, the individual x'(t') and y'(t') motions have frequency components at the *two* distinct frequencies, $\nu_e^+(H_{\perp e}^0, P_{\theta})$ and $\nu_e^-(H_{\perp e}^0, P_{\theta})$, defined in Eq. (A36), which are separated by an amount

$$\nu_e^+ - \nu_e^- = -\frac{1}{3} \eta_e \frac{P_\theta}{m_e \hat{\nu}_e r_b^2},$$
 (A42)

Note that $\nu_e^+ - \nu_e^-$ is linearly proportional to the angular momentum (P_θ) and the strength of the density nonuniformity (η_e) .

Finally, it should be pointed out that the orbit analysis in this Appendix can also be applied to the ion motion in parabolic density profiles by making the obvious replacements, $m_e \rightarrow \gamma_b m_b$, $-e \rightarrow Z_b e$, $\eta_e \rightarrow \eta_b$, etc.

- R. C. Davidson, *Physics of Nonneutral Plasmas* (Addison-Wesley Publishing Co., Reading, MA, 1990), and references therein.
- [2] T. P. Wangler, *Principles of RF Linear Accelerators* (John Wiley & Sons, Inc., New York, 1998).
- [3] M. Reiser, Theory and Design of Charged Particle Beams (John Wiley & Sons, Inc., New York, 1994).
- [4] J. D. Lawson, *The Physics of Charged-Particle Beams* (Oxford Science Publications, New York, 1988).
- [5] R. A. Jameson, in *Advanced Accelerator Concepts*, edited by J. S. Wurtele, AIP Conf. Proc. No. 279 (AIP, New York, 1993), p. 969.
- [6] E. P. Lee and J. Hovingh, Fusion Technol. 15, 369 (1989).
- See, for example, *Proceedings of the 1995 International Symposium on Heavy Ion Inertial Fusion*, edited by J. J. Barnard, T. J. Fessenden, and E. P. Lee [J. Fusion Eng. Design **32**, 1–620 (1996)], and references therein.
- [8] I. Kapchinskij and V. Vladimirskij, in Proceedings of the International Conference on High Energy Accelerators and Instrumentation (CERN Scientific Information Service, Geneva, 1959), p. 274.
- [9] R.L. Gluckstern, in *Proceedings of the 1970 Proton Linear Accelerator Conference, Batavia, IL*, edited by M.R. Tracy (National Accelerator Laboratory, Batavia, IL, 1971), p. 811.
- [10] H.S. Uhm and R.C. Davidson, Phys. Fluids 23, 1586 (1980).
- [11] H.S. Uhm and R.C. Davidson, Part. Accel. 11, 65 (1980).

- [12] T.-S. Wang and L. Smith, IEEE Trans. Nucl. Sci. 28, 2399 (1981).
- [13] T.-S. Wang and L. Smith, Part. Accel. 12, 247 (1982).
- [14] I. Hofmann, L.J. Laslett, L. Smith, and I. Haber, Part. Accel. 13, 145 (1983).
- [15] J. Struckmeier and J. Klabunde, Part. Accel. 15, 47 (1984).
- [16] I. Hofmann and J. Struckmeier, Part. Accel. 21, 69 (1987).
- [17] J. Struckmeier and I. Hofmann, Part. Accel. 39, 219 (1992).
- [18] N. Brown and M. Reiser, Phys. Plasmas 2, 965 (1995).
- [19] C. Chen, R. Pakter, and R. C. Davidson, Phys. Rev. Lett. 79, 225 (1997).
- [20] R.C. Davidson and C. Chen, Part. Accel. 59, 175 (1998).
- [21] R.C. Davidson, W.W. Lee, and P.H. Stoltz, Phys. Plasmas 5, 279 (1998).
- [22] P.J. Channell, Phys. Plasmas 6, 982 (1999).
- [23] R.C. Davidson, Phys. Rev. Lett. 81, 991 (1998).
- [24] R.C. Davidson, Phys. Plasmas 5, 3459 (1998).
- [25] B. V. Chirikov, At. Energ. 19, 239 (1965) [Sov. J. At. Energy 19, 1149 (1965)].
- [26] R.H. Levy, J.D. Daugherty, and O. Buneman, Phys. Fluids 12, 2616 (1969).
- [27] E. Keil and B. Zotter, CERN Report No. CERN-ISR-TH/ 71-58, 1971.
- [28] D.G. Koshkarev and P.R. Zenkevich, Part. Accel. 3, 1 (1972).
- [29] R.C. Davidson and H.S. Uhm, Phys. Fluids 20, 1938 (1977).
- [30] R.C. Davidson and H.S. Uhm, Phys. Fluids 21, 60 (1978).
- [31] D. Neuffer, E. Colton, D. Fitzgerald, T. Hardek, R. Hutson, R. Macek, M. Plum, H. Thiessen, and T.-S. Wang, Nucl. Instrum. Methods Phys. Res., Sect. A 321, 1 (1992).
- [32] D. Neuffer and C. Ohmori, Nucl. Instrum. Methods Phys. Res., Sect. A 343, 390 (1994).
- [33] T.-S. Wang, Los Alamos National Laboratory PSR Report No. 96-004 (1996).
- [34] T.-S. Wang, Los Alamos National Laboratory PSR Report

No. 96-005, 1996.

- [35] M.A. Plum, D.H. Fitzgerald, D. Johnson, J. Langenbrunner, R.J. Macek, F. Merrill, P. Morton, B. Prichard, O. Sander, M. Shulze, H.A. Thiessen, T.-S. Wang, and C.A. Wilkinson, *Proceedings of the Particle Accelerator Conference, Vancouver, Canada, 1997* (IEEE, Piscataway, NJ, 1998), p. 1611.
- [36] D. Sagan and A. Temnykh, Nucl. Instrum. Methods Phys. Res., Sect. A 344, 459 (1994).
- [37] M. Izawa, Y. Sato, and T. Toyomasu, Phys. Rev. Lett. 74, 5044 (1995).
- [38] S. A. Heifets, Stanford Linear Accelerator Center Report No. SLAC/AP-95-101, 1995.
- [39] T.O. Roubenheimer and F. Zimmermann, Phys. Rev. E
 52, 5487 (1995); G.V. Stupakov, T.O. Roubenheimer, and F. Zimmermann, Phys. Rev. E 52, 5499 (1995).
- [40] J. Byrd, A. Chao, S. Heifets, M. Minty, T.O. Roubenheimer, J. Seeman, G. Stupakov, J. Thomson, and F. Zimmerman, Phys. Rev. Lett. **79**, 79 (1997).
- [41] K. Ohmi, Phys. Rev. E 55, 7550 (1997).
- [42] L.J. Laslett, A.M. Sessler, and D. Möhl, Nucl. Instrum. Methods 121, 517 (1974).
- [43] See, for example, Ref. [1], pp. 240–271, and references therein.
- [44] N. A. Krall and A. W. Trivelpiece, *Principles of Plasma Physics* (San Francisco Press, San Francisco, CA, 1986).
- [45] I.B. Bernstein and S.K. Trehan, Nucl. Fusion 1, 3 (1960).
- [46] See, for example, Refs. [25,27,28,31-35].
- [47] See, for example, Ref. [1], Chaps. 2, 4, and 10.
- [48] R.C. Davidson, Phys. Fluids 19, 1189 (1976).
- [49] V. K. Neil and A. M. Sessler, Rev. Sci. Instrum. 36, 429 (1965).
- [50] R. L. Gluckstern, R. K. Cooper, and P. J. Channell, Part. Accel. 16, 125 (1985).
- [51] T. P. Wangler (private communication).
- [52] I.S. Gradshteyn and I.M. Ryzhik, *Tables of Integrals, Series and Products* (Academic Press, New York, 1980), pp. 910–917.