Search for Light Dark Matter-Electron Scattering in the PandaX-II Experiment

Chen Cheng,² Pengwei Xie,³ Abdusalam Abdukerim,¹ Wei Chen,¹ Xun Chen,^{1,4} Yunhua Chen,⁵ Xiangyi Cui,³ Yingjie Fan,⁶ Deqing Fang,⁷ Changbo Fu,⁷ Mengting Fu,⁸ Lisheng Geng,^{9,10} Karl Giboni,¹ Linhui Gu,¹ Xuyuan Guo,⁵ Ke Han,¹ Changda He,¹ Shengming He,⁵ Di Huang,¹ Yan Huang,⁵ Yanlin Huang,¹¹ Zhou Huang,¹ Xiangdong Ji,¹² Yonglin Ju,¹³ Shuaijie Li,³ Qing Lin,^{14,15} Huaxuan Liu,¹³ Jianglai Liu,^{1,3,4,†} Liqiang Liu,⁵ Xiaoying Lu,^{16,17} Wenbo Ma,¹ Yugang Ma,⁷ Yajun Mao,⁸ Yue Meng¹,^{1,4,*} Parinya Namwongsa,¹ Kaixiang Ni,¹ Jinhua Ning,⁵ Xuyang Ning,¹ Xiangxiang Ren,^{16,17} Nasir Shaheed,^{16,17} Changsong Shang,⁵ Guofang Shen,⁹ Lin Si,¹ Andi Tan,¹² Anqing Wang,^{16,17} Hongwei Wang,¹⁸ Meng Wang,^{16,17} Qiuhong Wang,⁷ Siguang Wang,⁸ Wei Wang,² Xiuli Wang,¹³ Zhou Wang,^{1,4} Mengmeng Wu,² Shiyong Wu,⁵ Weihao Wu,¹ Jingkai Xia,¹ Mengjiao Xiao,¹² Xiang Xiao,² Binbin Yan,¹ Jijun Yang,¹ Yong Yang,¹ Chunxu Yu,⁶ Jumin Yuan,^{16,17} Ying Yuan,¹ Xinning Zeng,¹ Dan Zhang,¹² Tao Zhang,¹ Li Zhao,¹ Qibin Zheng,¹¹ Jifang Zhou,⁵ Ning Zhou,¹ and Xiaopeng Zhou⁹

(PandaX-II Collaboration)

¹School of Physics and Astronomy, Shanghai Jiao Tong University, Key Laboratory for Particle Astrophysics and Cosmology (MOE), Shanghai Key Laboratory for Particle Physics and Cosmology, Shanghai 200240, China ²School of Physics, Sun Yat-Sen University, Guangzhou 510275, China ³Tsung-Dao Lee Institute, Shanghai Jiao Tong University, Shanghai 200240, China ⁴Shanghai Jiao Tong University Sichuan Research Institute, Chengdu 610213, China ⁵Yalong River Hydropower Development Company, Ltd., 288 Shuanglin Road, Chengdu 610051, China ⁶School of Physics, Nankai University, Tianjin 300071, China ⁷Key Laboratory of Nuclear Physics and Ion-beam Application (MOE), Institute of Modern Physics, Fudan University, Shanghai 200433, China ⁸School of Physics, Peking University, Beijing 100871, China School of Physics, Beihang University, Beijing 100191, China ¹⁰International Research Center for Nuclei and Particles in the Cosmos & Beijing Key Laboratory of Advanced Nuclear Materials and Physics, Beihang University, Beijing 100191, China ¹¹School of Medical Instrument and Food Engineering, University of Shanghai for Science and Technology, Shanghai 200093, China ¹²Department of Physics, University of Maryland, College Park, Maryland 20742, USA ¹³School of Mechanical Engineering, Shanghai Jiao Tong University, Shanghai 200240, China ¹⁴State Key Laboratory of Particle Detection and Electronics, University of Science and Technology of China, Hefei 230026, China ¹⁵Department of Modern Physics, University of Science and Technology of China, Hefei 230026, China ¹⁶Research Center for Particle Science and Technology, Institute of Frontier and Interdisciplinary Science, Shandong University, Qingdao 266237, Shandong, China ¹⁷Key Laboratory of Particle Physics and Particle Irradiation of Ministry of Education, Shandong University, Qingdao 266237, Shandong, China ¹⁸Shanghai Advanced Research Institute, Chinese Academy of Sciences, Shanghai 201210, China

(Received 21 January 2021; revised 1 April 2021; accepted 3 May 2021; published 28 May 2021)

We report constraints on light dark matter through its interactions with shell electrons in the PandaX-II liquid xenon detector with a total 46.9 tonnes/day exposure. To effectively search for these very low energy electron recoils, ionization-only signals are selected from the data. 1821 candidates are identified within an ionization signal range between 50 and 75 photoelectrons, corresponding to a mean electronic recoil energy from 0.08 to 0.15 keV. The 90% C.L. exclusion limit on the scattering cross section between the dark matter

Published by the American Physical Society under the terms of the Creative Commons Attribution 4.0 International license. Further distribution of this work must maintain attribution to the author(s) and the published article's title, journal citation, and DOI. Funded by $SCOAP^3$.

and electron is calculated with systematic uncertainties properly taken into account. Under the assumption of point interaction, we provide the world's most stringent limit within the dark matter mass range from 15 to $30 \text{ MeV}/c^2$, with the corresponding cross section from 2.5×10^{-37} to 3.1×10^{-38} cm².

DOI: 10.1103/PhysRevLett.126.211803

The existence of dark matter (DM) is established by overwhelming evidence in cosmological and astronomical observations [1]. Possible interactions between DM particles and baryonic matter have been searched for in underground laboratories using ultralow background detectors by directly detecting recoil signals [2,3]. DM within a mass range from ${\rm GeV}/c^2$ to ${\rm TeV}/c^2$ has been searched for mostly via its elastic scattering off atomic nucleus [4–12]. The scattering of DM within this mass range with electrons, while still possible, is difficult to probe kinematically, as the energy of electron recoils (ERs) is suppressed by the smallness of electron mass. For sub-GeV light DM, on the other hand, the nuclear recoil energy becomes much more difficult to detect with conventional detection techniques. It was realized that this light DM can scatter with shell electrons, which may subsequently produce sufficiently large ionization signals in the detector [13]. Such DM-electron scattering opens up a new experimental paradigm, which has since been pursued by a number of groups [14–19].

The PandaX-II experiment [4,20–29], located in the China Jinping Underground Laboratory (CJPL), utilizes a dual-phase time projection chamber (TPC), which contains an active cylindrical target with 580 kg of liquid xenon (LXe). DM scattering produces prompt scintillation photons (S1) in the liquid region and ionized electron signal (S2) through delayed electroluminescence in the gaseous region. Both S1 and S2 can be detected by two arrays of Hamamatsu R11410-20 photomultiplier tubes (PMTs) located at the top and bottom of the cylindrical volume, with a corresponding photon detection efficiency and electron extraction efficiency around 10% and 50%, respectively [28]. Conventional analysis searched for recoil energy from keV and above by requiring correlated S1 and S2 signals. In this work, we search for light DM through its

scattering off shell electrons, which would produce energy deposition on the order of 100 eV [13]. In this region, S1 would be nearly invisible, but unpaired S2 (US2) signals can still be used to probe this scattering effectively.

All DM search runs (runs 9, 10, and 11) and calibration runs with tritium, ²²⁰Rn, as well as ²⁴¹Am-Be sources are used in this analysis. Most S2-related data quality cuts are inherited from a previous analysis [28], including a S2 isolation time cut of 0.02 s (Supplemental Material [30]), a position reconstruction quality cut to suppress singleelectron pileup due to multiple scattering, and a gate event cut that searches subthreshold charge between 1.5 and 3.5 µs window preceding an US2. Three cuts are tightened, including the full-width 10% maxima, the rising edge (defined as the ratio of the charge in the first 1 μ s to the total), and the top-to-bottom charge ratio of the US2s, based on the distribution of the ER calibration data (Supplemental Material [30]). Although the US2 data are not intentionally blinded, which allows a confirmation of the validity of the basic data quality cuts from previous analysis, cuts that are most relevant to the selection efficiency (S2 width, rising edge, and top-to-bottom ratio) are developed based entirely on multiple sets of calibration data. Events are further selected with a more conservative radial cut so events within 15 cm from the wall are removed to avoid unpaired field cage surface events, leading to a 117.0 ± 6.6 kg fiducial mass of LXe. The uncertainty is dominated by the 4.2-mm radial position resolution, estimated using different reconstruction algorithms. The event distribution within the fiducial volume (FV) is mostly uniform (Supplemental Material [30]). The radial cut efficiency, because it has little dependence on the charge and characters of the US2s, is factored in the FV and exposure. The time evolution of the surviving candidates in the three DM search runs with charge range from 50 to 200

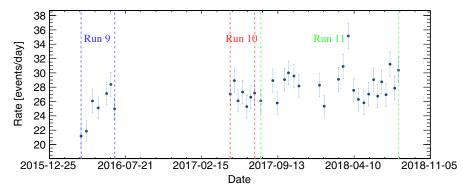


FIG. 1. Event rate of the US2 signals with charge range from 50 to 200 photoelectrons.

photoelectrons (PE) is shown in Fig. 1 and appears to be reasonably stable within a total time span of two years.

The combined event selection efficiency for US2 events is a product of the trigger efficiency and data quality cut efficiency. PandaX-II utilizes a field-programmable gate array-based real-time trigger system, with its efficiency directly measured from events with multiple S2s [31]. The uncertainty of the trigger efficiency is estimated to be 12.0% (fractional unless otherwise specified) by comparing the efficiencies for S2s with different widths. The data quality cut efficiency is obtained from the tritium calibration run, given that the distributions of the low-energy ERs are closer to the desired DM-electron scattering events. The overall efficiency is a product of each individual cut efficiency, estimated by the ratio of survived events with all cuts applied to those with all but this cut, also known as the "N/(N-1)" approach. An alternative approach ("N/all"), which takes the ratio of all cuts applied to those with only the inherited basic data quality cuts, yields good agreement, indicating that the correlation between cuts can be ignored. For comparison, the data quality efficiency curves obtained using ²⁴¹Am-Be (runs 9, 10, and 11) and

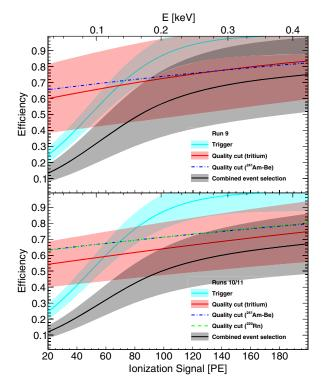


FIG. 2. Data quality cut efficiency (red), trigger efficiency (blue), and combined efficiency (black) vs detected ionization signals in run 9 (top) and runs 10 and 11 (bottom). Details about the uncertainties are described in the Supplemental Material [30]. The quality cut efficiencies (dashed) from $^{241}\mathrm{Am}\text{-Be}$ and $^{220}\mathrm{Rn}$ calibration runs are used to validate that from tritium. The upper axes correspond to mean ER energy computed using the constant model ($f_e=0.83$ and $E=13.7~\mathrm{eV}\times S2/(\mathrm{SEG}\times \mathrm{EEE}\times f_e)$; see Fig. 3).

²²⁰Rn (runs 10 and 11) data are overlaid. The residual systematic uncertainty of the data quality cuts is estimated to be 13.6%, consisting of the effect of nonsource contamination in the calibration (10.0%), the dependence of selection efficiency on event energy and position distributions and thereby the shapes of US2s (9.2%), and the *S*2 identification efficiency (1.5%) (Supplemental Material [30]). The trigger, data quality, and combined efficiencies are shown in Fig. 2 for US2 events with charge range between 20 and 200 PE.

As mentioned in the introduction, light DM-electron scattering produces sub-keV recoil energy; therefore knowledge of the photon and ionization productions in LXe in this energy regime is required. Three independent signal response models are compared, all under the standard W value of 13.7 eV, to produce either a photon or an electron [32]: (1) the noble element simulation technique (NEST 2.0) model [33,34], (2) the constant model in which the fraction of ionization to total quanta is $f_e = 0.83$ [35] with no energy dependence and without recombination effects, and (3) the PandaX-II model, obtained by fitting the tritium calibration data with correlated S1 and S2 but with lower energy truncated to 0.9 keV due to threshold [36]. The charge yield vs recoil energy is shown in Fig. 3 for run 9 and runs 10 and 11 under a drift

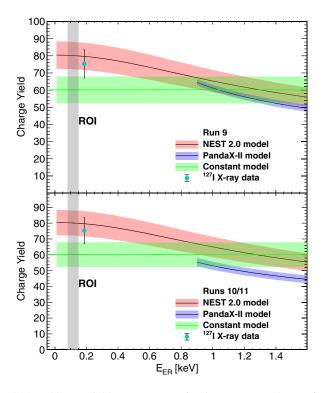


FIG. 3. Charge yield vs ER energy for three DM search runs for NEST 2.0 [33,34], the constant model [35], and the PandaX-II model [36], with uncertainty bands obtained from the original publications. The lowest energy measurement at 186 eV [37] is also shown. The shaded vertical band indicates the mean energy range corresponding to the region of interest (50–75 PE).

TABLE I. The PandaX-II detector parameters, including electron extraction efficiency (EEE), single-electron gain (SEG), and its measured resolution (σ_{SE}) [28]. They are used to estimate the relation between ER energy and detected ionization electrons.

	Run 9	Run 10	Run 11
EEE (%)	46.4 ± 1.4	50.8 ± 2.1	47.5 ± 2.0
SEG (PE)	24.4 ± 0.4	23.7 ± 0.8	23.5 ± 0.8
$\sigma_{\rm SE}$ (PE)	8.3	7.8	8.1

field of 400 and 318 V/cm, respectively. In general, the constant model predicts smaller charge yield in comparison with NEST 2.0. For run 9, the PandaX-II model agrees with other two models within 1σ at 0.9 keV. On the other hand, for runs 10 and 11, the PandaX-II model agrees with the constant model, but has slight tension with NEST 2.0. Therefore, the constant model is selected as the nominal model in this analysis to conservatively estimate the number of primary ionized electrons, as well as to be consistent with other analysis. But one should keep in mind that for the charge yield in a liquid xenon detector, the lowest energy measurement has only recently been made at 186 eV at 180 V/cm [37]. The spectrum of detected

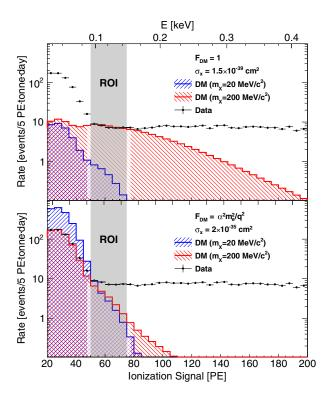


FIG. 4. Detected ionization signals (US2, black histograms) and expected signals from DM-electron scattering with $F_{\rm DM}=1$ (upper) and $\alpha^2 m_e^2/q^2$ (lower), with blue (red) histogram corresponding to a DM mass of 20 MeV/ c^2 200 MeV/ c^2). The gray shadow shows the ROI of this analysis. The excess in the data peaking at ~25 PE comprises single-electron events, likely due to stray electrons in LXe.

TABLE II. The number of US2 candidates, exposure, and known ER background events for the three DM search runs. The span 1 and span 2 of run 11 are listed separately due to the different background rates. ROI is chosen as 50 PE to 75 PE, corresponding to a mean ER energy between 0.08 and 0.15 keV. The flat ER background includes ⁸⁵Kr, ²²²Rn, ²²⁰Rn, material ER, solar neutrino, and ¹³⁶Xe [28].

	Run 9	Run 10		Run 11 span 2	Total
Exposure (tonnes/day)	9.3	9.0	28.6		46.9
DM-electron candidates (events)	287	340	1194		1821
Flat ER background (events)	0.8	0.2	0.3	0.6	1.8
Tritium background (events)	0	0.1	0.2	0.3	0.6

ionization signals, i.e., US2 events in PE, can then be predicted based on the measured detector parameters [28], listed in Table I for convenience, and the efficiencies in Fig. 2. The electron lifetime, i.e., the attenuation of ionized electrons due to electronegative impurities, is incorporated

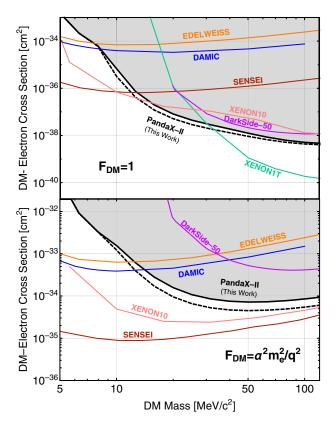


FIG. 5. 90% C.L. upper limits (solid, the constant model; dashed, NEST 2.0) on light DM-electron scattering cross section from PandaX-II data for $F_{\rm DM}=1$ (upper) and $F_{\rm DM}=\alpha^2 m_e^2/q^2$ (lower). Results from XENON1T [15], XENON10 [40], Dark-Side-50 [16], SENSEI [18], DAMIC [17], and EDELWEISS [42] are also shown for comparison.

in the DM-electron signal model, by randomly distributing vertices in the 60 cm drift length, and then by applying the measured variations of the electron lifetime throughout the data taking.

The predicted rates and recoil energy spectra of DMelectron scattering in LXe target are calculated following the procedures in Refs. [13,38]. It is recently pointed out that such calculations contain non-negligible theoretical uncertainties due to relativistic effect for inner-shell ionization and final-state free electron wave function [39]. We adopt the procedures of Refs. [13,38] nevertheless, so that our results can be directly compared to previous work. Electron shell corrections are applied in the signal model and the minimum of the additional quanta range is taken (e.g., three additional quanta for $4s^2$ shell from Table II of Ref. [40]) to conservatively estimate the ionization. Two benchmark interaction models, the point interaction with form factor $F_{\rm DM}=1$ and light mediator with $F_{\rm DM} = \alpha^2 m_e^2/q^2$, are considered, with their corresponding ionization cross sections from xenon atoms computed. The US2 candidates from the data are overlaid with the predicted ionization spectra for the two models with DM masses of 20 and 200 MeV/ c^2 , respectively, in Fig. 4. The region of interest (ROI) is chosen to be 50 to 75 PE. The lower cut is set to keep at least 50% trigger efficiency, and the higher cut is set to enclose the most high-energy tail for the DM benchmark DM mass of 20 MeV/ c^2 . The number of candidates are summarized in Table II for the three DM search runs, which are significantly higher than the dominating known ER background with approximately flat spectrum at low energy (flat ER) and the tritium contribution [28]. We note that in comparison to a standard S1 - S2 analysis, the US2 analysis reported here reduces the energy threshold significantly, but is more vulnerable to unmodeled background contamination due to the absence of S1. To be conservative, we assume that all detected candidates are DM-electron scattering events in the ROI. The 90% C.L. upper limit is derived using a cut-and-count approach via toy Monte Carlo, incorporating the statistical uncertainty and the systematic uncertainties due to the efficiency (Fig. 2), detector responses (Table I), and the FV. The exclusion curves of light DM-electron scattering cross section under the two benchmark interaction models are shown in Fig. 5, assuming both the constant and NEST 2.0 signal response models. For comparison, results from earlier experiments are also overlaid in Fig. 5. Because of the achieved 50 PE analysis threshold ($\sim 0.08 \text{ keV}$), the most stringent exclusion limit for light DM-electron interaction is given for the point interaction within the DM mass range from 15 to 30 MeV/ c^2 , with the corresponding cross section from 2.5×10^{-37} to 3.1×10^{-38} cm². At 25 MeV/ c^2 , our result is a few times more constraining than that from XENON10 and XENON1T, which used the same xenon target and the ionization-only channel [15,40]. Alternative choice of the NEST 2.0 model would increase the ionization yield relative to the constant model at a given energy, leading to a more constraining limit. In the near future, the PandaX-4T experiment will be under operation. With larger exposure, lower background and a lower threshold using triggerless readout [41], PandaX-4T will provide more sensitive search for DM-electron scattering.

This project is supported in part by Office of Science and Technology, Shanghai Municipal Government (Grant No. 18JC1410200), the Ministry of Science and Technology of China (Grant No. 2016YFA0400301), the National Science Foundation of China (Grants No. 12005131, No. 11905128, No. 12090061, and 11775141), and the Sichuan Science Technology Program (Grant No. 2020YFSY0057). We thank the Double First Class Plan of the Shanghai Jiao Tong University for support. We also thank the Chinese Academy of Sciences Center for Excellence in Particle Physics (CCEPP), Hongwen Foundation in Hong Kong, and Tencent Foundation in China for their sponsorship. Finally, we thank the CJPL administration and the Yalong River Hydropower Development Company Ltd. for indispensable logistical support and other help. We thank Rouven Essig for helpful email discussions about the theoretical spectrum at the beginning of this project. We also thank Matthew Szydagis for helpful email communication about the NEST 2.0 model.

^{*}Corresponding author. mengyue@sjtu.edu.cn †PandaX-II Collaboration Spokesperson. jianglai.liu@sjtu.edu.cn

^[1] G. Bertone, D. Hooper, and J. Silk, Particle dark matter: evidence, candidates and constraints, Phys. Rep. **405**, 279 (2005).

^[2] J. Liu, X. Chen, and X. Ji, Current status of direct dark matter detection experiments, Nat. Phys. 13, 212 (2017).

^[3] T. M. Undagoitia and L. Rauch, Dark matter direct-detection experiments, J. Phys. G 43, 013001 (2016).

^[4] A. Tan *et al.* (PandaX Collaboration), Dark matter search results from the commissioning run of PandaX-II, Phys. Rev. D 93, 122009 (2016).

^[5] E. Aprile *et al.* (XENON Collaboration), Dark Matter Search Results from a One Ton-Year Exposure of XENON1T, Phys. Rev. Lett. **121**, 111302 (2018).

^[6] D. Akerib *et al.* (LUX Collaboration), Results from a Search for Dark Matter in the Complete LUX Exposure, Phys. Rev. Lett. 118, 021303 (2017).

^[7] P. Agnes *et al.* (DarkSide Collaboration), DarkSide-50 532day dark matter search with low-radioactivity argon, Phys. Rev. D 98, 102006 (2018).

^[8] R. Ajaj et al. (DEAP Collaboration), Search for dark matter with a 231-day exposure of liquid argon using DEAP-3600 at SNOLAB, Phys. Rev. D 100, 022004 (2019).

^[9] R. Agnese et al. (SuperCDMS Collaboration), Search for Low-Mass Weakly Interacting Massive Particles Using Voltage-Assisted Calorimetric Ionization Detection in the

- SuperCDMS Experiment, Phys. Rev. Lett. **112**, 041302 (2014).
- [10] H. Jiang *et al.* (CDEX Collaboration), Limits on Light Weakly Interacting Massive Particles from the First 102.8 kg×day Data of the CDEX-10 Experiment, Phys. Rev. Lett. **120**, 241301 (2018).
- [11] A. Abdelhameed *et al.* (CRESST Collaboration), First results from the CRESST-III low-mass dark matter program, Phys. Rev. D **100**, 102002 (2019).
- [12] C. Amole *et al.* (PICO Collaboration), Dark Matter Search Results from the PICO–60C₃F₈ Bubble Chamber, Phys. Rev. Lett. **118**, 251301 (2017).
- [13] R. Essig, J. Mardon, and T. Volansky, Direct detection of sub-GeV dark matter, Phys. Rev. D 85, 076007 (2012).
- [14] R. Essig, A. Manalaysay, J. Mardon, P. Sorensen, and T. Volansky, First Direct Detection Limits on Sub-GeV Dark Matter from XENON10, Phys. Rev. Lett. 109, 021301 (2012).
- [15] E. Aprile *et al.* (XENON Collaboration), Light Dark Matter Search with Ionization Signals in XENON1T, Phys. Rev. Lett. **123**, 251801 (2019).
- [16] P. Agnes et al. (The DarkSide Collaboration), Constraints on Sub-GeV Dark-Matter–Electron Scattering from the DarkSide-50 Experiment, Phys. Rev. Lett. 121, 111303 (2018).
- [17] A. Aguilar-Arevalo, D. Amidei, D. Baxter, G. Cancelo, B. A. Cervantes Vergara *et al.* (DAMIC Collaboration), Constraints on Light Dark Matter Particles Interacting with Electrons from DAMIC at SNOLAB, Phys. Rev. Lett. 123, 181802 (2019).
- [18] L. Barak, I. M. Bloch, M. Cababie, G. Cancelo, L. Chaplinsky, F. Chierchie *et al.* (SENSEI Collaboration), SENSEI: Direct-Detection Results on sub-GeV Dark Matter from a New Skipper CCD, Phys. Rev. Lett. 125, 171802 (2020).
- [19] T. Emken, R. Essig, C. Kouvaris, and M. Sholapurkar, Direct detection of strongly interacting sub-GeV dark matter via electron recoils, J. Cosmol. Astropart. Phys. 09 (2019) 070.
- [20] C. Fu, X. Cui, X.Zhou, X.Chen, Y. Chen, D. Fang et al. (PandaX-II Collaboration), Spin-Dependent Weakly-Interacting-Massive-Particle–Nucleon Cross Section Limits from First Data of PandaX-II Experiment, Phys. Rev. Lett. 118, 071301 (2017); 120, 049902(E) (2018).
- [21] C. Fu, X. Zhou, X. Chen, Y. Chen, X. Cui *et al.* (PandaX Collaboration), Limits on Axion Couplings from the First 80 Days of Data of the PandaX-II Experiment, Phys. Rev. Lett. **119**, 181806 (2017).
- [22] X. Chen, A. Abdukerim, W. Chen, Y. Chen, X. Cui, D. Fang et al. (PandaX-II Collaboration), Exploring the dark matter inelastic frontier with 79.6 days of PandaX-II data, Phys. Rev. D 96, 102007 (2017).
- [23] X. Cui et al. (PandaX-II Collaboration), Dark Matter Results from 54-Ton-Day Exposure of PandaX-II Experiment, Phys. Rev. Lett. 119, 181302 (2017).
- [24] J. Xia et al. (PandaX-II Collaboration), PandaX-II constraints on spin-dependent WIMP-nucleon effective interactions, Phys. Lett. B 792, 193 (2019).
- [25] X. Ren, L. Zhao, A. Abdukerim, X. Chen, Y. Chen *et al.* (PandaX-II Collaboration), Constraining Dark Matter

- Models with a Light Mediator at the PandaX-II Experiment, Phys. Rev. Lett. **121**, 021304 (2018).
- [26] Q. Wang *et al.* (PandaX-II Collaboration), An improved evaluation of the neutron background in the PandaX-II experiment, Sci. China Phys. Mech. Astron. **63**, 231011 (2020).
- [27] K. Ni et al. (PandaX-II Collaboration), Searching for neutrino-less double beta decay of ¹³⁶Xe with PandaX-II liquid xenon detector, Chin. Phys. C 43, 113001 (2019).
- [28] Q. Wang *et al.* (PandaX-II Collaboration), Results of dark matter search using the full PandaX-II exposure, Chin. Phys. C **44**, 125001 (2020).
- [29] X. Zhou et al. (PandaX-II Collaboration), A search for solar axions and anomalous neutrino magnetic moment with the complete PandaX-II data, Chin. Phys. Lett. 38, 011301 (2021).
- [30] See Supplemental Material at http://link.aps.org/supplemental/10.1103/PhysRevLett.126.211803 for the systematic uncertainty of this light DM-electron scattering analysis.
- [31] Q. Wu et al., Update of the trigger system of the PandaX-II experiment, J. Instrum. 12, T08004 (2017).
- [32] M. Szydagis, N. Barry, K. Kazkaz, J. Mock, D. Stolp, M. Sweany, M. Tripathi, S. Uvarov, N. Walsh, and M. Woods, NEST: a comprehensive model for scintillation yield in liquid xenon, J. Instrum. 6, P10002 (2011).
- [33] M. Szydagis, C. Levy, G. M. Blockinger, A. Kamaha, N. Parveen, and G. R. C. Rischbieter, Investigating the XENON1T low-energy electronic recoil excess using NEST, Phys. Rev. D 103, 012002 (2021).
- [34] Noble element simulation technique, http://nest.physics .ucdavis.edu/download/calculator.
- [35] E. Aprile, K. L. Giboni, P. Majewski, K. Ni, and M. Yamashita, Observation of anticorrelation between scintillation and ionization for MeV gamma rays in liquid xenon, Phys. Rev. B 76, 014115 (2007).
- [36] B. Yan et al., Determination of responses of liquid xenon to low energy electron and nuclear recoils using the pandax-ii detector, arXiv:2102.09158.
- [37] D. S. Akerib *et al.*, Ultralow energy calibration of LUX detector using ¹²⁷Xe electron capture, Phys. Rev. D 96, 112011 (2017).
- [38] Direct detection of sub-GeV dark matter, http://ddldm .physics.sunysb.edu/ddlDM/.
- [39] M. K. Pandey, L. Singh, C.-P. Wu, J.-W. Chen, H.-C. Chi, C.-C. Hsieh, C.-P. Liu, and H. T. Wong, Constraints from a many-body method on spin-independent dark matter scattering off electrons using data from germanium and xenon detectors, Phys. Rev. D 102, 123025 (2020).
- [40] R. Essig, T. Volansky, and T.-T. Yu, New constraints and prospects for sub-GeV dark matter scattering off electrons in xenon, Phys. Rev. D **96**, 043017 (2017).
- [41] H. Zhang *et al.* (PandaX Collaboration), Dark matter direct search sensitivity of the PandaX-4T experiment, Sci. China Phys. Mech. Astron. **62**, 31011 (2019).
- [42] Q. Arnaud, E. Armengaud, C. Augier, A. Benoît, L. Bergé *et al.* (EDELWEISS Collaboration), First Germanium-Based Constraints on Sub-MeV Dark Matter with the EDELWEISS Experiment, Phys. Rev. Lett. **125**, 141301 (2020).