

CHCRUS

This is the accepted manuscript made available via CHORUS. The article has been published as:

Searching for Flavor Dependence in Nuclear Quark Behavior

J. Arrington and N. Fomin Phys. Rev. Lett. **123**, 042501 — Published 22 July 2019 DOI: 10.1103/PhysRevLett.123.042501

Searching for flavor dependence in nuclear quark behavior

J. Arrington^{1, *} and N. Fomin^{2, †}

¹Physics Division, Argonne National Laboratory, Argonne, IL 60439 ²University of Tennessee, Knoxville, TN 37996

(Dated: July 2, 2019)

The observed correlation between the EMC effect and the contribution of short-range correlations (SRCs) in nuclei suggests that the modification of the quark distributions of bound protons and neutrons might occur within SRCs. This raises the possibility that the EMC effect may have an isospin dependence arising from the np dominance of SRCs. We discuss previous attempts to test this possibility and perform a new analysis of existing data. We find no experimental support for the observation of an isospin dependence of the EMC effect.

In many situations, the atomic nucleus is relatively well described as a collection of independent protons and neutrons, bound together through their mean-field interactions. While this picture gives a good description of several properties of nuclei, there are observables that indicate a more complex underlying nature. Electron scattering measurements of proton knockout from individual shells have shown that valence shells are only partially occupied while empty shells are partially filled [1]. Other measurements, associated with energetic nucleons in nuclei, as well as studies of the nuclear quark distributions, show deviations from this simple but frequently effective approximation.

When the quark distributions in nuclei, represented by parton distribution functions (pdfs), were first measured [2], it was expected that the nuclear pdfs would be nearly equal to the incoherent sum of the proton and neutron pdfs. Deviations were expected to occur at large values of Bjorken-x, the fraction of the nucleon's longitudinal momentum carried by struck quark, due to smearing arising from the finite momentum of the bound nucleons. However, data from the EMC collaboration and later, other experiments [2–4] also observed a suppression of the quark distributions in the region 0.3 < x < 0.7 in nuclei relative to the deuteron. This depletion of highmomentum quarks, known as the "EMC effect", increases with x over this region, and grows with the mass of the nucleus. Despite decades of study, the origin of the EMC effect is not vet known, but recent data showing identical nuclear dependence for high-momentum nucleons hint that the source of the EMC effect may live within these short-distance NN configurations [5–10].

The short-distance part of the nucleon-nucleon interaction includes a hard short-range repulsive core as well as strong intermediate-range tensor attraction [11]. These strong interactions between nucleons at short distance yield high-momentum components in the nucleon momentum distributions in nuclei that are not included in mean-field treatment [12, 13]. Inclusive electron scattering from nuclei at large momentum transfer and low energy transfer are sensitive to these high-momentum components [7, 14–16]. The universal behavior of scattering from nuclei in these kinematics [6, 17–19] supports the hypothesis that these contributions come from twobody interactions that generate pairs of nucleons with high back-to-back momenta, referred to a short-range correlations (SRCs) [15]. In addition, two-nucleon knockout measurements [20–22] demonstrate that these highmomentum components are dominated by interactions between neutrons and protons, suggesting that the tensor interaction is the most important part of the N-Ninteraction in these measurements [23].

Early observations of both the EMC effect [4] and the presence of SRCs [17-19] in nuclei showed an A dependence that scaled roughly with the average nuclear density [15, 24, 25]. This situation changed with a new generation of measurements at Jefferson Laboratory, where precision measurements of both the EMC effect [5] and strength of SRCs [6] were made in a set of light nuclei. First, it was observed that the EMC effect in ⁹Be was much larger than one would expect for this very lowdensity nucleus. It was pointed out that even if the EMC effect depends on density, the *average* nuclear density may not be the most relevant quantity. ⁹Be has strong α clustering [26], with a significant component that looks like ⁴He nuclei plus an additional neutron. If one pictures ⁹Be as a 3-body system (two α clusters and one neutron), one obtains a low average density even though most of the nucleons are in the dense α clusters. Note that when discussing the size of the EMC effect, we will use the convention introduced in Ref. [5], the slope of $R_{EMC}(x) = (\sigma_A/A)/(\sigma_D/2)$ in the region where the ratio falls linearly, roughly 0.3 < x < 0.7. This yields a measure of the relative drop of the large-x structure function ratio relative to the 'no EMC effect' value of $R_{EMC} = 1$, under the assumption that the longitudinalto-transverse cross section ratio is A independent.

Shortly after this observation for the EMC effect, a similar pattern was observed in measurements of SRCs in light nuclei [6]. This correlation between the number of SRC pairs and the size of the EMC effect suggested the possibility of a closer connection between these two effects. Broadly speaking, there are two classes of hypotheses that have been proposed [27]. The local density (LD) picture assumes that the EMC effect is driven by the presence of nucleons in close proximity, e.g. through quark exchange in overlapping nucleons, and thus the EMC-SRC correlation exists because both phenomena are driven by short-distance configurations. The high virtuality (HV) picture supposes that the EMC effect is a result of high-momentum nucleons, e.g. due to large off-shell effects in highly-virtual nucleons, and is thus directly sensitive to the contribution of SRCs.

Understanding the connection between the EMC effect and SRCs can have significant implications. The dominance of np pairs in SRCs suggests that the absolute contribution of high-momentum protons and neutrons in nuclei is nearly identical, meaning that the *fractional* contributions can be different in non-isoscalar nuclei [8– 10]. If a larger fraction of the protons in a neutron-rich nucleus have high momenta, and the EMC effect is a result of these high-momentum nucleons (the HV picture), then the enhanced EMC effect for the protons will generate a flavor dependence, with up quarks showing a greater modification than *down* quarks. This has potential consequences for neutrino scattering and quarklevel observables in non-isoscalar nuclei [28–30]. Finally, an improved understanding of the nuclear effects in the deuteron is critical to the extraction of a wide range of neutron structure observables [31, 32], and an improved understanding of the A dependence of the EMC effect will allow us to constrain these effects in the deuteron.

The observed np dominance of SRC pairs and its correlation to the size of the EMC effect is not the only reason to expect isospin dependence in the latter phenomenon. The expectation for the EMC effect in protons to be larger than for neutrons in neutron-rich nuclei has been predicted by calculations [28, 29] and is a natural consequence of many simple pictures of the EMC effect [8, 30, 33]. However, at this point there is no data that provides direct evidence for an isospin dependence in the EMC effect. While data show np dominance for the high-momentum SRCs in nuclei, no data exist to tell us whether this np dominance also exists in the shortdistance but low-momentum components of the nuclear wave function. While the HV hypothesis must show npdominance, the LD explanation could show similar behavior or be isospin independent with all short-distance pairs (nn, pp, and np) contributing equally. Because we are comparing the HV and LD hypotheses in the context of understanding isospin dependence of the EMC effect, we take the extreme limits (100% np dominance for HV, complete isospin independence for LD) as the natural test cases. For this analysis, the EMC effect is assumed to be isospin independent in the LD picture, with the shortdistance contributions taken to be identical for pp, np, and nn pairs.

A previous work examined the quality of the observed proportionality between the SRCs and the EMC effect for the HV and LD models [27]. In the HV model, one assumes that only np pairs contribute to the EMC effect, yielding an isospin-dependent effect in non-isoscalar nuclei. In this case, the EMC effect should directly correlate with a_2 [6], which measures the relative contribution of high-momentum nucleons.

In the LD model, the EMC effect is taken to be isospin independent, with all short-distance NN configurations contributing. The EMC effect should then correlate to the number of short-distance pairs, independent of their isospin structure or their relative momentum. Ref. [6] extracted the number of SRCs, R_{2N} by applying a correction to a_2 to account for the center-of-mass motion of the pair. As these SRCs are mainly np pairs, we then scale R_{2N} by the ratio of np pairs to total possible number of NN pairs in the nucleus. This analysis [27] found that the LD model gave a more direct proportionality between the EMC effect and SRC measurements, but the difference was not significant enough to claim that the isospin-independent explanation was significantly favored.

A recent work [34] performed a related analysis under the assumption that modification to the nuclear structure function can be written as a modification to the sum of nucleon structure functions that is proportional to the number of SRC pairs, $n_{SRC}^A(\Delta F_2^p + \Delta F_2^n)$. Under these assumptions, this universal modification function can be derived from the measured EMC ratios and a_2 :

$$F_{univ}^{HV} = \frac{(\sigma_A/\sigma_D) - (Z-N)\frac{F_Z^2}{F_2^d} - N}{(A/2)a_2 - N}.$$
 (1)

As in ref. [34], isoscalar corrections are removed from published EMC ratios, according to the prescriptions used in the original data sets, and the F_2^p/F_2^d term in Eq. 1 accounts for this effect in a unified fashion for all data sets. In this analysis, we take $F_2^p/F_2^d =$ $F_2^p/(F_2^p + F_2^n)$ based on the F_2^n/F_2^p ratio from ref. [35]. This is a good approximation for x < 0.7, the region we use to measure the size of the EMC effect. Note that the authors of Ref. [34] use a_2 , rather than R_{2N} in the universal function. One might argue that R_{2N} is more appropriate if examining high virtuality rather than high momentum, but we keep a_2 for consistency with Ref. [34]. For this analysis we combine the a_2 values from Ref. [27] with the new values from recent CLAS data [34].

The universal function derived under these assumptions is shown for several nuclei in Fig. 1, yielding a fairly consistent underlying modification for all nuclei in the EMC effect region, 0.3 < x < 0.7. The universality of this function was taken as evidence of an isospin-dependent EMC effect in Ref. [34]. While this provides a consistency check on the isospin-dependent assumption, the authors did not perform a similar check for an isospin-independent assumption to compare the two hypotheses.

Following the approach taken in Ref. [27], we extract universal functions to test both the HV and LD hypothe-

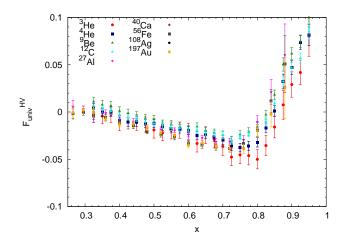


FIG. 1. Universal EMC effect function derived assuming npdominance in the EMC effect. Note that for consistency with the analysis of Ref. [34], the ³He ratio is shifted up by 3%based on the analysis of Ref. [36].

ses. The HV hypothesis implies that the EMC effect is generated directly by the high-momentum contributions from SRC, yielding an excess EMC effect for protons in neutron-rich nuclei due to the np dominance of SRCs, and is tested by the approach of Eq. 1. We use a modified universal function to test the LD hypothesis,

$$F_{univ}^{LD} = \frac{R_{EMC} - 1}{R_{2N} \frac{A(A-1)}{2ZN} - 1}.$$
 (2)

This assumes that the fractional modification of the proton and neutron structure functions are the same $(\Delta F_2^N/F_2^N = \Delta F_2^P/F_2^P)$; an additional assumption not included in the analysis of Ref. [27] which dealt only with the slopes and not the EMC ratios directly.

For consistency with the HV approach (Eq. 1), isoscalar corrections were applied to all data sets in a consistent manner, i.e. we first remove the isoscalar corrections applied in the original publication, then applied a consistent isoscalar correction to all data:

$$C_{isospin} = \frac{ZF_2^p + NF_2^n}{A/2(F_2^p + F_2^n)},$$
(3)

where F_2^n/F_2^p is taken from Ref. [35]. In Eq. 2, we start with R_{2N} , which represents the number of highmomentum pairs (dominantly np) and scale to the total number of potential NN pairs with the factor (A(A - 1)/2)/(ZN). R_{2N} is obtained by applying the correction of Ref. [6] to the a_2 values from [27, 34].

The LD-based universal function extracted according to Eq. 2 is shown in Fig. 2. As with the HV-based analysis, the data are in good agreement for 0.3 < x < 0.7. To more carefully examine the 'universality' of the HV and LD universal functions, we take the slope between x = 0.3 and x = 0.7 and plot this as a function of A in Figure 3. A linear fit shows that the LD model yields a

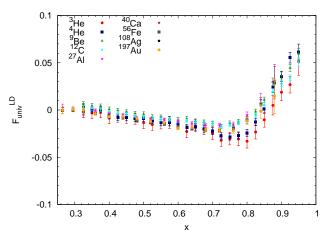


FIG. 2. Universal EMC effect function assuming a local density model with isospin independence.

universal function that does not show a significant variation with A, while the HV model of Ref. [34] yields a slope that is nearly 2 standard deviations from zero. While this indication of an A dependence under the HV assumption is relatively modest and cannot be taken as strongly favoring for the LD hypothesis, it cannot be said to favor the np-dominance model. As noted earlier, one could use R_{2N} instead of a_2 in the HV universal function. Doing so increases the extracted slope values and yields an Adependence slightly in excess of two standard deviations, but this does not significantly impact the conclusions of the comparison.

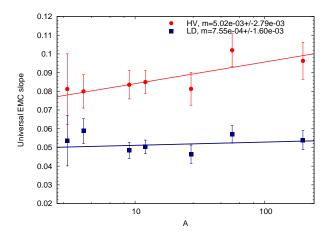


FIG. 3. Universal EMC slopes for the LD and HV analysis approaches as a function of A. Slopes are quoted from a fit to the universal function for 0.3 < x < 0.7. The A dependence for both universal functions is fit to the form $slope(A) = m \times ln(A) + b$.

Ref. [34] also examines the isospin dependence of the EMC effect in a second way. The authors modify the EMC effect slope by using the ratio of cross sections per proton (or neutron) rather than the conventional cross section ratio per nucleon. The use of the slope as a measure of the EMC effect was proposed [5] based on the observation that the EMC effect for 0.3 < x < 0.7 had a universal x dependence, with only the scale of the deviations from $R_{EMC} = 1$ varying with the nucleus. In this definition, the slope is implicitly normalized by this 'no EMC effect' expectation, $R_{EMC} = 1$ when taking the cross section per nucleon. The 'no EMC effect' expectation, even though the relative modification of the nuclear pdf would not.

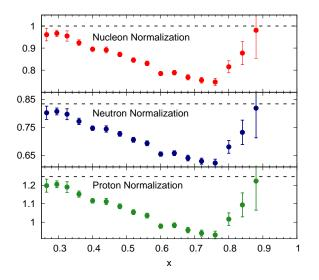


FIG. 4. EMC effect for gold, shown using several different normalizations. Top plot is the usual per nucleon ratio, $(\sigma_A/A)/(\sigma_D/2)$, middle bottom plot utilize per neutron and per proton normalizations, respectively: $(\sigma_A/N, Z)/(\sigma_D)$. The data are identical up to an overall normalization factor (1.0, 0.834, and 1.247, respectively), and while the absolute slope (-0.506, -0.423, and -0.631) scales with the normalization, the relative modification of the ratio relative to the 'no EMC effect' values (indicated by dotted lines) are identical (-0.506).

To illustrate this, Figure 4 shows the EMC ratios for gold, comparing the conventional per-nucleon cross section ratios to ones normalized per-proton and perneutron. The ratios are identical up to a scaling factor, which changes the normalization and slope, but not the slope relative to the normalization. Thus, the change in the absolute slope does not reflect a change in the relative nuclear pdf modification. Making explicit the normalization to the 'no EMC effect' ratio, one recovers identical modifications in each case.

While there are many reasons to expect an isospindependent EMC effect in non-isoscalar nuclei [8, 28], there are presently no data that isolate the proton and neutron (or up- and down-quark) contributions. Examining the EMC-SRC correlation under different assumptions about their microscopic connection is one way to attempt to compare the HV (np-dominance) and LD (isospin-independent) pictures of the underlying physics. An initial in-depth examination [27] of the correlation suggested that the LD model yielded a better correlation, but the differences were not large enough to argue that it was strongly favored over the HV model. Our new analysis, following Ref. [34] but examining both the LD (isospin independent) and HV (isospin dependent) hypotheses again favors the LD model, in that the data are consistent with a truly universal function, while the HV model is best fit with a small A dependence. Additional data are needed to study the isospin dependence of the EMC effect. Clear knowledge of this dependence would impact other measurements utilizing DIS from nuclei [28, 29], as well as provide insight into the origin of the EMC effect and its connection to the SRCs.

Upcoming approved Jefferson Lab experiments will better map out the EMC-SRC correlation, increasing the sensitivities of the tests presented here. Measurements of the EMC effect [37] and SRCs [38] in both light ($A \leq 12$) nuclei and medium-to-heavy ($A \geq 40$) nuclei, will provide a broader data set with which to examine the EMC-SRC correlation. In addition, these experiments will include nuclei that vary the neutron-to-proton ratio for nuclei with similar masses, allowing a cleaner separation of the A dependence and N/Z dependence of both SRCs and the EMC effect.

A more direct test is a pdf comparison of mirror nuclei, e.g. using recently taken data on ³H and ³He [39]. Here, the isospin structure of the target appears in two ways: as a difference between the free proton and neutron structure functions and through the potential difference in their modification in the nucleus. Detailed studies suggest that this comparison is more sensitive to the ratio F_2^n/F_2^p [40]. In the future, a precise and model-independent understanding of F_2^n/F_2^p for free nucleons would allow direct searches for an isospin-dependent EMC effect.

Other paths to probe the flavor dependence of the EMC effect include pion-induced Drell-Yan scattering [41] and flavor tagged measurements of the EMC effect [42–44]. Perhaps the cleanest way to isolate the isospin dependence of the EMC effect is through measurements of parity-violating deeply inelastic scattering (PVDIS) from non-isoscalar nuclei. For this measurement, the parity-violating asymmetry is well understood except for the potential modification of the up- and downquark distributions in a non-isoscalar nuclei [29, 30]. Such a measurements would be possible, e.g. on ⁴⁸Ca, using the SoLID spectrometer proposed for PVDIS measurements on the deuteron and proton [45, 46].

In conclusion, while interesting and suggestive data exist, the exact nature of the connection between the EMC effect and SRCs has not been illuminated, nor has the isospin dependence or lack thereof for the former been established. The upcoming suite of EMC effect measurements at Jefferson Lab is designed elucidate the nature of the EMC effect and its potential connection to the shortrange structure of the nucleus by examining a range of sensitive observables [30].

This work was supported by the U.S. Department of Energy, Office of Science, Office of Nuclear Physics, under contracts DC-AC02-06CH11357 and DE-SC0013615.

* johna@anl.gov

[†] nfomin@utk.edu

- L. Lapikas, Quasi-elastic electron scattering off nuclei, Nuclear physics. Proceedings, International Conference, Wiesbaden, Germany, July 26 - August 1, 1992, Nucl. Phys. A553, 297c (1993).
- [2] J. J. Aubert *et al.* (European Muon Collaboration), The ratio of the nucleon structure functions $F2_n$ for iron and deuterium, Phys. Lett. **B123**, 275 (1983).
- [3] A. Bodek *et al.*, Electron scattering from nuclear targets and quark distributions in nuclei, Phys. Rev. Lett. 50, 1431 (1983).
- [4] J. Gomez *et al.*, Measurement of the A-dependence of deep inelastic electron scattering, Phys. Rev. D 49, 4348 (1994).
- [5] J. Seely *et al.*, New measurements of the EMC effect in very light nuclei, Phys. Rev. Lett. **103**, 202301 (2009).
- [6] N. Fomin *et al.*, New measurements of high-momentum nucleons and short-range structures in nuclei, Phys. Rev. Lett **108**, 092502 (2012).
- [7] J. Arrington, D. W. Higinbotham, G. Rosner, and M. Sargsian, Hard probes of short-range nucleon-nucleon correlations, Prog. Part. Nucl. Phys. 67, 898 (2012).
- [8] J. Arrington, Short-range correlations and their implications for isospin-dependent modification of nuclear quark distributions, *Proceedings*, 21st International Conference on Few-Body Problems in Physics (FB21): Chicago, IL, USA, May 18-22, 2015, EPJ Web Conf. 113, 01011 (2016).
- [9] O. Hen, G. A. Miller, E. Piasetzky, and L. B. Weinstein, Nucleon-Nucleon Correlations, Short-lived Excitations, and the Quarks Within, Rev. Mod. Phys. 89, 045002 (2017).
- [10] N. Fomin, D. Higinbotham, M. Sargsian, and P. Solvignon, New Results on Short-Range Correlations in Nuclei, Ann. Rev. Nucl. Part. Sci. 67, 129 (2017).
- [11] R. B. Wiringa, V. G. J. Stoks, and R. Schiavilla, An Accurate nucleon-nucleon potential with charge independence breaking, Phys. Rev. C51, 38 (1995).
- [12] O. Benhar, A. Fabrocini, S. Fantoni, and I. Sick, Spectral function of finite nuclei and scattering of GeV electrons, Nucl. Phys. A579, 493 (1994).
- [13] C. Ciofi degli Attiand S. Simula, Realistic model of the nucleon spectral function in few and many nucleon systems, Phys. Rev. C53, 1689 (1996).
- [14] L. L. Frankfurtand M. I. Strikman, High-energy phenomena, short range nuclear structure and QCD, Phys. Rept. 76, 215 (1981).
- [15] L. L. Frankfurtand M. I. Strikman, Hard nuclear processes and microscopic nuclear structure, Phys. Rept. 160, 235 (1988).

- [16] M. M. Sargsian *et al.*, Hadrons in the nuclear medium, J. Phys. **G29**, R1 (2003).
- [17] L. L. Frankfurt, M. I. Strikman, D. B. Day, and M. Sargsian, Evidence for short range correlations from high Q^2 (e, e') reactions, Phys. Rev. C 48, 2451 (1993).
- [18] K. S. Egiyan *et al.*, Observation of nuclear scaling in the (e, e') reaction at $x_b > 1$, Phys. Rev. C **68**, 014313 (2003).
- [19] K. S. Egiyan *et al.*, Measurement of 2- and 3-nucleon short range correlation probabilities in nuclei, Phys. Rev. Lett. **96**, 082501 (2006).
- [20] R. Shneor *et al.*, Investigation of proton-proton shortrange correlations via the C-12(e, e-prime pp) reaction, Phys. Rev. Lett. **99**, 072501 (2007).
- [21] R. Subedi *et al.*, Probing Cold Dense Nuclear Matter, Science **320**, 1476 (2008).
- [22] I. Korover *et al.*, Probing the Repulsive Core of the Nucleon-Nucleon Interaction via the ${}^{4}He(e,e'pN)$ Triple-Coincidence Reaction, Phys. Rev. Lett. **113**, 022501 (2014).
- [23] R. Schiavilla, R. B. Wiringa, S. C. Pieper, and J. Carlson, Tensor Forces and the Ground-State Structure of Nuclei, Phys. Rev. Lett. 98, 132501 (2007).
- [24] D. B. Day *et al.*, Nuclear matter response function, Phys. Rev. C 40, 1011 (1989).
- [25] I. Sickand D. Day, The EMC effect of nuclear matter, Phys. Lett. B274, 16 (1992).
- [26] K. Arai, Y. Ogawa, Y. Suzuki, and K. Varga, Structure of the mirror nuclei Be-9 and B-9 in a microscopic cluster model, Phys. Rev. C 54, 132 (1996).
- [27] J. Arrington, A. Daniel, D. Day, N. Fomin, D. Gaskell, and P. Solvignon, A detailed study of the nuclear dependence of the EMC effect and short-range correlations, Phys. Rev. C86, 065204 (2012).
- [28] I. C. Cloet, W. Bentz, and A. W. Thomas, Isovector EMC effect explains the NuTeV anomaly, Phys. Rev. Lett. 102, 252301 (2009).
- [29] I. C. Cloet, W. Bentz, and A. W. Thomas, Parityviolating DIS and the flavour dependence of the EMC effect, Phys. Rev. Lett. 109, 182301 (2012).
- [30] I. C. Clot *et al.*, Exposing Novel Quark and Gluon Effects in Nuclei, (2019), arXiv:1902.10572 [nucl-ex].
- [31] J. Arrington, J. Rubin, and W. Melnitchouk, How well do we know the neutron structure function?, Phys. Rev. Lett. 108, 252001 (2012).
- [32] J. F. Owens, A. Accardi, and W. Melnitchouk, Global parton distributions with nuclear and finite- Q^2 corrections, Phys. Rev. **D87**, 094012 (2013).
- [33] S. Malace, D. Gaskell, D. W. Higinbotham, and I. Cloet, The Challenge of the EMC Effect: existing data and future directions, Int. J. Mod. Phys. E23, 1430013 (2014).
- [34] B. Schmookler *et al.*, Modified structure of protons and neutrons in correlated pairs, Nature 566, 354 (2019).
- [35] J. Arrington, F. Coester, R. Holt, and T.-S. Lee, Neutron Structure Functions, J. Phys. G36, 025005 (2009).
- [36] S. A. Kulaginand R. Petti, Structure functions for light nuclei, Phys. Rev. C 82, 054614 (2010).
- [37] J. Arrington, A. Daniel, D. Gaskell, and N. Fomin, Jefferson Lab experiment E12-10-008 (2010).
- [38] J. Arrington, D. Day, N. Fomin, and P. Solvignon, Jefferson Lab experiment E12-06-105 (2006).
- [39] G. G. Petratos, J. Arrington, M. Katramatou, and R. Meekins, D. Ransom, Jefferson Lab experiment E12-10-103 (2010).
- [40] I. R. Afnan *et al.*, Deep inelastic scattering from a = 3

nuclei and the neutron structure function, Phys. Rev. C 68, 035201 (2003).

- [41] D. Dutta, J. C. Peng, I. C. Cloet, and D. Gaskell, Pioninduced Drell-Yan processes and the flavor-dependent EMC effect, Phys. Rev. C83, 042201 (2011).
- [42] D. Dutta, D. Gaskell, and K. Hafidi, Jefferson Lab proposal E12-09-004 (2009).
- [43] W.-C. Chang, I. Cloet, D. Dutta, and J.-C. Peng, Prob-

ing Flavor-Dependent EMC Effect with W Boson Production, Phys. Lett. **B720**, 188 (2013).

- [44] W. Armstrong *et al.*, Tagged EMC Measurements on Light Nuclei, (2017), jefferson Lab experiment E12-17-012, arXiv:1708.00891 [nucl-ex].
- [45] P. Souder, Jefferson Lab experiment E12-10-007 (2010).
- [46] S. Riordan, J. Arrington, and R. Beminiwattha, Jefferson Lab proposal E12-16-006 (2016).