

This is the accepted manuscript made available via CHORUS. The article has been published as:

## Sorting Photons by Radial Quantum Number

Yiyu Zhou, Mohammad Mirhosseini, Dongzhi Fu, Jiapeng Zhao, Seyed Mohammad Hashemi Rafsanjani, Alan E. Willner, and Robert W. Boyd

Phys. Rev. Lett. **119**, 263602 — Published 28 December 2017

DOI: [10.1103/PhysRevLett.119.263602](https://doi.org/10.1103/PhysRevLett.119.263602)

# Sorting photons by radial quantum number

Yiyu Zhou,<sup>1</sup> Mohammad Mirhosseini,<sup>1,\*</sup> Dongzhi Fu,<sup>1,2</sup> Jiapeng Zhao,<sup>1</sup>  
Seyed Mohammad Hashemi Rafsanjani,<sup>1</sup> Alan E. Willner,<sup>3</sup> and Robert W. Boyd<sup>1,4</sup>

<sup>1</sup>*The Institute of Optics, University of Rochester, Rochester, New York 14627, USA*

<sup>2</sup>*Key Laboratory for Quantum Information and Quantum Optoelectronic Devices,*

*Department of Applied Physics, Xi'an Jiaotong University, Xi'an, Shaanxi Province, 710049, China*

<sup>3</sup>*Department of Electrical Engineering, University of Southern California, Los Angeles, CA 90089, USA*

<sup>4</sup>*Department of Physics, University of Ottawa, Ottawa, Ontario K1N 6N5, Canada*

(Dated: December 5, 2017)

The Laguerre-Gaussian (LG) modes constitute a complete basis set for representing the transverse structure of a paraxial photon field in free space. Earlier workers have shown how to construct a device for sorting a photon according to its azimuthal LG mode index, which describes the orbital angular momentum (OAM) carried by the field. In this paper we propose and demonstrate a mode sorter based on the fractional Fourier transform (FRFT) to efficiently decompose the optical field according to its radial profile. We experimentally characterize the performance of our implementation by separating individual radial modes as well as superposition states. The reported scheme can, in principle, achieve unit efficiency and thus can be suitable for applications that involve quantum states of light. This approach can be readily combined with existing OAM mode sorters to provide a complete characterization of the transverse profile of the optical field.

In the recent years, the transverse structure of optical photons has been established as a resource for storing and communicating quantum information [1]. In contrast to the two-dimensional Hilbert space of polarization, it takes an unbounded Hilbert space to provide a mathematical representation for the transverse structure of the optical field. The large information capacity of structured photons has been recently utilized to enhance quantum key distribution (QKD) [2–5] and a multitude of other applications [6–10]. The orbital angular momentum (OAM) modes have become increasingly popular for implementing multi-dimensional quantum states due to the relative ease in generation [11], manipulation [12], and characterization of these modes [13, 14].

Although the OAM modes provide a basis set for representing the azimuthal structure of photons, they cannot completely span the entire transverse state space, which encompasses an extra (radial) degree of freedom. The Laguerre-Gaussian (LG) mode functions provide a basis to fully represent the spatial structure of the transverse field [15–17]. These modes are characterized by two numbers, the radial mode index  $p \in \{0, 1, 2, \dots\}$  and the azimuthal mode index  $\ell \in \{0, \pm 1, \pm 2, \dots\}$ . While the azimuthal number  $\ell$  is well studied due to its association with the OAM of light [16], the radial index  $p$  has so far remained relatively unexplored. The quantum coherence of photons in a superposition of orthogonal radial modes has been recently demonstrated in the context of quantum communication and high-dimensional entanglement [17–19]. The radial LG modes also hold a number of promising features, and have been studied in the contexts of self-healing [20], superresolution [21], and hyperbolic momentum charge [22]. Despite the growing theoretical interests in utilizing the radial structure of photons, the experimental realizations have thus far been impeded because of the difficulty of measuring these modes.

The initial step in characterization of the radial degree of freedom of light is to find a radial mode spectrum, i.e. to find

the probability  $P(p)$  of having the state prepared in mode index  $p$ . This information can be, in principle, obtained by performing a series of projective measurements. However, the most straightforward method for implementing the projective measurement of a radial LG mode requires shaping the amplitude of the incoming light beam, and the resulting loss makes this approach unsuitable for operation at the single-photon level [23]. In addition to this technical difficulty, the projective measurement of a photon results in its absorption [10]. This inherently limits the success rate to  $1/d$  in a  $d$ -dimensional state space, a rate that does not scale well with the size of the Hilbert space. An alternative approach for characterizing the radial mode structure is to sort an unknown incoming photon by its radial quantum number. A radial mode sorter would route the photon to a distinct output that is indexed by the value of its radial quantum number  $p$ , and is thus capable of performing parallel projective measurements with a success rate of unity. Previous work has shown the possibility of sorting of the radial index of LG modes using a random scatterer [24]. However, the typical efficiency in this approach was found to be a quite low as a consequence of the strong multi-mode nature of the scattering process.

Here, we propose and demonstrate a unitary mode sorter for the radial quantum number  $p$ . Our approach relies on a key property of the Laguerre-Gaussian modes: the dependence of the effective phase velocity on the radial quantum number  $p$ . We use a set of refractive optical elements to induce the fractional Gouy phase by realizing a fractional Fourier transform (FRFT) module [25]. The FRFT module is then combined with a Mach-Zehnder interferometer that can discriminate the modes based on the magnitude of the induced phase. Our experiment can be understood as an implementation of the theoretical recipe recently developed in Ref. [26]. We provide experimental results demonstrating the ability to sort individual and superposition states residing in the 4-dimensional state space of  $p \in \{0, 1, 2, 3\}$ . Furthermore, we show that our im-

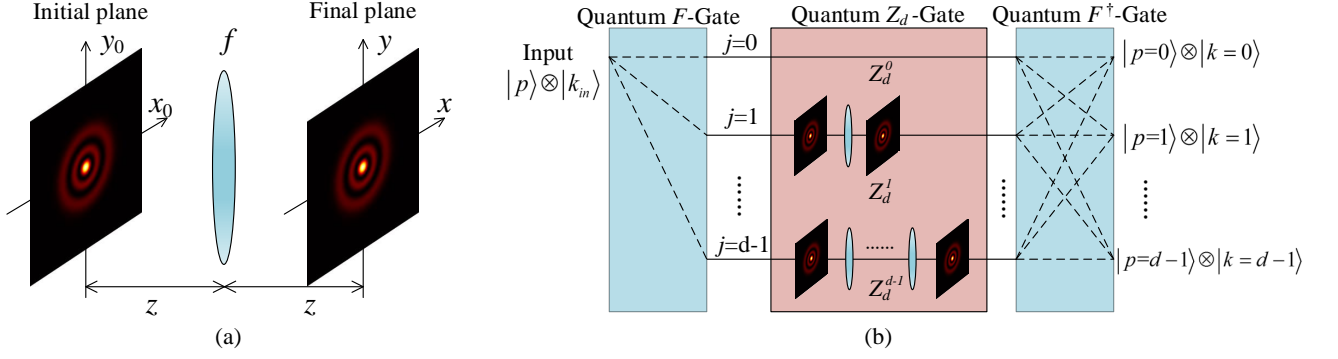


FIG. 1. (a). Realization of the fractional Fourier transformation (FRFT) with a single lens. The Laguerre-Gaussian functions are the eigenmodes of the FRFT and thus maintain their shape under this transformation. Here a  $p = 2$  mode is shown as an example. (b). A  $d$ -dimensional quantum sorter composed of a discrete  $F$ -gates and a  $Z_d$ -gate. The  $Z_d$ -gate is implemented by the FRFT in our experiment. Note that the design can be simplified by replacing the first  $F$ -gate with an 1-to- $d$  beam splitter, which is permissible because the system has only one effective input port.

plementation can be combined with the existing methods of sorting OAM to provide full characterization of the transverse structure of the light field.

To understand the specifics of our implementation, we examine sorting from an operational point of view. Sorting is a unitary operation that bijectively maps input photons of different modes onto different output modes. One approach to realize such an operation is by successive application of a discrete Fourier transform (i.e.  $F$ -gate), a mode-dependent phase unit (i.e.  $Z_d$ -gate), and an inverse discrete Fourier transform element [26] (Note that we use the quantum gates and the bracket notation in order to provide a concise mathematical description for the evolution of spatial modes, and not for the purpose of describing the quantum state of the electromagnetic field). The discrete Fourier transform can be realized by a combination of beam-splitters and constant-phase elements (waveplates) [27, 28]. The remaining unit required for sorting the LG modes according to their radial index is a mode-dependent phase element i.e. a  $Z_d$ -gate.

We next describe how the  $Z_d$ -gates for the LG modes can be realized using a natural property of these modes in propagation. The mathematical form of the LG modes in cylindrical coordinates at the plane of the beam waist is given by [22]:

$$\text{LG}_{p\ell}(r, \theta) = \sqrt{\frac{2p!}{\pi(p+|\ell|)!}} \frac{1}{w_0} \left( \frac{\sqrt{2}r}{w_0} \right)^{|\ell|} \times \exp\left(-\frac{r^2}{w_0^2}\right) L_p^{|\ell|}\left(\frac{2r^2}{w_0^2}\right) e^{i\ell\theta} \quad (1)$$

where  $L_p^{|\ell|}$  is the generalized Laguerre polynomial and  $w_0$  is the beam waist radius. It is a well-known fact that these modes are eigenmodes of a family of linear transforms generalizing the Fourier transform. This family of operations are the Fractional Fourier transforms (FRFTs), and the characteristic equation for LG modes is given by [29, 30]

$$\mathcal{F}^a[\text{LG}_{p\ell}(r_0, \theta_0)] = \exp[-i(2p+|\ell|)a] \text{LG}_{p\ell}(r, \theta) \quad (2)$$

In the above equation  $a$  denotes the order of the FRFT and for a normal Fourier transform it is  $\pi/2$ . The phase term here can be interpreted as a modification of the effective phase velocity of the structured beam, and is reminiscent of the Gouy phase in laser physics. For the purposes of this paper we refer to this mode-dependent phase as the fractional Gouy phase [25, 31].

A simple operational unit of our mode sorter, consisting of a single lens accompanied with free-space propagation, can realize the FRFT (see Fig. 1 (a)) [32]. The propagation distance  $z$  and the lens focal length  $f$  are related to the FRFT order  $a$ , the wavelength  $\lambda$ , and the beam waist radius  $w_0$  through the following equations [29]:

$$z = \frac{\pi w_0^2}{\lambda} \tan \frac{a}{2}, \quad f = \frac{\pi w_0^2}{\lambda \sin a} \quad (3)$$

Upon propagation through this unit, radial modes will pick up a fractional Gouy phase that depends on their respective indices. Note that the corresponding phase depends on both the radial index as well as the OAM value. This dependence does not present a problem as one can use a Dove prism to cancel the  $\ell$ -dependence and thereby retain only the  $p$ -dependent phase [33].

Having examined the two building blocks, i.e. the discrete Fourier transform ( $F$ -gate) and the  $Z_d$ -gate, we can design a radial index mode sorter. A schematic representation of the concept is provided in Fig. 1 (b). Let us assume that  $\ell = 0$  and denote the LG mode by  $|p\rangle$ . We suppose that the dimension of the state space is  $d$ , and that  $p$  takes on the values  $0, 1, \dots, d-1$ . The output port for each mode is represented by a different ket  $|k\rangle$ , where  $k = 0, 1, \dots, d-1$ . Initially, all modes are present in the same input port  $|k_{in}\rangle$ , and the state vector is denoted by  $|p\rangle \otimes |k_{in}\rangle$ . To sort different modes according to their radial indices, we ensure that their output ports depend only on their radial indices. This operation can be expressed as  $|p\rangle \otimes |k_{in}\rangle \mapsto |p\rangle \otimes |k = p\rangle$ . The successive application of a discrete Fourier transform ( $F$ -gate), a  $Z_d$ -gate, and a  $F^\dagger$ -gate can realize this transformation. The explicit transformation

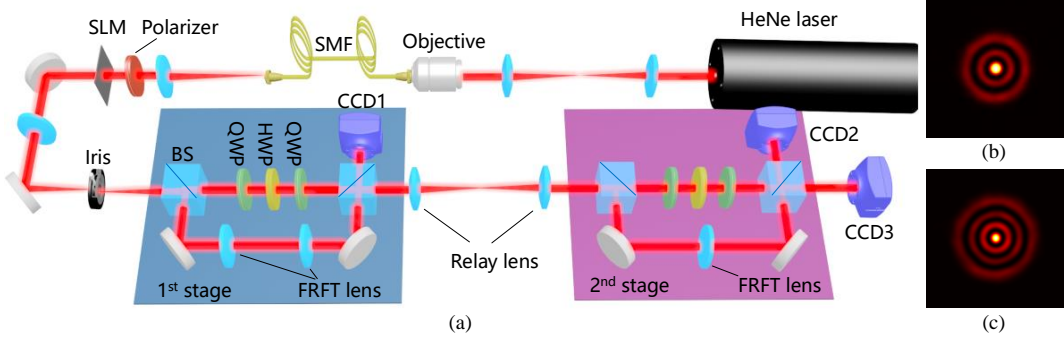


FIG. 2. (a) Schematics of the experimental setup. The radial mode is generated by a computer generated hologram (CGH) on the spatial light modulator (SLM). The quarter waveplate (QWP), half waveplate (HWP) and QWP combination works as a geometrical phase shifter. Further detail about the setup can be found in the Supplementary Material [29]. (b, c) The measured intensity profile of the generated  $p = 2$  and the  $p = 3$  modes.

that each gate provides is given below:

$$\begin{aligned} \hat{F} \left[ |p\rangle \otimes |k\rangle \right] &= \frac{1}{\sqrt{d}} \sum_{m=0}^{d-1} \exp \left( \frac{i2\pi mk}{d} \right) |p\rangle \otimes |m\rangle \\ \hat{Z}_d^j \left[ |p\rangle \otimes |k\rangle \right] &= \exp \left( \frac{i2\pi pj}{d} \right) |p\rangle \otimes |k\rangle. \end{aligned} \quad (4)$$

where  $\hat{F}$  and  $\hat{Z}_d$  indicates the  $F$ - and  $Z_d$ -gate respectively, and  $j$  is the order of the corresponding  $Z_d$ -gate. The  $F^\dagger$ -gate is the inverse  $F$ -gate. A  $Z_d$ -gate of order  $j$  is equivalent to  $j$  subsequent applications of the  $Z_d^1$ -gate [34].

In the first part of our implementation, we realize a binary version of our proposed radial sorter. By setting  $d = 2$  in Eq. (4), the setup reduces to an interferometer with a FRFT in one of the arms. To have more control over the phase we also include a constant phase shifter in the other arm. The  $Z_d$ -gate unit introduces a fractional Gouy phase to each of the input modes and causes distinct input modes to interfere constructively at different output ports. Thus photons of different radial indices leave the interferometer at different output ports and the sorting transformation is achieved. We note that Leach *et al.* [33] have previously demonstrated a conceptually similar design for an OAM mode sorter.

In the next step, we increase the dimensionality of the system by cascading two successive binary sorters of the type shown in Fig. 1(b). This configuration allows us to sort up to three radial modes. Compared to the multi-channel interferometer proposed in [26], this cascading scheme is advantageous in terms of flexibility, complexity and practicality (For a comparative analysis please refer to the Supplementary Material [29].) A schematic representation of our setup is depicted in Fig. 2. A 633 nm HeNe laser is coupled to a single mode fiber (SMF). The light emerging from the fiber is then collimated to illuminate a spatial light modulator (SLM). A binary computer generated hologram is imprinted onto the SLM to generate the desired field in the first diffraction order [35, 36]. In the first stage, we use a lens with a focal length of 30 cm and with a propagation distance of  $z = 8.79$  cm to realize a FRFT of the order  $\pi/4$  for a beam waist radius of

$w_0 = 207 \mu\text{m}$ . The second stage of the sorter uses two lenses with the same configuration to provide a FRFT with twice as much phase shift. We note that the interferometer shown in the schematic is imbalanced because of the need to introduce the FRFT lenses in one arm. We have taken care to keep the path imbalance much shorter than the coherence length of our laser source and the Rayleigh ranges of our modes.

In order to characterize the proposed scheme, we first generate radial modes and detect the output of our setup using charge coupled devices (CCD). The images from the three CCD cameras at the three output ports of the setup are shown in Fig. 3(a) and (b). In Fig. 3(a) even-order modes ( $p = 0, 2$ ) leave one of the output ports of the first binary sorter to CCD1 and the odd-order modes leave the other output port. The odd-order modes are then fed into the second stage, and are routed towards CCD2, and CCD3. By changing the phase in the first stage one can send odd-order modes to CCD1 and send the even-order modes to the second stage to be sorted to CCD2, and CCD3. The cascaded binary sorters allow for sorting of up to three separate modes. As an additional test of the validity of our scheme we produce linear superpositions of three radial modes and feed it into the first stage. We then register the image of the three output ports on the CCDs simultaneously. It is clear from Fig. 3(c) that although all the input photons share a superposition of three radial indices, the output photons are sorted according to their radial indices. We note that to sort different sets of modes one has to choose appropriate phase differences for the two binary sorters. The value of the induced phases are different for two different sets of modes, and can be calculated using the formula for the fractional Gouy phase in Eq 2. Indeed, *a priori* knowledge about the input state is necessary for an appropriate sorting. For any finite-dimensional sorter the input state should be restricted to a specific range.

As mentioned above, our scheme can also be used for sorting of photons according to their OAM number. To demonstrate this capability we use the first stage of our setup to implement a binary sorting of  $\text{LG}_{10}$  and  $\text{LG}_{12}$ . The images of the output ports are plotted in Fig. 4, and confirm that photons




FIG. 3. Output port image for inputs in the form of individual LG modes and their superposition states. The position of each CCD is shown in Fig. 2. (a) The path lengths in the first stage are adjusted so the even-order modes are sent to CCD1 whereas the odd-order modes are sent to the second stage where they are further sorted so that  $p = 1$  ( $p = 3$ ) is directed to CCD2 (CCD3). (b) The phase shifter in the first stage is readjusted to send odd-order modes to CCD1 and the even-order modes to the second stage. (c) The images on CCDs when a superposition state is sent to the sorter.  $p = 0, 1, 2$  means that a superposition state composed of  $p = 0, p = 1$  and  $p = 2$  mode is generated and injected. All images in the same line are captured simultaneously.

of different OAMs leave the interferometer at separate ports. We underscore the fact that here we have separated two OAM modes of the same radial order whose OAM values are different by  $\Delta\ell = 2$ . The spacing by two units results from the fact that the phase shift from the FRFT is  $\Delta\phi = (2p + \ell)a$ . The extra factor 2 for  $p$  index implies that the  $\ell$  spacing has to be twice larger. Of course, by selecting the appropriate order of the FRFT, our device can sort the LG beams with  $\Delta\ell = 1$  as well.

We have quantified the cross-talk of our setup by measuring the conditional probability matrix. Each element of this matrix is defined as the probability of detecting a photon at a given mode conditioned on the radial index of the input. This quantity is equal to the power in a specific port divided by the total output power. The resulting matrix is plotted in Fig. 4. To use a single figure of merit we use the total cross-talk, which is sum of the power in the wrong ports divided by the total output power. For our specific implementation the total cross-talk is measured to be 15%. In addition we wish to emphasize that this cross-talk is not intrinsic to the protocol. We believe that using high-quality anti-reflection coated optics, active stabilization, and more careful alignment can mitigate cross-talk significantly and bring the sorter to its theoretical limit of 100% efficiency and no cross-talk.

We note that our design can also be employed for sorting the Hermite-Gaussian (HG) modes. Coherent detection of LG and HG modes has been recently identified as an optimal means of localizing closely spaced incoherent sources [21, 37–39]. It is thus reasonable to expect that an efficient sorting mechanism can have further implications for microscopy, given the significance of super-resolution in that field. In addition, a similar approach can be applied to sorting the family of Bessel-vortex beams. Due to the non-diffracting

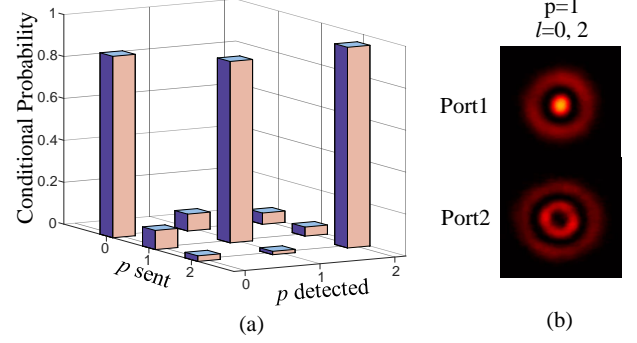


FIG. 4. (a) Experimentally measured probability of detection as a function of input and output mode indices. (b) The measured output intensity profile for an input prepared as a superposition of  $p = 1, \ell = 0$  and  $p = 1, \ell = 2$  modes.

property of these modes, free-space propagation can serve as the  $Z$ -gate and there is no need for realization of the FRFT module. Hence, a simplified version of our experiment with the the FRFT components removed would be able to sort Bessel beams with different longitudinal wavevectors.

In summary we have demonstrated a general framework for efficient measurement (i.e. sorting) of the radial index of LG modes. Our protocol includes two essential elements: the discrete Fourier transform ( $F$ -gate) and the  $Z_d$ -gate. While discrete Fourier transform can be realized using beam splitters and wave-plates, we have employed the fractional Gouy phase to realize the  $Z_d$ -gate efficiently. As a demonstration we have implemented a binary ( $d = 2$ ) version of our protocol and have cascaded two binary sorters to sort three different LG modes according to their radial indices. Combined with a total angular momentum sorter, our protocol provides a platform for accessing the complete spatial bandwidth of photons for encoding information. We believe that implementation of our protocol can facilitate fundamental studies of the spatial modes of light as well as a variety of prevalent applications of such states in quantum communications, imaging, and quantum metrology [40].

The authors thank Jerry Kuper for technical support and Boshen Gao for helpful discussion. This work is supported by the US Office of Naval Research. In addition, RWB acknowledges support from Canada Excellence Research Chairs Program and National Science and Engineering Research Council of Canada. DF acknowledges support from National Natural Science Foundation of China (Grant Nos. 11374008 and 11534008) and China Scholarship Council overseas scholarship.

\* moh.mir@gmail.com; Current address: Thomas J. Watson, Sr., Laboratory of Applied Physics, California Institute of Technology, Pasadena, California 91125, USA

[1] A. Mair, A. Vaziri, G. Weihs, and A. Zeilinger, Nature **412**, 313

- (2001).
- [2] S. Gröblacher, T. Jennewein, A. Vaziri, G. Weihs, and A. Zeilinger, *New J. Phys.* **8**, 75 (2006).
  - [3] S. Walborn, D. Lemelle, M. Almeida, and P. Ribeiro, *Phys. Rev. Lett.* **96**, 090501 (2006).
  - [4] M. Mafu, A. Dudley, S. Goyal, D. Giovannini, M. McLaren, M. J. Padgett, T. Konrad, F. Petruccione, N. Lütkenhaus, and A. Forbes, *Phys. Rev. A* **88**, 032305 (2013).
  - [5] M. Mirhosseini, O. S. Magaña-Loaiza, M. N. O’Sullivan, B. Rodenburg, M. Malik, M. P. Lavery, M. J. Padgett, D. J. Gauthier, and R. W. Boyd, *New J. Phys.* **17**, 033033 (2015).
  - [6] S. Franke-Arnold, L. Allen, and M. Padgett, *Laser Photon. Rev.* **2**, 299 (2008).
  - [7] E. Nagali, F. Sciarrino, F. De Martini, L. Marrucci, B. Piccirillo, E. Karimi, and E. Santamato, *Phys. Rev. Lett.* **103**, 013601 (2009).
  - [8] J. Wang, J.-Y. Yang, I. M. Fazal, N. Ahmed, Y. Yan, H. Huang, Y. Ren, Y. Yue, S. Dolinar, M. Tur, *et al.*, *Nat. Photonics* **6**, 488 (2012).
  - [9] N. Bozinovic, Y. Yue, Y. Ren, M. Tur, P. Kristensen, H. Huang, A. E. Willner, and S. Ramachandran, *Science (New York, N.Y.)* **340**, 1545 (2013).
  - [10] M. Krenn, M. Huber, R. Fickler, R. Lapkiewicz, S. Ramelow, and A. Zeilinger, *Proc. Natl. Acad. Sci. U.S.A.* **111**, 6243 (2014).
  - [11] G. Gibson, J. Courtial, M. J. Padgett, M. Vasnetsov, V. Pas’ko, S. M. Barnett, and S. Franke-Arnold, *Opt. Express* **12**, 5448 (2004).
  - [12] M. Malik, M. Erhard, M. Huber, M. Krenn, R. Fickler, and A. Zeilinger, *Nat. Photonics* **10**, 248 (2016).
  - [13] G. C. Berkhout, M. P. Lavery, J. Courtial, M. W. Beijersbergen, and M. J. Padgett, *Phys. Rev. Lett.* **105**, 153601 (2010).
  - [14] M. Mirhosseini, O. S. Magaña-Loaiza, C. Chen, S. M. H. Rafsanjani, and R. W. Boyd, *Phys. Rev. Lett.* **116**, 130402 (2016).
  - [15] N. Simpson, L. Allen, and M. Padgett, *J. Mod. Opt.* **43**, 2485 (1996).
  - [16] L. Allen, M. W. Beijersbergen, R. Spreeuw, and J. Woerdman, *Phys. Rev. A* **45**, 8185 (1992).
  - [17] V. Salakhutdinov, E. Eliel, and W. Löffler, *Phys. Rev. Lett.* **108**, 173604 (2012).
  - [18] E. Karimi, D. Giovannini, E. Bolduc, N. Bent, F. M. Miatto, M. J. Padgett, and R. W. Boyd, *Phys. Rev. A* **89**, 013829 (2014).
  - [19] M. Krenn, M. Huber, R. Fickler, R. Lapkiewicz, S. Ramelow, and A. Zeilinger, *Proc. Nat. Acad. Sci. USA* **111**, 6243 (2014).
  - [20] J. Mendoza-Hernández, M. L. Arroyo-Carrasco, M. D. Iturbe-Castillo, and S. Chávez-Cerda, *Opt. Lett.* **40**, 3739 (2015).
  - [21] M. Tsang, R. Nair, and X.-M. Lu, *Phys. Rev. X* **6**, 031033 (2016).
  - [22] W. N. Plick and M. Krenn, *Phys. Rev. A* **92**, 063841 (2015).
  - [23] H. Qassim, F. M. Miatto, J. P. Torres, M. J. Padgett, E. Karimi, and R. W. Boyd, *J. Opt. Soc. Am. B* **31**, A20 (2014).
  - [24] R. Fickler, M. Ginoya, and R. W. Boyd, *Physical Review B* **95**, 161108 (2017).
  - [25] E. Y. Yew and C. J. Sheppard, *Opt. Lett.* **33**, 1363 (2008).
  - [26] R. Ionicioiu, *Sci. Rep.* **6**, 25356 (2016).
  - [27] M. Reck, A. Zeilinger, H. J. Bernstein, and P. Bertani, *Phys. Rev. Lett.* **73**, 58 (1994).
  - [28] G. N. M. Tabia, *Phys. Rev. A* **93**, 012323 (2016).
  - [29] See Supplemental Material at [URL will be inserted by publisher] for the math derivations and experimental details, which includes Refs. [41, 42].
  - [30] In the experiment we use spherical lenses and assume a symmetric two-dimensional FRFT, which is equivalent to the fractional Hankel transform [V. Namias, *J. Inst. Math. Appl.*, **26**, 187 (1980)].
  - [31] H. Kogelnik and T. Li, *Appl. Opt.* **5**, 1550 (1966).
  - [32] A. W. Lohmann, *J. Opt. Soc. Am. A* **10**, 2181 (1993).
  - [33] J. Leach, M. J. Padgett, S. M. Barnett, S. Franke-Arnold, and J. Courtial, *Phys. Rev. Lett.* **88**, 257901 (2002).
  - [34] L. B. Almeida, *IEEE Trans. Signal Process.* **42**, 3084 (1994).
  - [35] J. A. Davis, D. M. Cottrell, J. Campos, M. J. Yzuel, and I. Moreno, *Appl. Opt.* **38**, 5004 (1999).
  - [36] M. Mirhosseini, O. S. Magana-Loaiza, C. Chen, B. Rodenburg, M. Malik, and R. W. Boyd, *Opt. Express* **21**, 30196 (2013).
  - [37] M. Paúr, B. Stoklasa, Z. Hradil, L. L. Sánchez-Soto, and J. Rehacek, *Optica* **3**, 1144 (2016).
  - [38] W.-K. Tham, H. Ferretti, and A. M. Steinberg, *Phys. Rev. Lett.* **118**, 070801 (2017).
  - [39] F. Yang, A. Tashchilina, E. S. Moiseev, C. Simon, and A. I. Lvovsky, *Optica* **3**, 1148 (2016).
  - [40] M. A. Nielsen and I. L. Chuang, *Quantum computation and quantum information* (Cambridge University Press, 2010).
  - [41] J. W. Goodman, *Introduction to Fourier optics* (Roberts and Company Publishers, Englewood, CO, 2005).
  - [42] M. Beijersbergen, L. Allen, H. Van der Veen, and J. Woerdman, *Opt. Commun.* **96**, 123 (1993).