

CHCRUS

This is the accepted manuscript made available via CHORUS. The article has been published as:

Lepton-Flavor-Dependent Angular Analysis of B→K^{*}ℓ^{+}ℓ^{-} S. Wehle *et al.* (Belle Collaboration) Phys. Rev. Lett. **118**, 111801 — Published 13 March 2017 DOI: 10.1103/PhysRevLett.118.111801

Lepton-Flavor-Dependent Angular Analysis of $B \to K^* \ell^+ \ell^-$

S. Wehle,⁸ C. Niebuhr,⁸ S. Yashchenko,⁸ I. Adachi,^{14,11} H. Aihara,⁷¹ S. Al Said,^{64,30} D. M. Asner,⁵⁵ V. Aulchenko,^{4,53} T. Aushev,⁴³ R. Ayad,⁶⁴ T. Aziz,⁶⁵ V. Babu,⁶⁵ A. M. Bakich,⁶³ V. Bansal,⁵⁵ E. Barberio,⁴⁰ W. Bartel,⁸ P. Behera,²⁰ B. Bhuyan,¹⁹ J. Biswal,²⁶ A. Bobrov,^{4, 53} A. Bondar,^{4, 53} G. Bonvicini,⁷⁶ A. Bozek,⁵⁰ M. Bračko,^{38,26} T. E. Browder,¹³ D. Červenkov,⁵ P. Chang,⁴⁹ V. Chekelian,³⁹ A. Chen,⁴⁷ B. G. Cheon,¹² K. Chilikin,^{35,42} R. Chistov,^{35,42} K. Cho,³¹ Y. Choi,⁶² D. Cinabro,⁷⁶ N. Dash,¹⁸ J. Dingfelder,³ Z. Doležal,⁵ Z. Drásal,⁵ D. Dutta,⁶⁵ S. Eidelman,^{4,53} D. Epifanov,^{4,53} H. Farhat,⁷⁶ J. E. Fast,⁵⁵ T. Ferber,⁸ B. G. Fulsom,⁵⁵ V. Gaur,⁶⁵ N. Gabyshev,^{4,53} A. Garmash,^{4,53} R. Gillard,⁷⁶ P. Goldenzweig,²⁸ B. Golob,^{36,26} O. Grzymkowska,⁵⁰ E. Guido,²⁵ J. Haba,^{14, 11} T. Hara,^{14, 11} K. Hayasaka,⁵² H. Hayashii,⁴⁶ M. T. Hedges,¹³ W.-S. Hou,⁴⁹ C.-L. Hsu,⁴⁰ T. Iijima,^{45,44} K. Inami,⁴⁴ G. Inguglia,⁸ A. Ishikawa,⁶⁹ R. Itoh,^{14,11} Y. Iwasaki,¹⁴ W. W. Jacobs,²¹ I. Jaegle,⁹ H. B. Jeon,³³ Y. Jin,⁷¹ D. Joffe,²⁹ K. K. Joo,⁶ T. Julius,⁴⁰ A. B. Kaliyar,²⁰ K. H. Kang,³³ G. Karyan,⁸ P. Katrenko,^{43, 35} T. Kawasaki,⁵² H. Kichimi,¹⁴ C. Kiesling,³⁹ D. Y. Kim,⁶⁰ H. J. Kim,³³ J. B. Kim,³² K. T. Kim,³² M. J. Kim,³³ S. H. Kim,¹² K. Kinoshita,⁷ L. Koch,¹⁰ P. Kodyš,⁵ S. Korpar,^{38,26} D. Kotchetkov,¹³ P. Križan,^{36,26} P. Krokovny,^{4,53} T. Kuhr,³⁷ R. Kulasiri,²⁹ T. Kumita,⁷³ A. Kuzmin,^{4,53} Y.-J. Kwon,⁷⁸ J. S. Lange,¹⁰ C. H. Li,⁴⁰ L. Li,⁵⁸ Y. Li,⁷⁵ L. Li Gioi,³⁹ J. Libby,²⁰ D. Liventsev,^{75,14} M. Lubej,²⁶ T. Luo,⁵⁶ M. Masuda,⁷⁰ T. Matsuda,⁴¹ K. Miyabayashi,⁴⁶ H. Miyake,^{14,11} R. Mizuk,^{35,42,43} G. B. Mohanty,⁶⁵ T. Mori,⁴⁴ R. Mussa,²⁵ E. Nakano,⁵⁴ M. Nakao,^{14,11} T. Nanut,²⁶ K. J. Nath,¹⁹ Z. Natkaniec,⁵⁰ M. Nayak,^{76,14} N. K. Nisar,⁵⁶ S. Nishida,^{14,11} S. Ogawa,⁶⁸ H. Ono,^{51,52} Y. Onuki,⁷¹ G. Pakhlova,^{35,43} B. Pal,⁷ C.-S. Park,⁷⁸ C. W. Park,⁶² H. Park,³³ S. Paul,⁶⁷ L. Pesántez,³ L. E. Piilonen,⁷⁵ C. Pulvermacher,¹⁴ J. Rauch,⁶⁷ M. Ritter,³⁷ A. Rostomyan,⁸ Y. Sakai,^{14,11} S. Sandilya,⁷ L. Santelj,¹⁴ T. Sanuki,⁶⁹ Y. Sato,⁴⁴ V. Savinov,⁵⁶ T. Schlüter,³⁷ O. Schneider,³⁴ G. Schnell,^{1,16} C. Schwanda,²³ A. J. Schwartz,⁷ Y. Seino,⁵² K. Senyo,⁷⁷ O. Seon,⁴⁴ I. S. Seong,¹³ M. E. Sevior,⁴⁰ C. P. Shen,² T.-A. Shibata,⁷² J.-G. Shiu,⁴⁹ B. Shwartz,^{4,53} F. Simon,^{39,66} R. Sinha,²⁴ E. Solovieva,^{35,43} M. Starič,²⁶ J. F. Strube,⁵⁵ K. Sumisawa,^{14,11} T. Sumiyoshi,⁷³ M. Takizawa,^{59,15,57} U. Tamponi,^{25,74} F. Tenchini,⁴⁰ K. Trabelsi,^{14,11} T. Tsuboyama,^{14,11} M. Uchida,⁷² T. Uglov,^{35,43} Y. Unno,¹² S. Uno,^{14,11} P. Urquijo,⁴⁰ Y. Ushiroda,^{14, 11} Y. Usov,^{4, 53} S. E. Vahsen,¹³ C. Van Hulse,¹ G. Varner,¹³ K. E. Varvell,⁶³ V. Vorobyev,^{4, 53} A. Vossen,²¹ E. Waheed,⁴⁰ C. H. Wang,⁴⁸ M.-Z. Wang,⁴⁹ P. Wang,²² M. Watanabe,⁵² Y. Watanabe,²⁷ E. Widmann,⁶¹ K. M. Williams,⁷⁵ E. Won,³² H. Yamamoto,⁶⁹ Y. Yamashita,⁵¹ H. Ye,⁸ Y. Yook,⁷⁸ C. Z. Yuan,²² Y. Yusa,⁵² Z. P. Zhang,⁵⁸ V. Zhilich,^{4,53} V. Zhukova,⁴² V. Zhulanov,^{4,53} M. Ziegler,²⁸ and A. Zupanc^{36,26}

(The Belle Collaboration)

¹University of the Basque Country UPV/EHU, 48080 Bilbao

²Beihang University, Beijing 100191

³University of Bonn, 53115 Bonn

⁴Budker Institute of Nuclear Physics SB RAS, Novosibirsk 630090

⁵Faculty of Mathematics and Physics, Charles University, 121 16 Praque

⁶Chonnam National University, Kwangju 660-701

⁷University of Cincinnati, Cincinnati, Ohio 45221

⁸Deutsches Elektronen-Synchrotron, 22607 Hamburg

⁹University of Florida, Gainesville, Florida 32611

¹⁰ Justus-Liebig-Universität Gießen, 35392 Gießen

¹¹SOKENDAI (The Graduate University for Advanced Studies), Hayama 240-0193 ¹²Hanyang University, Seoul 133-791

¹³University of Hawaii, Honolulu, Hawaii 96822

¹⁴High Energy Accelerator Research Organization (KEK), Tsukuba 305-0801

¹⁵ J-PARC Branch, KEK Theory Center, High Energy Accelerator Research Organization (KEK), Tsukuba 305-0801

¹⁶IKERBASQUE, Basque Foundation for Science, 48013 Bilbao

¹⁷Indian Institute of Science Education and Research Mohali, SAS Nagar, 140306

¹⁸Indian Institute of Technology Bhubaneswar, Satya Nagar 751007

¹⁹Indian Institute of Technology Guwahati, Assam 781039

²⁰Indian Institute of Technology Madras, Chennai 600036

²¹Indiana University, Bloomington, Indiana 47408

²²Institute of High Energy Physics, Chinese Academy of Sciences, Beijing 100049

²³Institute of High Energy Physics, Vienna 1050

²⁴Institute of Mathematical Sciences, Chennai 600113

²⁵INFN - Sezione di Torino, 10125 Torino

²⁶J. Stefan Institute, 1000 Ljubljana

²⁷Kanagawa University, Yokohama 221-8686

²⁸ Institut für Experimentelle Kernphysik, Karlsruher Institut für Technologie, 76131 Karlsruhe

²⁹Kennesaw State University, Kennesaw, Georgia 30144

³⁰Department of Physics, Faculty of Science, King Abdulaziz University, Jeddah 21589

³¹Korea Institute of Science and Technology Information, Daejeon 305-806 ³²Korea University, Seoul 136-713

³³Kyunqpook National University, Daegu 702-701

³⁴École Polytechnique Fédérale de Lausanne (EPFL), Lausanne 1015

³⁵P.N. Lebedev Physical Institute of the Russian Academy of Sciences, Moscow 119991

³⁶ Faculty of Mathematics and Physics, University of Ljubljana, 1000 Ljubljana

³⁷Ludwig Maximilians University, 80539 Munich

³⁸ University of Maribor, 2000 Maribor

³⁹ Max-Planck-Institut für Physik, 80805 München

⁴⁰School of Physics, University of Melbourne, Victoria 3010

⁴¹ University of Miyazaki, Miyazaki 889-2192

⁴²Moscow Physical Engineering Institute, Moscow 115409

⁴³Moscow Institute of Physics and Technology, Moscow Region 141700

⁴⁴Graduate School of Science, Nagoya University, Nagoya 464-8602

⁴⁵Kobayashi-Maskawa Institute, Nagoya University, Nagoya 464-8602

⁴⁶Nara Women's University, Nara 630-8506

⁴⁷National Central University, Chung-li 32054

⁴⁸National United University, Miao Li 36003

⁴⁹Department of Physics, National Taiwan University, Taipei 10617

⁵⁰ H. Niewodniczanski Institute of Nuclear Physics, Krakow 31-342

⁵¹Nippon Dental University, Niigata 951-8580

⁵²Niigata University, Niigata 950-2181

⁵³Novosibirsk State University, Novosibirsk 630090

⁵⁴Osaka City University, Osaka 558-8585

⁵⁵Pacific Northwest National Laboratory, Richland, Washington 99352

⁵⁶ University of Pittsburgh, Pittsburgh, Pennsylvania 15260

⁵⁷ Theoretical Research Division, Nishina Center, RIKEN, Saitama 351-0198

⁵⁸ University of Science and Technology of China, Hefei 230026

⁵⁹Showa Pharmaceutical University, Tokyo 194-8543

⁶⁰Soongsil University, Seoul 156-743

⁶¹Stefan Meyer Institute for Subatomic Physics, Vienna 1090

⁶²Sunakuunkwan University. Suwon 440-746

⁶³School of Physics, University of Sydney, New South Wales 2006

⁶⁴Department of Physics, Faculty of Science, University of Tabuk, Tabuk 71451

⁶⁵ Tata Institute of Fundamental Research, Mumbai 400005

⁶⁶Excellence Cluster Universe, Technische Universität München, 85748 Garching

⁶⁷Department of Physics, Technische Universität München, 85748 Garching

⁶⁸ Toho University, Funabashi 274-8510

⁶⁹Department of Physics, Tohoku University, Sendai 980-8578

⁷⁰Earthquake Research Institute, University of Tokyo, Tokyo 113-0032

¹Department of Physics, University of Tokyo, Tokyo 113-0033

⁷² Tokyo Institute of Technology, Tokyo 152-8550

⁷³ Tokyo Metropolitan University, Tokyo 192-0397

⁴University of Torino, 10124 Torino

⁷⁵ Virginia Polytechnic Institute and State University, Blacksburg, Virginia 24061

⁶Wayne State University, Detroit, Michigan 48202

Yamagata University, Yamagata 990-8560

⁷⁸ Yonsei University, Seoul 120-749

We present a measurement of angular observables and a test of lepton flavor universality in the $B \to K^* \ell^+ \ell^-$ decay, where ℓ is either e or μ . The analysis is performed on a data sample corresponding to an integrated luminosity of 711 fb⁻¹ containing $772 \times 10^6 B\bar{B}$ pairs, collected at the $\Upsilon(4S)$ resonance with the Belle detector at the asymmetric-energy e^+e^- collider KEKB. The result is consistent with Standard Model (SM) expectations, where the largest discrepancy from a SM prediction is observed in the muon modes with a local significance of 2.6σ .

PACS numbers: 11.30.Er, 11.30.Hv, 12.15.Ji, 13.20.He

In this Letter, a measurement of angular observables

and a test of lepton flavor universality (LFU) in the $B \rightarrow$

 $K^*\ell^+\ell^-$ decay is presented, where $\ell = e, \mu$. The $B \to K^*\ell^+\ell^-$ decay involves the quark transition $b \to s\ell^+\ell^-$, a flavor-changing neutral current that is forbidden at tree level in the Standard Model (SM). Various extensions to the SM predict contributions from new physics (NP), which can interfere with the SM amplitudes [1]. In recent years, several measurements have shown deviations from the SM in this particular decay [2–4]. Global analyses of *B* decays hint at lepton-flavor non-universality, in which case muon modes would have larger contributions from NP than electron modes [5].

The decay can be described kinematically by three angles θ_{ℓ} , θ_K , ϕ and the invariant mass squared of the lepton pair $q^2 \equiv M_{\ell\ell}^2 c^2$. The angle θ_{ℓ} is defined as the angle between the direction of ℓ^+ (ℓ^-) and the direction opposite the B (\bar{B}) in the dilepton rest frame. The angle θ_K is defined as the angle between the direction of the kaon and the direction opposite the B (\bar{B}) in the dilepton rest frame. The angle θ_K is defined as the angle between the direction of the kaon and the direction opposite the B (\bar{B}) in the K^* rest frame. Finally, the angle ϕ is defined as the angle between the plane formed by the $\ell^+\ell^-$ system and the K^* decay plane in the B (\bar{B}) rest frame. The differential decay rate can be parametrized using definitions presented in Ref. [6] by

$$\frac{1}{\mathrm{d}\Gamma/\mathrm{d}q^2} \frac{\mathrm{d}^4\Gamma}{\mathrm{d}\cos\theta_\ell \,\mathrm{d}\cos\theta_K \,\mathrm{d}\phi \,\mathrm{d}q^2} = \frac{9}{32\pi} \left[\frac{3}{4} (1-F_L) \sin^2\theta_K + F_L \cos^2\theta_K + \frac{1}{4} (1-F_L) \sin^2\theta_K \cos 2\theta_\ell - F_L \cos^2\theta_K \cos 2\theta_\ell + S_3 \sin^2\theta_K \sin^2\theta_\ell \cos 2\phi + S_4 \sin 2\theta_K \sin 2\theta_\ell \cos \phi + S_5 \sin 2\theta_K \sin \theta_\ell \cos \phi + S_6 \sin^2\theta_K \cos \theta_\ell + S_7 \sin 2\theta_K \sin \theta_\ell \sin \phi + S_8 \sin 2\theta_K \sin 2\theta_\ell \sin \phi + S_9 \sin^2\theta_K \sin^2\theta_\ell \sin^2\theta_\ell \sin 2\phi \right], \tag{1}$$

where the observables F_L and S_i are functions of q^2 only. The observables P'_i , introduced in Ref. [7] and defined as

$$P_{i=4,5,6,8}' = \frac{S_{j=4,5,7,8}}{\sqrt{F_L(1-F_L)}},\tag{2}$$

are considered to be largely free of form-factor uncertainties [8]. Any deviation from zero in the difference $Q_i = P_i^{\mu} - P_i^e$ would be a direct hint of new physics [9]; here, i = 4, 5 and P_i^{ℓ} refers to $P_{4,5}^{\prime}$ in the corresponding lepton mode. The definition of P_i^{\prime} values follows the LHCb convention [2].

In previous measurements of the P'_i observables only B^0 decays, followed by K^{*0} decays to $K^+\pi^-$, were used [2]. This measurement also uses B^+ decays, where $K^{*+} \to K^+\pi^0$ or $K^0_S\pi^+$. In total, the decay modes $B^0 \to K^{*0}\mu^+\mu^-$, $B^+ \to K^{*+}\mu^+\mu^-$, $B^0 \to K^{*0}e^+e^-$, and $B^+ \to K^{*+}e^+e^-$ are reconstructed, where the inclusion of charge-conjugate states is implied if not explicitly stated. The full $\Upsilon(4S)$ data sample is used containing $772 \times 10^6 B\bar{B}$ pairs recorded with the Belle detector [10] at the asymmetric-energy e^+e^- collider KEKB [11]. The Belle detector is a large-solid-angle magnetic spectrometer that consists of a silicon vertex detector, a 50laver central drift chamber (CDC), an array of aerogel threshold Cherenkov counters (ACC), a barrel-like arrangement of time-of-flight scintillation counters (TOF), and an electromagnetic calorimeter comprised of CsI(Tl) crystals (ECL) located inside a superconducting solenoid coil that provides a 1.5 T magnetic field. An iron fluxreturn located outside of the coil is instrumented to detect K_L^0 mesons and to identify muons (KLM). The detector is described in detail elsewhere [10]. This analysis is validated and optimized using simulated Monte Carlo (MC) data samples. EvtGen [12] and PYTHIA [13] are used to simulate the particle decays. Final-state radiation is calculated by the PHOTOS package [14]. The detector response is simulated with GEANT3 [15].

For all charged tracks, impact parameter requirements are applied with respect to the nominal interaction point along the beam direction (|dz| < 5.0 cm) and in the transverse plane (dr < 1.0 cm). For electrons, muons, K^+ . and π^+ , a particle identification likelihood is calculated from the energy loss in the CDC (dE/dx), time-of-flight measurements in the TOF, the response of the ACC, the transverse shape and size of the showers in the ECL and information about hits in the KLM. For electrons, energy loss from bremsstrahlung is recovered by adding to the candidate the momenta of photons in a cone of 0.05 radians around the initial direction of the charged track. K_S^0 candidates are reconstructed from pairs of oppositely-charged tracks (treated as pions) and selected based on vertex fit quality. π^0 mesons are reconstructed from photon pairs with the requirement $E_{\gamma} > 30 \text{ MeV}$ and 115 MeV/ $c^2 < M_{\gamma\gamma} < 153$ MeV/ c^2 . K^{*} candidates are formed from $K^+\pi^-$, $K^+\pi^0$ and $K^0_S\pi^+$ combinations that satisfy the requirements on invariant mass of 0.6 GeV/ $c^2 < M_{K\pi} < 1.4$ GeV/ c^2 and on vertex fit quality (to suppress background). The K^* candidates are combined with oppositely charged lepton pairs to form Bmeson candidates, where the charge of the kaon or pion defines the charge or flavor of the B meson. The par-

ticle selection criteria lead to combinatorial background that is suppressed by applying requirements on the beamenergy constrained mass, $M_{\rm bc} = \sqrt{E_{\rm beam}^2/c^4 - |\vec{p}_B|^2/c^2}$, and the energy difference, $\Delta E = E_B - E_{\text{beam}}$, where E_B and \vec{p}_B are the energy and momentum, respectively, of the reconstructed candidate in the $\Upsilon(4S)$ rest frame and E_{beam} is the beam energy in the center-of-mass frame. Correctly reconstructed candidates are centered at the nominal B mass in $M_{\rm bc}$ and at zero in ΔE . Candidates that satisfy 5.22 ${\rm GeV}/c^2 < M_{\rm bc} <~5.30~{\rm GeV}/c^2$ and $-0.10 \ (-0.05) \ {
m GeV} < \Delta E < 0.05 \ {
m GeV}$ for the electron (muon) modes are retained. Large irreducible background contributions arise from charmonium decays $B \rightarrow J/\psi K^*$ and $B \rightarrow \psi(2S)K^*$, in which the $c\bar{c}$ state decays into two leptons. These decays are vetoed with the requirements -0.25 (-0.15) GeV/ c^2 < $M_{\ell\ell} - m_{J/\psi} < 0.08 \text{ GeV}/c^2 \text{ and } -0.20 (-0.10) \text{ GeV}/c^2 < 0.08 \text{ GeV}/c^2$ $M_{\ell\ell} - m_{\psi(2S)} < 0.08 \ {\rm GeV}/c^2$ for the electron (muon) modes. The veto regions are chosen, so that less than one background event is expected to pass. In the electron case, the veto is applied twice: with and without the bremsstrahlung-recovery treatment. Di-electron background from photon conversions $(\gamma \rightarrow e^+e^-)$ and π^0 Dalitz decays $(\pi^0 \to e^+ e^- \gamma)$ is rejected by requiring $M_{ee} > 0.14 \text{ GeV}/c^2.$

To maximize signal efficiency and purity, neural networks are utilized sequentially from the bottom to the top of the decay chain, transferring the output probability from each step to the subsequent step so that the most effective selection requirements are applied in the last stage based on all information combined. For all particle hypotheses, a neural network is trained to separate signal from background and an output value, $o_{\rm NB}$, is calculated for each candidate. The classifiers for $e^{\pm}, \mu^{\pm}, K^{\pm}, K^0_S$, π^0 , and π^{\pm} are taken from the neural-network-based full event reconstruction described in Ref. [16]. For K^* selection, a classifier is trained on MC samples using kinematic variables and vertex fit information. The final classification is performed with a requirement on $o_{\rm NB}$ for each B decay channel using event-shape variables (*i.e.*, modified Fox-Wolfram moments [17]), vertex fit information, and kinematic variables as input for the classifier. The most important variables for the neural networks are ΔE , the reconstructed mass of the K^* , the product of the network outputs of all secondary particles, and the distance between the two leptons along the beam direction $\Delta z_{\ell\ell}$. If multiple candidates are found in an event (less than 2% of the time), the most probable candidate is chosen based on $o_{\rm NB}$. The selection requirements for the neural networks are optimized by maximizing the figure of merit $n_s/\sqrt{n_s+n_b}$ separately for the electron and muon channels, where n_s and n_b are the expected numbers of signal and background candidates, respectively, calculated from MC.

Signal and background yields are extracted by an unbinned extended maximum likelihood fit to the $M_{\rm bc}$ dis-

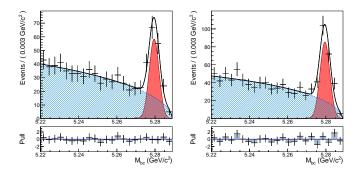


FIG. 1. Distribution of the beam-energy constrained mass for selected $B \to K^* e^+ e^-$ (left) and $B \to K^* \mu^+ \mu^-$ (right). Combinatorial background (shaded blue), signal (red filled) and total (solid) fit functions are superimposed on the data points

tribution of $B \to K^* \ell^+ \ell^-$ candidates, presented in Fig. 1, where the signal is parametrized by a Crystal Ball function [18] and the background is described by an ARGUS function [19]. The signal shape parameters are determined from a fit to $B \to J/\psi K^*$ data in the corresponding q^2 veto region while the background shape parameters are allowed to float in the fit. In total 127 ± 15 and 185 ± 17 signal candidates are obtained for the electron and muon channels, respectively.

The analysis is performed in four independent bins of q^2 , as detailed in Table I, with an additional bin in the range 1.0 GeV²/ $c^2 < q^2 < 6.0$ GeV²/ c^2 , which is favored for theoretical predictions [6]. To make maximum use of the limited statistics, a data-transformation technique [20, 21] is applied, simplifying the differential decay rate without losing experimental sensitivity. The transformation is applied to specific regions in the three-dimensional angular space, exploiting the symmetries of the cosine and sine functions to cancel terms in Eq. 1. With the following transformations to the dataset, the data are sensitive to the observable of interest:

$$P'_{4}, S_{4}: \begin{cases} \phi \to -\phi & \text{for } \phi < 0\\ \phi \to \pi - \phi & \text{for } \theta_{\ell} > \pi/2\\ \theta_{\ell} \to \pi - \theta_{\ell} & \text{for } \theta_{\ell} > \pi/2, \end{cases}$$
(3)

$$P'_{5}, S_{5}: \begin{cases} \phi \to -\phi & \text{for } \phi < 0\\ \theta_{\ell} \to \pi - \theta_{\ell} & \text{for } \theta_{\ell} > \pi/2. \end{cases}$$
(4)

With this procedure, the remaining observables are the K^* longitudinal polarization, F_L , the transverse polarization asymmetry, $A_T^{(2)} = 2S_3/(1 - F_L)$, and P'_4 or P'_5 . Two independent maximum likelihood fits for each bin of q^2 are performed to the angular distributions to extract the $P'_{4,5}$ observables. The fits are performed using the data in the signal region of $M_{\rm bc}$ of all decay channels and separately for the electron and muon mode. The signal (background) region is defined as $M_{\rm bc} \geq 5.27 \text{ GeV}/c^2$ $(M_{\rm bc} < 5.27 \ {\rm GeV}/c^2)$. For each measurement in q^2 , the signal fraction is derived as a function of $M_{\rm bc}$. The background angular distribution is described using the direct product of kernel density template histograms [22] for ϕ , θ_{ℓ} and θ_K while the shape is predetermined from the $M_{\rm bc}$ sideband. Acceptance and efficiency effects are accounted for in the fit by weighting each event by the inverse of its combined efficiency, which is derived from the direct product of the efficiencies in ϕ , θ_{ℓ} , θ_K and q^2 . The individual reconstruction efficiency for each observable is obtained by extracting the ratio between the reconstructed and generated MC distributions.

All methods are tested and evaluated in pseudoexperiments using MC samples for each measurement and the results are compared to the input values. Systematic uncertainties are considered individually for all measurements if they introduce an angular- or q^2 dependent bias to the distributions of signal or background candidates. Small correlations between θ_{ℓ} and q^2 are not considered in the treatment of the reconstruction efficiency. The deviation between a fit based on generator truth and an MC sample after detector simulation and reconstruction reweighted with efficiency corrections is evaluated for a bias. The difference between the two fits is taken as the systematic uncertainty for the efficiency correction; this is the largest systematic uncertainty, ranging up to 43.9% of the statistical error with an average of 14,8% across all measurements. Peaking backgrounds are estimated for each q^2 bin using MC. In total, fewer than six (one) such background events are expected in the muon (electron) channels. The impact of the peaking component is simulated by performing pseudo-experiments with MC samples for signal and background according to the measured signal yields, replacing six randomly selected events from the signal class with events from simulated peaking background in each measurement. The observed deviation from simulated values is taken as the systematic uncertainty, which is on average 2.1% of the statistical error. An error on the background parametrization is estimated by repeating all fits with an alternative background description using third-order polynomials and taking the observed deviation as the systematic error. Resulting uncertainties range up to 36.5% of the statistical error with 8.5% on average. Finally, an error on the signal parametrization is considered by repeating the fit with the signal shape parameters adjusted by $\pm 1\sigma$, leading to systematic uncertainties of order 10^{-4} . Signal cross-feed is evaluated for all signal decay channels and found to be insignificant. The parametrization in Eq. 1 does not include a possible S-wave contribution under the $K^*(892)$ mass region. With the expected fraction of 5% [2, 20], we estimate the S-wave contribution for each measurement to be less than one event and the resulting effects to be negligible. Statistically equal numbers of B and \overline{B} candidates in the signal window are found; consequently, \mathcal{CP} -asymmetric

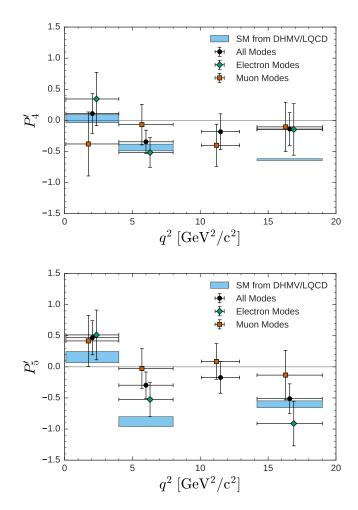


FIG. 2. P'_4 and P'_5 observables for combined, electron and muon modes. The SM predictions are provided by DHMV [9] and lattice QCD [24] and displayed as boxes for the muon modes only. The central values of the data points for the electron and muon modes are shifted horizontally for better readability.

contributions to the measured \mathcal{CP} -even parameters are neglected. The total systematic uncertainty is calculated as the sum in quadrature of the individual values.

The result of all fits is presented in Table I and displayed in Fig. 2 where it is compared to SM predictions by DHMV, which refers to the soft form-factor method of Ref. [23]. Predictions for the 14.18 GeV²/ $c^2 < q^2 <$ 19.00 GeV²/ c^2 bin are calculated using lattice QCD with QCD form factors from Ref. [24]. The predictions include the lepton mass, leading to minor corrections between the SM values for the electron and muon modes. For the electron mode, fits in the region 10.09 GeV²/ $c^2 < q^2 <$ 12.90 GeV²/ c^2 are excluded because it overlaps with the $\psi(2S)$ veto range, leading to insufficient statistics for stable fit results. In total, all measurements are compatible with SM predictions. The strongest tension of 2.6 σ (including systematic uncertainty) is observed in P'_5 of the

TABLE I. Fit results for P'_4 and P'_5 for all decay channels and separately for the electron and muon modes. The first uncertainties are statistical and the second systematic.

q^2 in GeV ² / c^2	P_4'	$P_4^{e\prime}$	$P_4^{\mu\prime}$	P_5'	$P_5^{e\prime}$	$P_{5}^{\mu \prime}$
[1.00, 6.00]	$-0.45^{+0.23}_{-0.22} \pm 0.09$	$-0.72^{+0.40}_{-0.39} \pm 0.06$	$-0.22^{+0.35}_{-0.34} \pm 0.15$	$0.23^{+0.21}_{-0.22} \pm 0.07$	$-0.22^{+0.39}_{-0.41} \pm 0.03$	$0.43^{+0.26}_{-0.28} \pm 0.10$
[0.10, 4.00]	$0.11^{+0.32}_{-0.31} \pm 0.05$	$0.34^{+0.41}_{-0.45} \pm 0.11$	$-0.38^{+0.50}_{-0.48} \pm 0.12$	$0.47^{+0.27}_{-0.28} \pm 0.05$	$0.51^{+0.39}_{-0.46} \pm 0.09$	$0.42^{+0.39}_{-0.39} \pm 0.14$
[4.00, 8.00]	$-0.34^{+0.18}_{-0.17} \pm 0.05$	$-0.52^{+0.24}_{-0.22}\pm0.03$	$-0.07^{+0.32}_{-0.31} \pm 0.07$	$-0.30^{+0.19}_{-0.19} \pm 0.09$	$-0.52^{+0.28}_{-0.26} \pm 0.03$	$-0.03^{+0.31}_{-0.30}\pm0.09$
[10.09, 12.90]	$-0.18^{+0.28}_{-0.27} \pm 0.06$	-	$-0.40^{+0.33}_{-0.29} \pm 0.09$	$-0.17^{+0.25}_{-0.25} \pm 0.01$	-	$0.09^{+0.29}_{-0.29} \pm 0.02$
[14.18, 19.00]	$-0.14^{+0.26}_{-0.26}\pm0.05$	$-0.15^{+0.41}_{-0.40}\pm0.04$	$-0.10^{+0.39}_{-0.39}\pm0.07$	$-0.51^{+0.24}_{-0.22}\pm0.01$	$-0.91^{+0.36}_{-0.30}\pm0.03$	$-0.13^{+0.39}_{-0.35}\pm0.06$

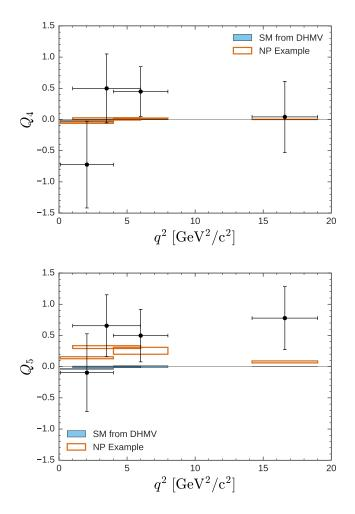


FIG. 3. Q_4 and Q_5 observables with SM and favored NP "Scenario 1" from Ref. [9].

muon modes for the region $4 \text{ GeV}^2/c^2 < q^2 < 8 \text{ GeV}^2/c^2$; this is in the same region where LHCb reported the socalled P'_5 anomaly [2, 20]. In the same region, the electron modes deviate by 1.3σ and all channels combined by 2.5σ (including systematic uncertainty). All measurements are compatible between lepton flavors. The $Q_{4,5}$ observables are presented in Table II and Fig. 3, where no significant deviation from zero is discerned.

In conclusion, the first lepton-flavor-dependent angular analysis measuring the observables P'_4 and P'_5 in the $B \to$

TABLE II. Results for the lepton-flavor-universality-violating observables Q_4 and Q_5 . The first uncertainty is statistical and the second systematic.

q^2 in GeV^2/c^2	Q_4	Q_5
[1.00, 6.00]	$0.498 \pm 0.527 \pm 0.166$	$0.656 \pm 0.485 \pm 0.103$
[0.10, 4.00]	$-0.723 \pm 0.676 \pm 0.163$	$-0.097 \pm 0.601 \pm 0.164$
[4.00, 8.00]	$0.448 \pm 0.392 \pm 0.076$	$0.498 \pm 0.410 \pm 0.095$
[14.18, 19.00]	$0.041 \pm 0.565 \pm 0.082$	$0.778 \pm 0.502 \pm 0.065$

 $K^*\ell^+\ell^-$ decay is reported and the observables $Q_{4,5}$ are shown for the first time. The results are compatible with SM predictions, where the largest discrepancy is 2.6σ in P'_5 for the muon channels.

We thank the KEKB group for excellent operation of the accelerator; the KEK cryogenics group for efficient solenoid operations; and the KEK computer group, the NII, and PNNL/EMSL for valuable computing and SINET5 network support. We acknowledge support from MEXT, JSPS and Nagoya's TLPRC (Japan); ARC (Australia); FWF (Austria); NSFC and CCEPP (China); MSMT (Czechia); CZF, DFG, EXC153, and VS (Germany); DST (India); INFN (Italy); MOE, MSIP, NRF, BK21Plus, WCU and RSRI (Korea); MNiSW and NCN (Poland); MES and RFAAE (Russia); ARRS (Slovenia); IKERBASQUE and UPV/EHU (Spain); SNSF (Switzerland); MOE and MOST (Taiwan); and DOE and NSF (USA).

- W. Altmannshofer and D. M. Straub, Eur. Phys. J. C75, 382 (2015), arXiv:1411.3161 [hep-ph].
- [2] R. Aaij *et al.* (LHCb Collaboration), JHEP **02**, 104 (2016), arXiv:1512.04442 [hep-ex].
- [3] R. Aaij *et al.* (LHCb Collaboration), JHEP 09, 179 (2015), arXiv:1506.08777 [hep-ex].
- [4] R. Aaij *et al.* (LHCb Collaboration), Phys. Rev. Lett. 113, 151601 (2014), arXiv:1406.6482 [hep-ex].
- [5] S. Descotes-Genon, L. Hofer, J. Matias, and J. Virto, JHEP 06, 092 (2016), arXiv:1510.04239 [hep-ph].
- [6] W. Altmannshofer, P. Ball, A. Bharucha, A. J. Buras, D. M. Straub, and M. Wick, JHEP **01**, 019 (2009), arXiv:0811.1214 [hep-ph].
- [7] S. Descotes-Genon, J. Matias, M. Ramon, and J. Virto, JHEP 01, 048 (2013), arXiv:1207.2753 [hep-ph].
- [8] S. Descotes-Genon, T. Hurth, J. Matias, and J. Virto,

JHEP 05, 137 (2013), arXiv:1303.5794 [hep-ph].

- [9] B. Capdevila, S. Descotes-Genon, J. Matias, and J. Virto, JHEP **10**, 075 (2016), arXiv:1605.03156 [hepph].
- [10] A. Abashian *et al.* (Belle Collaboration), Nucl. Instrum. Methods Phys. Res. Sect. A **479**, 117 (2002); also see detector section in J.Brodzicka *et al.*, Prog. Theor. Exp. Phys. **2012**, 04D001 (2012).
- [11] S. Kurokawa and E. Kikutani, Nucl. Instrum. Methods Phys. Res. Sect. A 499, 1 (2003), and other papers included in this Volume; T.Abe *et al.*, Prog. Theor. Exp. Phys. 2013, 03A001 (2013) and references therein.
- [12] D. J. Lange, Nuclear Instruments and Methods in Physics Research Section A: Accelerators, Spectrometers, Detectors and Associated Equipment 462, 152 (2001), BEAUTY2000, Proceedings of the 7th Int. Conf. on B-Physics at Hadron Machines.
- [13] T. Sjöstrand, P. Eden, C. Friberg, L. Lonnblad, G. Miu, S. Mrenna, and E. Norrbin, Comput. Phys. Commun. 135, 238 (2001), arXiv:hep-ph/0010017 [hep-ph].
- [14] E. Barberio, B. van Eijk, and Z. Was, Comput. Phys. Commun. 66, 115 (1991).
- [15] R. Brun, F. Bruyant, M. Maire, A. C. McPherson, and P. Zanarini, *GEANT 3: user's guide Geant 3.10, Geant*

3.11; rev. version (CERN, Geneva, 1987).

- [16] M. Feindt *et al.*, Nucl.Instrum.Meth. A654, 432 (2011), arXiv:1102.3876 [hep-ex].
- [17] The Fox-Wolfram moments were introduced in G.C. Fox and S. Wolfram, Phys. Rev. Lett. 41, 1581 (1978); the modified moments used in this Letter are described in S.H. Lee *et al.* (Belle Collaboration), Phys. Rev. Lett. 91, 261801 (2003).
- [18] T. Skwarnicki, DESY-F31-86-02.
- [19] H. Albrecht, Physics Letters B **340**, 217 (1994).
- [20] R. Aaij *et al.* (LHCb Collaboration), Phys. Rev. Lett. 111, 191801 (2013).
- [21] M. De Cian, Track Reconstruction Efficiency and Analysis of $B^0 \to K^{*0}\mu^+\mu^-$ at the LHCb Experiment, Ph.D. thesis, University of Zurich (2013).
- [22] K. S. Cranmer, Comput. Phys. Commun. 136, 198 (2001), arXiv:hep-ex/0011057 [hep-ex].
- [23] S. Descotes-Genon, L. Hofer, J. Matias, and J. Virto, JHEP **12**, 125 (2014), arXiv:1407.8526 [hep-ph].
- [24] R. R. Horgan, Z. Liu, S. Meinel, and M. Wingate, Proceedings, 32nd International Symposium on Lattice Field Theory (Lattice 2014), PoS LATTICE2014, 372 (2015), arXiv:1501.00367 [hep-lat].