

This is the accepted manuscript made available via CHORUS. The article has been published as:

Observation of the Leggett-Rice Effect in a Unitary Fermi Gas

S. Trotzky, S. Beattie, C. Luciuk, S. Smale, A. B. Bardon, T. Enss, E. Taylor, S. Zhang, and J. H. Thywissen

Phys. Rev. Lett. **114**, 015301 — Published 7 January 2015

DOI: [10.1103/PhysRevLett.114.015301](https://doi.org/10.1103/PhysRevLett.114.015301)

Observation of the Leggett-Rice effect in a unitary Fermi gas

S. Trotzky,¹ S. Beattie,¹ C. Luciuk,¹ S. Smale,¹ A. B. Bardson,¹ T. Enss,² E. Taylor,³ S. Zhang,⁴ and J. H. Thywissen^{1,5}

¹*Department of Physics, University of Toronto, M5S 1A7 Canada*

²*Institut für Theoretische Physik, Universität Heidelberg, D-69120 Germany*

³*Department of Physics and Astronomy, McMaster University, L8S 4M1 Canada*

⁴*Department of Physics, Center of Theoretical and Computational Physics, University of Hong Kong, China*

⁵*Canadian Institute for Advanced Research, Toronto, M5G 1Z8 Canada.*

(Dated: December 8, 2014)

We observe that the diffusive spin current in a strongly interacting degenerate Fermi gas of ^{40}K precesses about the local magnetization. As predicted by Leggett and Rice, precession is observed both in the Ramsey phase of a spin-echo sequence, and in the nonlinearity of the magnetization decay. At unitarity, we measure a Leggett-Rice parameter $\gamma = 1.08(9)$ and a bare transverse spin diffusivity $D_0^\perp = 2.3(4) \hbar/m$ for a normal-state gas initialized with full polarization and at one fifth of the Fermi temperature, where m is the atomic mass. One might expect $\gamma = 0$ at unitarity, where two-body scattering is purely dissipative. We observe $\gamma \rightarrow 0$ as temperature is increased towards the Fermi temperature, consistent with calculations that show the degenerate Fermi sea restores a non-zero γ . Tuning the scattering length a , we find that a sign change in γ occurs in the range $0 < (k_F a)^{-1} \lesssim 1.3$, where k_F is the Fermi momentum. We discuss how γ reveals the effective interaction strength of the gas, such that the sign change in γ indicates a switching of branch, between a repulsive and an attractive Fermi gas.

Transport properties of unitary Fermi gases have been studied extensively in the past few years. Due to strong inter-particle interactions at unitarity, various transport coefficients like viscosity and spin diffusivity are bounded [1–3] by a conjectured quantum minimum [4–6], in three dimensions. On the other hand, transport in two-dimensional unitary Fermi gases shows anomalous behavior, apparently violating a quantum limit [7]. This remains to be understood.

In the case of spin diffusion, experiments so far [2, 3, 7] have been interpreted with a spin current proportional to the magnetization gradient, $\mathbf{J}_j = -D \nabla_j \mathbf{M}$, where D is the diffusion constant [8], and $\mathbf{M} = \langle M_x, M_y, M_z \rangle$ is the local magnetization. Bold letters indicate vectors in Bloch space and the subscript $j \in \{1, 2, 3\}$ denotes spatial direction. In general, \mathbf{J}_j has both a longitudinal component $\mathbf{J}_j^\parallel \parallel \mathbf{M}$ and a transverse component $\mathbf{J}_j^\perp \perp \mathbf{M}$. Longitudinal spin currents are purely dissipative, and the standard diffusion equation applies [5, 6, 9, 10]. However, as Leggett and Rice pointed out [11], the transverse spin current follows

$$\mathbf{J}_j^\perp = -D_{\text{eff}}^\perp \nabla_j \mathbf{M} - \gamma \mathbf{M} \times D_{\text{eff}}^\perp \nabla_j \mathbf{M}, \quad (1)$$

where $D_{\text{eff}}^\perp = D_0^\perp / (1 + \gamma^2 M^2)$ is the effective transverse diffusivity and γ is the Leggett-Rice (LR) parameter [12] (see Fig. 1a). Physically, the second term describes a reactive component of the spin current that precesses around the local magnetization. This precession has been observed in weakly interacting Fermi gases [7, 13, 14] and is a manifestation of the so-called identical spin-rotation effect [15], which is intimately related to the LR effect [16]. In a unitary Fermi gas, however, neither the existence of the LR effect nor the value of γ has been measured. In this Letter, we provide the first evidence for

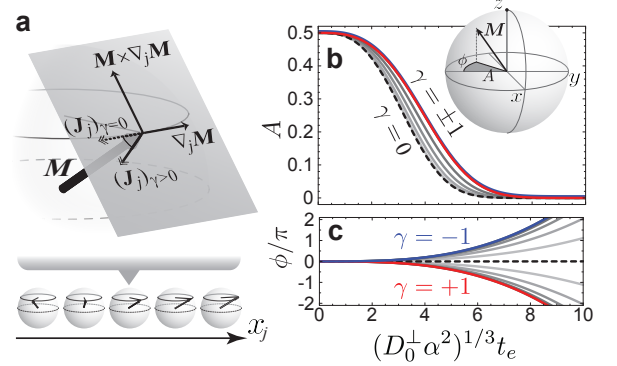


FIG. 1. The Leggett-Rice effect. (a) In a transverse spin spiral along x_j , the gradient $\nabla_j \mathbf{M} \perp \mathbf{M}$ drives a spin current $\mathbf{J}_j \perp \mathbf{M}$, as described by Eq. (1). For $\gamma \neq 0$, \mathbf{J}_j is rotated around \mathbf{M} by $\arctan(\gamma)$ compared to $(\mathbf{J}_j)_{\gamma=0}$. In a spin-echo experiment, this causes both a slower decay of amplitude, $A = |M_x + iM_y|$ shown in (b), as well as an accumulated phase, $\phi = -\arg(iM_x - M_y)$ shown in (c). The case of $\theta = 5\pi/6$ and full initial polarization is plotted. Dashed lines in (b) and (c) show $\gamma = 0$, and gray lines show steps of 0.2 up to $\gamma = \pm 1$.

LR effects in a unitary Fermi gas, and measure γ using a spin-echo technique.

Our experiments are carried out in a trapped cloud of ^{40}K atoms using the two lowest-energy Zeeman states $|\pm z\rangle$ of the electronic ground-state manifold [17]. Interactions between these states are tuned by the Feshbach resonance [21] at 202.1 G. We start with a completely spin-polarized sample in the lowest-energy state $|-z\rangle$. This large initial polarization enhances the LR effect, since γ appears as a product with M in the equations of motion. Polarization also suppresses the critical temperature of superfluidity [22, 23] to below the temperature

range explored here.

We probe magnetization dynamics using a series of radio-frequency (rf) pulses. At time $t = 0$, a resonant pulse with area θ creates a superposition of $|-z\rangle$ and $|+z\rangle$, in which $M_z = -\cos(\theta)$ and $M_{xy} \equiv M_x + iM_y = i\sin(\theta)$. During time evolution, a controlled magnetic-field gradient $B' = 17.0(7)$ G/cm oriented along the x_3 spatial direction leads to a variation of the phase of the superposition, twisting the xy -magnetization M_{xy} into a spiral. After a spin-refocusing pulse (π_x) at time t_π , the spiral untwists, and all spins realign at the echo time $t_e = 2t_\pi$. A readout $\pi/2$ pulse with variable phase lag closes an internal-state interferometer, which is observed using time-of-flight imaging after Stern-Gerlach state separation [17]. The contrast and phase of interference fringes measure the trap-averaged values of both the amplitude $A = |M_{xy}|$ and phase $\phi = -\arg(iM_{xy})$ of the xy -magnetization at the echo time.

In such an echo experiment, M_z is manipulated only by rf pulses, and is otherwise conserved globally and even locally in a uniform system. However the gradient of M_{xy} initializes irreversible spin currents that cause the transverse magnetization to decay. The resulting dynamics are described by [11]

$$\partial_t M_{xy} = -i\alpha x_3 M_{xy} + D_{\text{eff}}^\perp (1 + i\gamma M_z) \nabla_3^2 M_{xy} \quad (2)$$

where $\alpha = B' \Delta\mu/\hbar$, and $\Delta\mu$ is the difference in magnetic moment between $|+z\rangle$ and $|-z\rangle$.

If $\gamma = 0$, the solution of Eq.(2) is $A(t_e) = A_0 \exp(-D_0^\perp \alpha^2 t_e^3/12)$ [8]. For $\gamma \neq 0$, but for small A_0 or short times, $A(t_e)$ decays with the same functional form but with D_0^\perp replaced by $D_{\text{eff}}^\perp < D_0^\perp$. At longer times, however, the magnetization loss can differ significantly from this simple form. The full solution to Eq.(2) is given by

$$A(t_e) = A_0 \sqrt{\frac{1}{\eta} \mathcal{W} \left(\eta \exp \left[\eta - \frac{D_0^\perp \alpha^2 t_e^3}{6(1 + \gamma^2 M_z^2)} \right] \right)}, \quad (3)$$

$$\phi(t_e) = \gamma M_z \ln \left(\frac{A(t_e)}{A_0} \right), \quad (4)$$

where $\eta = \gamma^2 A_0^2/(1 + \gamma^2 M_z^2)$ and $\mathcal{W}(z)$ is the Lambert-W function. Figure 1(b,c) shows typical plots of Eqs. (3) and (4) for a variety of γ . The LR effect is seen in both amplitude and phase dynamics. However, $A(t_e)$ alone is an ambiguous signature. For example, a similar shape of $A(t_e)$ could result from a magnetization dependence of D_0^\perp , as is predicted to occur below the so-called anisotropy temperature due to restrictions of collisional phase space [9, 24]. The evolution of $\phi(t_e)$ and its relation to $A(t_e)$, on the other hand, are unique features of the LR effect that are sensitive to the signs of γ and M_z .

Figure 2a shows the measured $A(t_e)$ and $\phi(t_e)$ at unitarity and initial temperature $(T/T_F)_i \simeq 0.2$, for three initial-pulse areas, where T_F is the Fermi temperature.

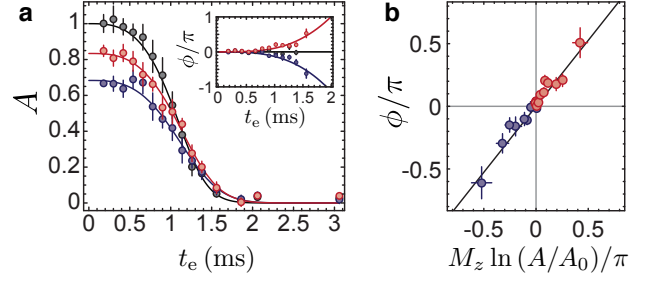


FIG. 2. (a) Amplitude A and phase ϕ (inset) of the xy magnetization measured at unitarity for $(T/T_F)_i \simeq 0.2$ and with $M_z = 0.00(5)$ (black circles), $M_z = 0.74(2)$ (blue) and $M_z = -0.54(3)$ (red). All data is taken at a spin-echo time. Error bars represent uncertainties from the fit to a full interferometric fringe. (b) Plot of $\phi(t_e)$ vs. $M_z \ln[A(t_e)/A_0]$ for the two cases where $M_z \neq 0$. The solid line is a linear fit to both data sets that is used to extract γ . Error bars represent combined uncertainties from fit and extrapolation. The solid lines in (a) represent fits with Eq. (3) using the value of γ obtained by the analysis presented in (b).

We test for the LR effect by plotting $\phi(t_e)$ as a function of $M_z \ln[A(t_e)/A_0]$ (see Fig. 2b), where A_0 is obtained by extrapolating $A(t_e)$ to $t_e = 0$ and full initial polarization is assumed, i.e. $M_z^2 + A_0^2 = 1$. We determine γ from a linear fit to the data plotted as in Fig. 2b, following Eq. (4). Fixing γ , diffusivity is determined from a subsequent fit of Eq. (3) to $A(t_e)$ (lines in Fig. 2a). From this analysis, we obtain $\gamma = 1.08(9)$ and $D_0^\perp = 2.3(4) \hbar/m$ at unitarity. These best-fit transport coefficients should be regarded as an average over the trapped ensemble, and over the full range of magnetization. Furthermore, during the spin diffusion process, temperature rises due to demagnetization [3, 25]. Full demagnetization at unitarity increases T/T_F from 0.2 to about 0.4, but the temperature rises less for smaller pulse angles and for weaker interactions.

At low temperature, Landau Fermi liquid (LFL) theory [26] provides a microscopic interpretation of these transport parameters: $D_0^\perp = 2\chi_0\tau_\perp\epsilon_F/(3m^*\chi)$, where τ_\perp is the transport lifetime, $\epsilon_F = (\hbar k_F)^2/2m$ is the local Fermi energy of an ideal gas, χ is the magnetic susceptibility and χ_0 is its ideal-gas value, and m^* is the effective mass. The LR parameter is $\gamma = -(4\chi_0/3\chi)(\tau_\perp\epsilon_F/\hbar)\lambda$, with $\lambda \equiv -\hbar\gamma/(2m^*D_0^\perp)$ a dimensionless coefficient. The thermodynamic response of the system is parameterized by LFL parameters $F_{0,1}^{a,s}$: $m^* = m(1 + F_1^s/3)$, $\chi m/m^* = \chi_0/(1 + F_0^a)$, and $\lambda = (1 + F_0^a)^{-1} - (1 + F_1^a/3)^{-1}$ [11, 26]. However, τ_\perp is accessible only by transport measurements. If we use the D_0^\perp at our lowest probed temperature, with $\chi/\chi_0 = 0.73$ and $m^*/m = 1.13$ from a thermodynamic measurement [27], we estimate $\tau_\perp \approx 2.5\hbar/\epsilon_F$. Since LFL theory assumes $\tau_\perp \gg \hbar/\epsilon_F$, the transport lifetime we find is at or near the lower self-consistent bound for a quasiparticle treatment [28].

Notice that λ has two contributions: F_0^a , correspond-

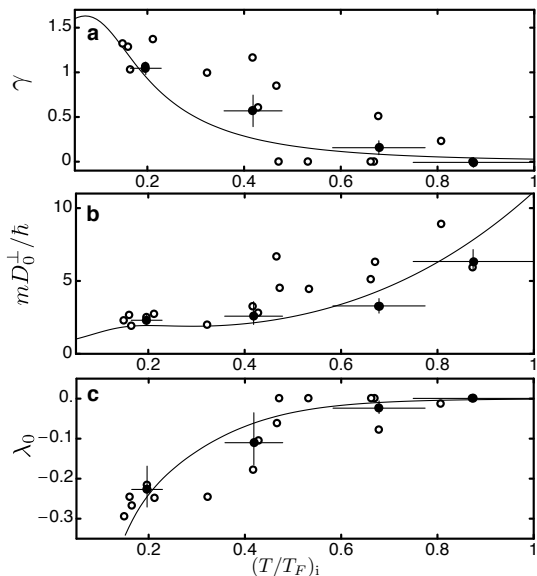


FIG. 3. Spin transport at unitarity. (a) The measured LR parameter γ , (b) diffusivity D_0^\perp , and (c) the ratio $\lambda_0 = -\hbar\gamma/(2mD_0^\perp)$ are shown versus the initial reduced temperature $(T/T_F)_i$. Solid points are each from a phase-sensitive measurement as shown in Fig. 2. Horizontal and vertical error bars represent statistical and fit uncertainties. For these data, N ranges from $50(5) \times 10^3$ at low temperature to $18(4) \times 10^3$ at high temperature. Open circles are results from a fit of Eq. (3) to $\theta \simeq \pi/2$ data such as the black circles in Fig. 2a, and also to data from Ref. 3. Here, we fix M_z and vary γ (chosen *a posteriori* to be nonnegative) and D_0^\perp . Although the two methods provide similar values on average, the phase-sensitive measurements provide reduced scatter for $\gamma \lesssim 0.5$, and are sensitive to the sign of γ . Solid lines show a kinetic theory calculation in the limit of large imbalance, and using the local reduced temperature at peak density [17].

ing to the effective magnetic field produced by local magnetization, and F_1^a , corresponding to a spin vector potential created by a local spin current. The latter has no analogue for weakly interacting fermions. A spin-echo experiment such as ours can constrain F_1^a , if all other LFL parameters are known. We find $\lambda \approx -0.2$ at unitarity, smaller in magnitude than $2.1 \leq \lambda \leq 2.7$ in liquid ^3He [29]. Combined with $F_0^a = 1.1(1)$ from thermodynamic measurements [27], this implies $F_1^a \approx 0.5$ for a unitary Fermi gas. Repeating our measurements at smaller magnetization and lower temperature would provide a test of LFL theory for a unitary gas. For instance, our estimated value of F_1^a is near the upper limit to be consistent with $F_1^s = 0.4(1)$ determined from m^* in a balanced gas [27], since LFL theory requires $F_1^a < F_1^s$ [30].

Figures 3 and 4 show how spin transport depends on temperature and interaction strength. We reinterpret our earlier work [3] to have observed the effective diffusivity D_{eff}^\perp ; whereas here we find both γ and the bare D_0^\perp . Within the range of parameters explored, D_0^\perp is still consistent with the conjectured limit [4–6].

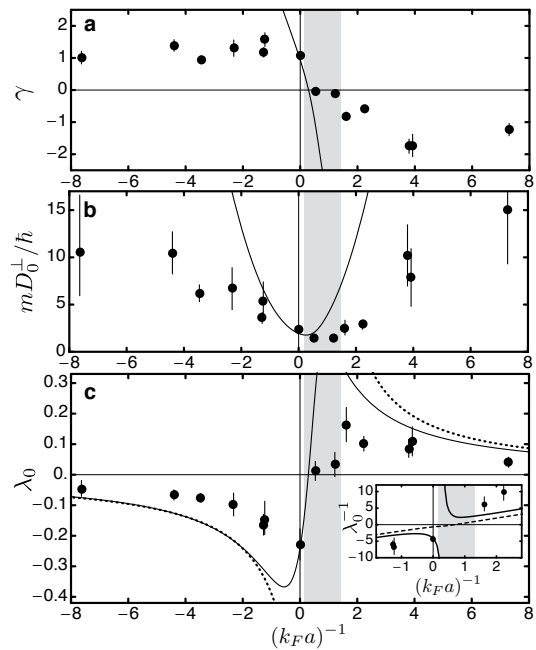


FIG. 4. Effect of interaction strength on spin transport. (a) LR parameter γ , (b) D_0^\perp , and (c) λ_0 as a function of $(k_F a)^{-1}$. The error bars represent fit uncertainties. For these data, $(T/T_F)_i = 0.18(4)$ and $N = 40(10) \times 10^3$, where uncertainty is due to number variation between runs. In the range $0 < (k_F a)^{-1} \lesssim 1.3$ (indicated in grey) both free atoms and Feshbach dimers are present, as discussed in the text and in Fig. 5. Solid lines show a kinetic theory calculation [17] at $(T/T_F)_i = 0.20$; the dotted line in (c) shows the weakly interacting limit $\lambda_0 = [\pi/(2k_F a) - 1]^{-1}$ for a balanced $T = 0$ gas [16]. The inset to (c) shows λ_0^{-1} , and includes a calculation using the momentum averaged upper branch T-matrix (solid line) as well as $\lambda_0^{-1} = (4\epsilon_F/3n)\mathcal{T}^{-1}(\vec{0}, 0)$. The sign change of λ_0 at $0.4 \leq (k_F a)^{-1} \leq 1$ is a robust feature of theory, and is consistent with our data.

We compare our data to a kinetic theory [17, 24] in which collisions are described in terms of the many-body T-matrix $\mathcal{T}(\vec{q}, \omega)$, which gives the low-energy effective interaction between fermions near the Fermi surface, whose center-of-mass momentum and energy are $\hbar\vec{q}$ and $\hbar\omega$, respectively [17]. Kinetic theory relates γ to a momentum average of \mathcal{T} [9, 17, 24]; this result is shown in Figs. 3 and 4. At low temperatures, \mathcal{T} is peaked about $\vec{q} = 0, \omega = 0$, and γ is well approximated by $\gamma = -\text{Re}\mathcal{T}(\vec{0}, 0)\tau_\perp n/\hbar$, where n is number density [9]. We use this to interpret some of our results in what follows. A simple interpretation of the \mathcal{T} is given by its weakly interacting limit in vacuum, $\mathcal{T} \rightarrow -(4\pi\hbar^2/m)f(k)$, where $f(k) = -1/(a^{-1} + ik)$ is the s-wave scattering amplitude, a is the s-wave scattering length, and k is the relative wave vector of two colliding fermions. More generally, the sign of $\text{Re}\mathcal{T}$ reveals whether dressed interactions in the gas are attractive or repulsive [17].

The conceptual simplicity of λ is that the ratio $-\gamma/D_0^\perp$ eliminates τ_\perp , leaving a quantity proportional to $\text{Re}\mathcal{T}$.

However, m^* is not known for the full range of polarizations, temperatures, and interaction strengths probed here. We report instead $\lambda_0 \equiv -\hbar\gamma/(2mD_0^\perp) \propto \text{Re } \mathcal{T}(\vec{0}, 0)$ with the bare mass [31]. The pair D_0^\perp and λ_0 encapsulate the dissipative and reactive effects of scattering.

At unitarity, we observe that λ_0 depends sensitively on $(T/T_F)_i$ and approaches zero at high temperatures (Fig. 3c). This is in contrast to the temperature insensitivity of spin-wave behavior in a weakly interacting Fermi gas [13]. At high temperatures, \mathcal{T} reduces to the two-body scattering amplitude mentioned above, which is purely imaginary at unitarity. As a result, λ_0 approaches zero. At low temperature, however, the degenerate Fermi sea restores a non-zero $\text{Re } \mathcal{T}$ and hence λ_0 .

For all interaction strengths in Fig. 4, data are analyzed as described above for unitarity. However, the validity of our hydrodynamic model likely breaks down at weaker interactions. We estimate that the mean free path $\ell \approx 3D_0/k_F$ at peak density changes from 300 nm at $(k_F a)^{-1} \approx 0$ to $3\mu\text{m}$ at $|k_F a|^{-1} = 2$. This approaches both the pitch of the spin-spiral, $1/\alpha t \approx 4\mu\text{m}$ at $t_e \sim 1\text{ ms}$, and the Thomas-Fermi radius of the cloud, $5\mu\text{m}$, along the x_3 direction. Thus we expect the data analysis based on Eq. (1) to be most accurate in the strongly interacting regime.

Figure 4a shows an approximately linear change in γ across $-1 \leq (k_F a)^{-1} \leq 3$. This agrees only qualitatively with our kinetic calculation (solid line). However the calculation is for full and constant polarization, and does not encompass the dynamic temperature, nor the inhomogeneous density of the cloud. A second salient feature of the data is the minimum in D_0^\perp near the scattering resonance, which is reminiscent of behavior seen in other transport parameters [2, 7, 32]. Strong collisions impede the transport of spin. As with γ , the best-fit D_0^\perp saturates at larger $|k_F a|^{-1}$, perhaps due to finite-size effects that remain to be understood.

The LR effect changes sign in the range $0 < (k_F a)^{-1} \lesssim 1.3$ (see Figs. 4a,c). This indicates that the effective interaction between fermions changes sign as one tunes the system across the Feshbach resonance [17]. Such a sign change is only possible if the system switches from the “upper branch” of the energy spectrum near the Feshbach resonance [33–36] to the lower branch, in which interactions are attractive.

The sign change of $\text{Re } \mathcal{T}(\vec{0}, 0)$ has been previously discussed [37, 38] in the context of an upper-branch instability, in which atoms decay to form bound pairs in the lower branch [39–41]. To search for dimers that would be produced by the pairing instability, we use a combination of magneto-association and spin-flip spectroscopy (Fig. 5). We observe that for $0 < (k_F a)^{-1} \lesssim 1.3$, the same range of $(k_F a)^{-1}$ where γ changes sign, there are weakly-bound Feshbach dimers, even though $a > 0$ for the entire experimental sequence. We shade this range in Fig. 4, to flag the simultaneous presence of upper- and lower-branch

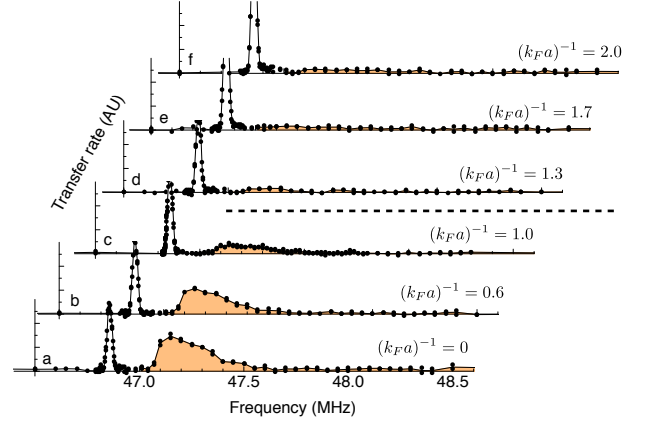


FIG. 5. Presence of dimers above the Feshbach resonance. At the indicated initial $(k_F a)^{-1}$, a superposition is created with $\theta = \pi/2$ and held for 3 ms. The field is then swept to 200.0 G in 5 ms, which magneto-associates some lower-branch pairs into dimers with a binding energy of $h \times 200\text{ kHz}$. Dimers are identified with their rf dissociation spectrum, using an 80- μs pulse near the 46.85 MHz spin-flip resonance from the $|+z\rangle$ state to a previously unoccupied Zeeman state [42]. Each plot shows the transfer rate versus rf frequency. For traces (a), (b), and (c), there is a clearly identified molecular feature above 47.0 MHz (spectral weight shaded in orange). However for traces (d), (e), and (f), the spectral weight above 47.0 MHz is insensitive to field, and consistent with the noise of the measurement.

atoms. No clear evidence of Feshbach dimers appears at $(k_F a)^{-1} \geq 1.3$, however more deeply bound dimers would not appear in our detection method [40].

In summary, we have observed an unambiguous signature of the Leggett-Rice effect in a strongly interacting Fermi gas. In the limit of zero temperature, γ and D_0^\perp are scale-invariant universal transport parameters of the unitary Fermi gas. The value of D_0^\perp reveals the strength of dissipative scattering in the gas. It is near the proposed quantum limit, such that the inferred value of τ_\perp is comparable to the “Planck time” \hbar/ϵ_F [43]. This raises the possibility that incoherent transport may play a role, i.e., that a quasiparticle-based picture may be incomplete.

The Leggett-Rice effect reveals the reactive component of scattering between fermions of unlike spin. The nonzero value of γ tells us that spin waves in a unitary Fermi gas are dispersive [44], or in other words, that the gas has a spin stiffness in the long-wavelength limit [45, 46]. Spin stiffness is an essential ingredient of ground-state magnetic textures [47]. Even though magnetic ordering does not occur in the conditions of our experiments, this same energetic term is clearly observed with our interferometric measurement.

We thank E. Demler, R. Ragan, and A. Paramekanti for stimulating conversations, and N. Zuber for experimental assistance. This work was supported by NSERC, by AFOSR under FA9550-13-1-0063, by ARO under W911NF-14-1-0282, and by RGC under HKU-709313P.

-
- [1] C. Cao, E. Elliott, J. Joseph, H. Wu, J. Petricka, T. Schäfer, and J. E. Thomas, *Science* **331**, 58 (2011).
- [2] A. Sommer, M. Ku, G. Roati, and M. W. Zwierlein, *Nature* **472**, 201 (2011); A. Sommer, M. Ku, and M. W. Zwierlein, *New J. Phys.* **13**, 055009 (2011).
- [3] A. B. Bardou, S. Beattie, C. Luciuk, W. Cairncross, D. Fine, N. S. Cheng, G. J. A. Edge, E. Taylor, S. Zhang, S. Trotzky, and J. H. Thywissen, *Science* **344**, 722 (2014).
- [4] P. K. Kovtun, D. T. Son, and A. O. Starinets, *Phys. Rev. Lett.* **94**, 111601 (2005); T. Schäfer and D. Teaney, *Rep. Prog. Phys.* **72**, 126001 (2009); T. Enss, R. Haussmann, and W. Zwerger, *Ann. Phys.* **326**, 770 (2011).
- [5] G. M. Bruun, *New J. Phys.* **13**, 035005 (2011).
- [6] T. Enss and R. Haussmann, *Phys. Rev. Lett.* **109**, 195303 (2012).
- [7] M. Koschorreck, D. Pertot, E. Vogt, and M. Köhl, *Nature Phys.* **9**, 405 (2013).
- [8] E. L. Hahn, *Phys. Rev.* **80**, 580 (1950); H. Y. Carr and E. M. Purcell, *ibid.* **94**, 630 (1954); H. C. Torrey, *ibid.* **104**, 563 (1956).
- [9] J. W. Jeon and W. J. Mullin, *Phys. Rev. Lett.* **62**, 2691 (1989); W. J. Mullin and J. W. Jeon, *J Low Temp Phys* **88**, 433 (1992); A. Meyerovich, *Physics Letters A* **107**, 177 (1985); A. E. Meyerovich and K. A. Musaelian, *Phys. Rev. Lett.* **72**, 1710 (1994).
- [10] D. Wulin, H. Guo, C.-C. Chien, and K. Levin, *Phys. Rev. A* **83**, 061601 (2011); G. M. Bruun and C. J. Pethick, *Phys. Rev. Lett.* **107**, 255302 (2011); H. Heiselberg, *ibid.* **108**, 245303 (2012); M. P. Mink, V. P. J. Jacobs, H. T. C. Stoof, R. A. Duine, M. Polini, and G. Vignale, *Phys. Rev. A* **86**, 063631 (2012); H. Kim and D. A. Huse, *ibid.* **86**, 053607 (2012); O. Goulko, F. Chevy, and C. Lobo, *New J. Phys.* **14**, 073036 (2012); T. Enss, C. Küppersbusch, and L. Fritz, *Phys. Rev. A* **86**, 013617 (2012); O. Goulko, F. Chevy, and C. Lobo, *Phys. Rev. Lett.* **111**, 190402 (2013).
- [11] A. J. Leggett and M. J. Rice, *Phys. Rev. Lett.* **20**, 586 (1968); A. J. Leggett, *J. Phys. C* **3**, 448 (1970).
- [12] The relation of γ to the conventional LR parameter μ is $\gamma = n\mu/2$.
- [13] X. Du, L. Luo, B. Clancy, and J. E. Thomas, *Phys. Rev. Lett.* **101**, 150401 (2008); X. Du, Y. Zhang, J. Petricka, and J. E. Thomas, *ibid.* **103**, 010401 (2009).
- [14] J. Heinze, J. S. Krauser, N. Flaschner, K. Sengstock, C. Becker, U. Ebling, A. Eckardt, and M. Lewenstein, *Phys. Rev. Lett.* **110**, 250402 (2013).
- [15] F. Piéchon, J. N. Fuchs, and F. Laloë, *Phys. Rev. Lett.* **102**, 215301 (2009); S. S. Natu and E. J. Mueller, *Phys. Rev. A* **79**, 051601 (2009).
- [16] K. Miyake, W. J. Mullin, and P. C. E. Stamp, *J Phys-Paris* **46**, 663 (1985).
- [17] See Supplemental Material at <http://link.aps.org/supplemental/xxx>, which includes Refs. 18–20, for further details of experimental and theoretical methods.
- [18] H. Akimoto, D. Candela, J. S. Xia, W. J. Mullin, E. D. Adams, and N. S. Sullivan, *Phys. Rev. Lett.* **90**, 105301 (2003).
- [19] T. Enss, *Phys. Rev. A* **86**, 013616 (2012).
- [20] C. A. R. Sá de Melo, M. Randeria, and J. R. Engelbrecht, *Phys. Rev. Lett.* **71**, 3202 (1993).
- [21] C. Chin, R. Grimm, P. Julienne, and E. Tiesinga, *Rev. Mod. Phys.* **82**, 1225 (2010).
- [22] B. S. Chandrasekhar, *Applied Physics Letters* **1**, 7 (1962); A. M. Clogston, *Phys. Rev. Lett.* **9**, 266 (1962).
- [23] Y.-I. Shin, C. H. Schunck, A. Schirotzek, and W. Ketterle, *Nature* **451**, 689 (2008).
- [24] T. Enss, *Phys. Rev. A* **88**, 033630 (2013).
- [25] R. Ragan, K. Grunwald, and C. Glenz, *J. Low Temp Phys* **126**, 163 (2002).
- [26] G. Baym and C. J. Pethick, *Landau Fermi-Liquid Theory: Concepts and Applications* (Wiley-VCH, 1991).
- [27] S. Nascimbène, N. Navon, K. J. Jiang, F. Chevy, and C. Salomon, *Nature* **463**, 1057 (2010); S. Nascimbène, N. Navon, S. Pilati, F. Chevy, S. Giorgini, A. Georges, and C. Salomon, *Phys. Rev. Lett.* **106**, 215303 (2011).
- [28] X. Deng, J. Mravlje, R. Žitko, M. Ferrero, G. Kotliar, and A. Georges, *Phys. Rev. Lett.* **110**, 086401 (2013).
- [29] D. S. Greywall, *Phys. Rev. B* **27**, 2747 (1983).
- [30] A. J. Leggett, *Annals of Physics* **46**, 76 (1968).
- [31] For theory curves, we use $\chi m^*/m\chi_0 = 1$, which is correct in the weakly interacting limit but introduces a systematic error for an interacting gas, on the order of 20% for the balanced, low-temperature unitary gas.
- [32] E. Elliott, J. A. Joseph, and J. E. Thomas, *Phys. Rev. Lett.* **113**, 020406 (2014); M. Bluhm and T. Schaefer, *arXiv:1410.2827*.
- [33] L. Pricoupenko and Y. Castin, *Physical Review A - Atomic, Molecular, and Optical Physics* **69**, 051601 (2004).
- [34] S. Pilati, G. Bertainia, S. Giorgini, and M. Troyer, *Phys. Rev. Lett.* **105**, 030405 (2010).
- [35] S.-Y. Chang, M. Randeria, and N. Trivedi, *Proc. Nat. Acad. Sci.* **108**, 51 (2011).
- [36] V. B. Shenoy and T.-L. Ho, *Phys. Rev. Lett.* **107**, 210401 (2011).
- [37] D. Pekker, M. Babadi, R. Sensarma, N. Zinner, L. Pollet, M. W. Zwierlein, and E. Demler, *Phys. Rev. Lett.* **106**, 050402 (2011).
- [38] I. Sodemann, D. A. Pesin, and A. H. MacDonald, *Phys. Rev. A* **85**, 033628 (2012).
- [39] C. Sanner, E. J. Su, W. Huang, A. Keshet, J. Gillen, and W. Ketterle, *Phys. Rev. Lett.* **108**, 240404 (2012); Y.-R. Lee, M.-S. Heo, J.-H. Choi, T. T. Wang, C. A. Christensen, T. M. Rvachov, and W. Ketterle, *Phys. Rev. A* **85**, 063615 (2012).
- [40] S. Zhang and T.-L. Ho, *New J. Phys.* **13**, 055003 (2011).
- [41] X. Cui and H. Zhai, *Phys. Rev. A* **81**, 041602 (2010); G. J. Conduit and E. Altman, *ibid.* **82**, 043603 (2010); P. N. Ma, S. Pilati, M. Troyer, and X. Dai, *Nat Phys* **8**, 601 (2012); S. Pilati, I. Zintchenko, and M. Troyer, *Phys. Rev. Lett.* **112**, 015301 (2014).
- [42] See C. A. Regal, C. Ticknor, J. L. Bohn, and D. S. Jin, *Nature* **424**, 47 (2003) and further discussion in Supplementary Material.
- [43] S. A. Hartnoll, *arXiv:1405.3651*; J. A. N. Bruin, H. Sakai, R. S. Perry, and A. P. Mackenzie, *Science* **339**, 804 (2013).
- [44] V. P. Silin, *Sov. Phys. JETP* **6**, 945 (1958).
- [45] V. P. Mineev, *Phys. Rev. B* **72**, 144418 (2005).
- [46] Private communication, E. Demler.
- [47] I. Berdnikov, P. Coleman, and S. H. Simon, *Phys. Rev. B* **79**, 224403 (2009); L. J. LeBlanc, J. H. Thywissen, A. A. Burkov, and A. Paramekanti, *Phys. Rev. A* **80**, 013607 (2009).