

This is the accepted manuscript made available via CHORUS. The article has been published as:

Origin of Excess Low-Energy States in a Disordered Superconductor in a Zeeman Field

Y. L. Loh, N. Trivedi, Y. M. Xiong, P. W. Adams, and G. Catelani

Phys. Rev. Lett. **107**, 067003 — Published 2 August 2011

DOI: [10.1103/PhysRevLett.107.067003](https://doi.org/10.1103/PhysRevLett.107.067003)

Origin of Excess Low Energy States in a Disordered Superconductor in a Zeeman Field

Y. L. Loh,¹ N. Trivedi,¹ Y. M. Xiong,² P. W. Adams,² and G. Catelani³

¹*Department of Physics, The Ohio State University, 191 W Woodruff Avenue, Columbus, OH 43210*

²*Department of Physics and Astronomy, Louisiana State University, Baton Rouge, Louisiana 70803, USA*

³*Department of Physics, Yale University, 217 Prospect Street, New Haven, CT 06520*

Tunneling density of states measurements of disordered superconducting (SC) Al films in high Zeeman fields reveal a significant population of subgap states which cannot be explained by standard BCS theory. We provide a natural explanation of these excess states in terms of a novel disordered Larkin-Ovchinnikov (dLO) phase that occurs near the spin-paramagnetic transition at the Chandrasekhar-Clogston critical field. The dLO superconductor is characterized by a pairing amplitude that changes sign at domain walls. These domain walls carry magnetization and support Andreev bound states that lead to distinct spectral signatures at low energy.

A central theme in condensed matter physics is the quest for new states of matter with unusual arrangements of interacting electrons, spins, and atoms. The interplay between superconductivity and magnetism is an especially rich source of interesting physics that gives rise to various types of exotic superconductors such as cuprates, pnictides, ruthenates, and heavy-fermion materials [1, 2]. There is also, however, the possibility of exotic superconductivity of a different type, which arises when a conventional BCS superconductor at low temperature is subjected to an external Zeeman field. In the simplest scenario, the superconductor undergoes a first-order transition into a polarized normal Fermi liquid [3, 4] when the Zeeman splitting becomes of the order of the superconducting gap Δ_0 at the Chandrasekhar-Clogston critical field $\mu_B H_{CC} \approx \Delta_0/\sqrt{2}$. However, nature has a more intriguing way of resolving the tussle: the electrons can self-organize into a novel intermediate state known as a Fulde-Ferrell-Larkin-Ovchinnikov (FFLO) state near H_{CC} . [5–10] An FFLO state consists of regions of positive and negative pairing amplitude separated by domain walls where the magnetization is piled up; it can be thought of as an “electronic liquid crystal,” an example of emergent microscale phase separation. Interest in FFLO physics crosses traditional boundaries between condensed matter, cold atomic gases[11], quantum chromodynamics[12], nuclear physics, and astrophysics[13], and there is currently an intense effort to search for FFLO phases in superconductors as well as in cold atoms[14].

Hitherto, only thermodynamic signatures of the FFLO phase have been reported, and these have been limited to a few layered organic superconductors and the heavy fermion material CeCoIn_5 [15–17]. The realization of FFLO in traditional superconducting systems has been hampered by its sensitivity to disorder and spin-orbit scattering. Notwithstanding these issues, we show that even in the presence of disorder, where the fully coherent FFLO phase is suppressed, spectroscopic manifestations of FFLO fluctuations are readily observable.

Main results: We present density of states (DoS) calculations based on a disordered attractive Hubbard model, along with low-temperature tunneling DoS measurements on ultra-thin Al films. We show that, contrary to popular belief, FFLO physics is not completely washed out by disorder. In fact, over a significant range of Zeeman fields we find a disordered Larkin-Ovchinnikov (dLO) state characterized by bound states in domain walls and low-energy spectral weight, which provides a natural explanation of the experimental anomalies.[18] Our calculations self-consistently account for the disorder and allow the pairing amplitude to adjust to the disorder profile. The novel dLO phase is robust to variations in field and disorder, and imprints a unique signature in the low-energy DoS within the superconducting gap.

Experimental setup: In the present study planar tunnel junctions formed on 3 nm-thick Al films were used to extract the low temperature quasiparticle DoS. Aluminum has a well documented low spin-orbit scattering rate [20] and superconducting transition temperature $T_c = 2.7$ K with a zero field gap $\Delta_o \approx 0.43$ mV in thin film form. [For sample preparation see supplement]. Measurements of resistance and tunneling were carried out on an Oxford dilution refrigerator using a standard *dc* four-probe technique. Magnetic fields of up to 9 T were applied using a superconducting solenoid. A mechanical rotator was employed to orient the sample *in situ* with a precision of $\sim 0.1^\circ$. The films were moderately disordered with sheet resistances of the order of $1k\Omega$, well below the quantum of resistance for superconductivity $R_Q = h/4e^2 = 6.4$ k Ω .

Experimental results and comparison with standard BCS theory: We present measurements of the tunneling conductance G of Al films, which is mainly proportional to the superconducting DoS at the low temperatures used. Figure 1(a) shows the bias dependence $G(V)$ in a parallel field $H = 4.75$ T at 100 mK, in which the BCS coherence peaks have been Zeeman-split by the applied field. Figure 1(b) shows the parallel-field dependence of the zero-bias tunneling conductance $G(0)$,

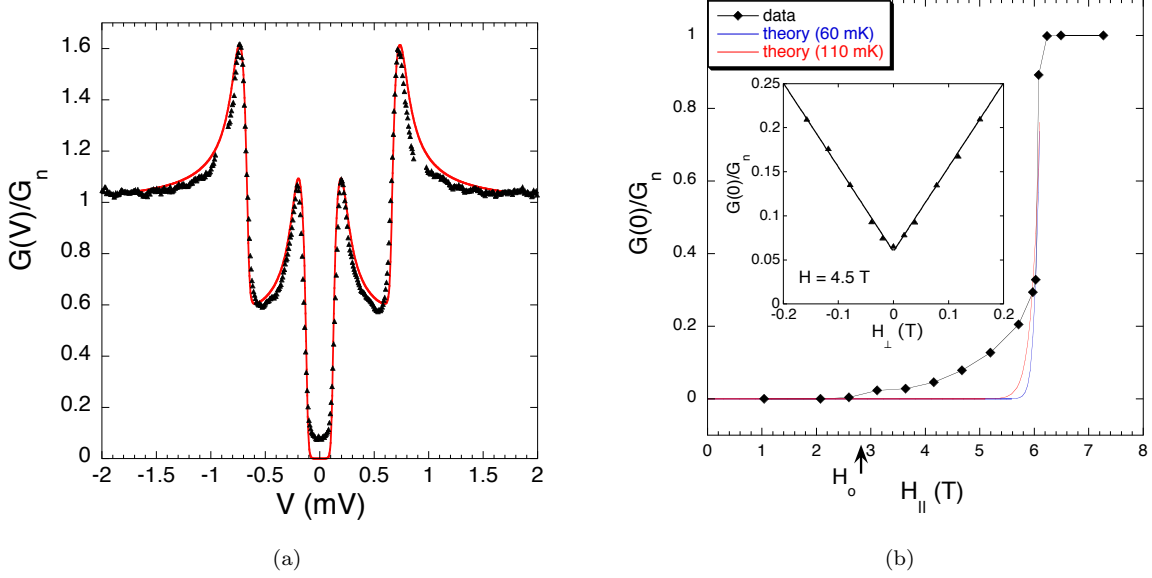


FIG. 1: (a) Tunneling conductance $G(V)$ normalized by normal state conductance $G_n \sim (1 \text{ k}\Omega)^{-1}$ for a 24 Å superconducting Al film in a 4.75 T parallel field at 100 mK (symbols=experiment, curve=homogeneous theory). (b) Zero-bias tunneling conductance $G(0)$ at 60 mK as a function of parallel field H . Between $H_0 \sim 2.8$ T and $H_{c\parallel} \sim 6.1$ T, the homogeneous theory (blue curve) significantly underestimates the number of states near the Fermi energy, and even when the temperature is artificially increased (red curve) it is unable to describe the broad tail in $G(0)$. We ascribe the discrepancy to a disordered LO phase. (Inset) Tunnel conductance as a function of $H_{\perp} = 4.5 \sin(\theta)$ where θ is the tilt angle θ . The solid lines are a linear least-squares fit to the data. The sharp V-shaped minimum allows us to accurately determine parallel alignment.

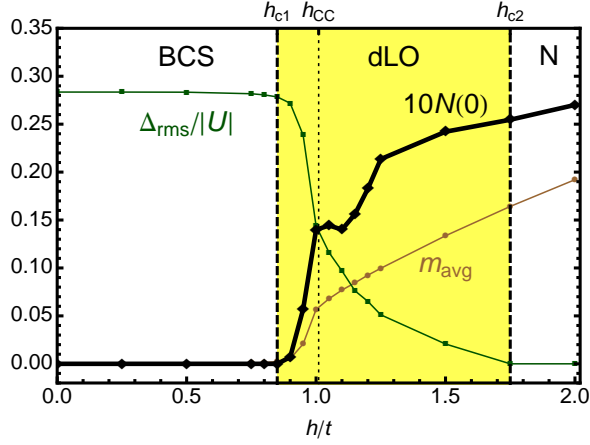


FIG. 2: Root-mean-square pairing amplitude Δ_{rms} , average magnetization m_{avg} , and Fermi-level density of states $N(0)$ as functions of Zeeman field h , in units of the hopping amplitude t (see Eq. (1)). For $h_{c1} < h < h_{c2}$ there is a disordered LO state with coexistent pairing and magnetization, in which the gap is partially filled. The results are obtained using BdG simulations on a 36×36 Hubbard model at weak disorder $W = 1t$ (well below the critical disorder[19] for the destruction of superconductivity $W_c \sim 3t$), nonzero chemical potential $\mu = -0.25t$ to avoid perfect nesting effects at half-filling, low temperature $T = 0.1t$, and a relatively large attraction $|U| = 4t$ so that the coherence length is less than the system size. $h = \frac{1}{2}g\mu_B H$, where $g \approx 2$ is the g -factor, μ_B is the Bohr magneton, and H is the parallel field.

which is zero in the conventional superconducting state ($H < H_0 \approx 2.8$ T) and constant in the normal state ($H > H_{c\parallel} \approx 6.1$ T); however, there is a significant tail in $G(0)$ over a range of fields $H_0 < H < H_{c\parallel}$. The colored curves in Fig. 1(a) and 1(b) are obtained within homogenous BCS mean field theory by solving the Usadel equations for the disorder-averaged semiclassical Green's functions together with the self-consistent equations for the *uniform* order parameter and the internal magnetic field. The parameters involved are the gap energy, spin-orbit scattering rate, the orbital depairing rate, and the antisymmetric Fermi-liquid parameter; they are determined by fits[21, 22] to full spectra as in Fig. 1(a).

The observed excess zero-bias conductance $G(0)$ can have various origins. (i) Imperfect alignment: The inset of Fig. 1(b), shows $G(0)$ at several alignment angles between the film plane and the applied field. It is evident that our alignment mechanism is precise enough to find parallel orientation within the limits of the sensitivity of the tunneling conductance to H_{\perp} , the perpendicular field component. (ii) Junction leakage is ruled out because all of the junctions used in this study had a very low zero-bias conductance in zero field, $G(2\text{mV})/G(0) \sim 10^2 - 10^3$ at 100 mK. (iii) Material inhomogeneities: In principle could lead to broadened transitions, however, the zero-field gap in Al (and hence the nominal critical field h_{CC}) varies by only 20% over a very wide range of sheet resistance[23] and averaging over a distribution of gaps

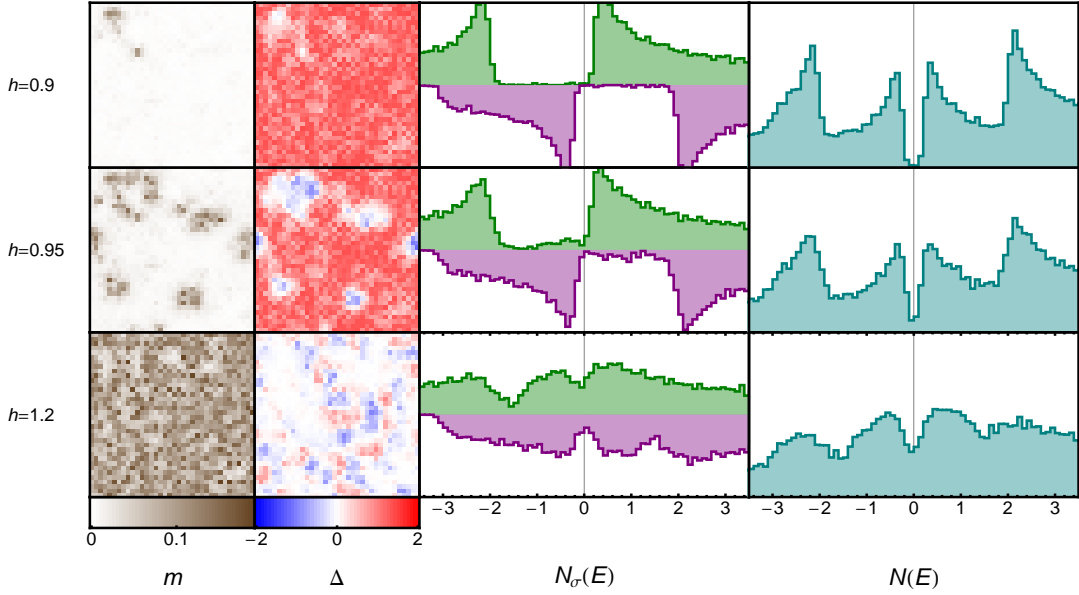


FIG. 3: The first two columns show spatial maps of the local pairing amplitude Δ and the magnetization m . The third column shows the densities of states (DoS's) of up and down electrons $N_\sigma(E)$. The last column shows the total DoS $N(E)$. For intermediate fields (e.g., $h/t = 0.95$ and $h/t = 1.2$) the system exhibits disordered Larkin-Ovchinnikov states with domain walls at which m is finite, Δ changes sign, and the DoS becomes finite at low energy. Other parameters are as in Fig. 2.

fails to explain the large range of H_\parallel over which $G(0)$ is finite. (iv) Pair-breaking: These effects scale as Dd^3 , where D is the normal state diffusivity and d is the film thickness. For our films as d is decreased from 3 nm to 2 nm, D decreases by an order of magnitude, but $G(0)$ hardly changes. Furthermore, recent tunneling measurements of Al-EuS bilayers have shown that a comparable $G(0)$ is produced by an interface-induced exchange field, which is a pure Zeeman field with no orbital depairing effects. [24]

Disordered LO states and excess low-energy spectral weight: Having ruled out all the above explanations, we now argue that the anomalous excess zero-bias conductance at intermediate fields is an *intrinsic* property of the condensate due to the development of an exotic disordered Larkin-Ovchinnikov (dLO) phase with an *inhomogeneous* pairing amplitude and magnetization.

Our model consists of the attractive Hubbard Hamiltonian with a disorder potential and a Zeeman field,

$$H = \sum_{\mathbf{r}\mathbf{r}'} t_{\mathbf{r}\mathbf{r}'} c_{\mathbf{r}\sigma}^\dagger c_{\mathbf{r}'\sigma} + \sum_{\mathbf{r}\sigma} (V_{\mathbf{r}} - \mu - h\sigma)(n_{\mathbf{r}\sigma} - \frac{1}{2}) - |U| \sum_{\mathbf{r}} (n_{\mathbf{r}\uparrow} - \frac{1}{2})(n_{\mathbf{r}\downarrow} - \frac{1}{2}) \quad (1)$$

where $t_{\mathbf{r}\mathbf{r}'}$ are hopping amplitudes (equal to t , taken as the unit of energy) between nearest-neighbor sites \mathbf{r} and \mathbf{r}' , $n_{\mathbf{r}\sigma} = c_{\mathbf{r}\sigma}^\dagger c_{\mathbf{r}\sigma}$ is the number operator for fermions of spin index $\sigma = \pm 1$ at site \mathbf{r} , μ is the average chemical potential, h is the Zeeman field, and U is the local pairwise Hubbard interaction. The disorder potential $V_{\mathbf{r}}$ at

each site is picked independently from a uniform distribution on $[-\frac{W}{2}, \frac{W}{2}]$. We calculate the local densities $n_{\mathbf{r}\sigma}$, pairing amplitude $\Delta_{\mathbf{r}} = |U| \langle c_{\mathbf{r}\downarrow} c_{\mathbf{r}\uparrow} \rangle$, and spin-dependent DoS $N_\sigma(E)$ within a fully self-consistent Bogoliubov-de Gennes (BdG) framework including all Hartree shifts (see supplement for details). A phase diagram for this system was obtained in Ref. 25; in this paper we focus on spectral features.

As illustrated in Fig. 2, if Δ is restricted to be uniform, we find that the BCS- and normal-state free energies cross at $h_{CC} = 1.01t$, the critical field for the first-order Chandrasekhar-Clogston transition (here h_{CC} differs from $\Delta_0/\sqrt{2}$ due to the moderate value of U). However, if $\Delta(\mathbf{r})$ is allowed to be inhomogeneous, BdG calculations predict *two* transitions, at a lower critical field $h_{c1} = 0.85t$ and an upper critical field $h_{c2} = 1.75t$. The intermediate state ($h_{c1} < h < h_{c2}$) has both a finite pairing amplitude and a finite magnetization.

A physical understanding is provided in Fig. 3, which shows the local pairing amplitude $\Delta(\mathbf{r})$, local magnetization $m(\mathbf{r}) = \frac{1}{2} [n_{\uparrow}(\mathbf{r}) - n_{\downarrow}(\mathbf{r})]$, and spatially averaged DoS's of up and down spins $N_\sigma(E)$, for various values of h . At low fields the system is a BCS superconductor with a nearly uniform order parameter $\Delta(\mathbf{r}) \approx \Delta_0$, whose DoS contains coherence peaks at $\pm \Delta \pm h$ slightly broadened by inhomogeneous Hartree shifts [26, 27]. At high fields the system is normal (non-superconducting) with nearly uniform magnetization. At intermediate fields there is a disordered Larkin-Ovchinnikov (dLO) state with the following features: (1) There is a strong modulation of the pairing amplitude $\Delta(\mathbf{r})$ which changes sign between pos-

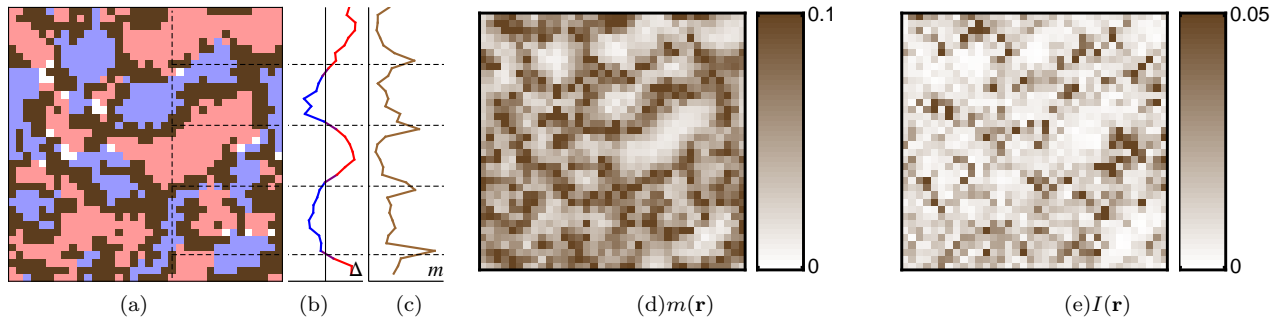


FIG. 4: (a) Combined plot of $m(\mathbf{r})$ and $\Delta(\mathbf{r})$ for $h/t = 1$ (other parameters as in Fig. 2). Red (blue) indicates regions where $\Delta(\mathbf{r})$ is large and positive (negative). Brown regions, where the magnetization $m(\mathbf{r})$ is large, occur at domain walls where Δ changes sign. White regions are hills or valleys of the disorder potential corresponding to empty sites or localized pairs that participate in neither superconductivity nor magnetism. (b) and (c) show oscillations of Δ along the vertical dashed line in panel (a). (d) and (e) show the correspondence between magnetization $m(\mathbf{r})$ and low-energy spectral weight $I(\mathbf{r}) = \int_{-0.1t}^{0.1t} dE N_{\mathbf{r}}(E)$.

itive and negative values. The oscillations at wavevector $q_{\text{LO}} \approx 2k_F$ are partially disrupted by the disorder potential. (2) The magnetization is finite in the domain walls where the pairing amplitude is small. (3) *There is significant low-energy weight in the DoS*, as illustrated in the rightmost column of Fig. 3. This is the main new result of this paper, and it is a likely explanation for the similar low-energy weight seen in experiments (Fig. 1).

Origin of low-energy states: When the Zeeman field exceeds a certain lower critical field, magnetization begins to penetrate the sample in the form of domain walls (brown regions in Fig. 4(a)). The majority electrons are unable to enter the superconducting regions due to the gap, and so they are confined to the domain walls by Andreev reflection, forming Andreev bound states with a distribution of energies. Whereas in a clean LO state[10, 28] tunneling between domain walls gives rise to subgap bands, in a dLO state the bound states are likely to remain localized, but they still contribute to the low-energy DoS. Indeed, comparing Figs. 4(d) and (e) shows that the low-energy weight is concentrated in the same regions as the magnetization. The tunneling DoS (unlike transport measurements) is sensitive to local electronic structure, and hence the low-energy spectral signatures of LO should remain even when phase fluctuations prevent the development of long-range LO order.[29]

We conclude that dLO physics is a likely explanation of the longstanding mystery of excess zero-bias tunneling conductance of Al films near the spin-paramagnetic transition.[18] Our results suggest that the parallel-field-tuned[30, 31] superconductor-insulator transition (SIT) occurs via a dLO phase in which the gap is *filled in* by Andreev bound states. This scenario is distinct from the zero-field thickness-tuned “fermionic” SIT where the gap *closes*[32–34], and from the “bosonic” SIT [26, 27, 35–37] where the gap appears to *remain finite* across the SIT.

We acknowledge support from the U.S. Department of Energy, Office of Basic Energy Sciences, Division of

Materials Sciences and Engineering under Awards DE-FG02-07ER46423 (YLL,NT) and DE-FG02-07ER46420 (PWA). GC is supported by Yale University.

-
- [1] J. Zaanen, *et al.*, *Nature Physics*, **2**, 138 (2006).
 - [2] G. R. Stewart, *Rev. Mod. Phys.*, **56**, 755 (1984).
 - [3] B. S. Chandrasekhar, *Appl. Phys. Lett.*, **1**, 7 (1962).
 - [4] A. M. Clogston, *Phys. Rev. Lett.*, **9**, 266 (1962).
 - [5] P. Fulde and R. A. Ferrell, *Phys. Rev.*, **135**, A550 (1964).
 - [6] A. I. Larkin and Y. N. Ovchinnikov, *Zh. Eksp. Teor. Fiz.*, **47**, 1136 (1964), also *Sov. Phys. JETP* **20**, 762 (1965).
 - [7] K. Machida and H. Nakanishi, *Phys. Rev. B*, **30**, 122 (1984).
 - [8] H. Burkhardt and D. Rainer, *Ann. Physik*, **3**, 181 (1994).
 - [9] N. Yoshida and S.-K. Yip, *Phys. Rev. A*, **75**, 063601 (2007).
 - [10] Y. L. Loh and N. Trivedi, *Phys. Rev. Lett.*, **104**, 165302 (2010).
 - [11] L. Radzihovsky and D. E. Sheehy, *Rep. Prog. Phys.*, **73**, 076501 (2010).
 - [12] R. Casalbuoni and G. Nardulli, *Rev. Mod. Phys.*, **76**, 263 (2004).
 - [13] M. Alford, J. A. Bowers, and K. Rajagopal, *Phys. Rev. D*, **63**, 074016 (2001).
 - [14] Y. A. Liao, *et al.*, *Nature*, **467**, 567 (2010).
 - [15] H. A. Radovan, *et al.*, *Nature*, **425**, 51 (2003).
 - [16] G. Koutroulakis, *et al.*, *Phys. Rev. Lett.*, **104**, 087001 (2010).
 - [17] Y. Yanase, *New Journal of Physics*, **11**, 055056 (2009).
 - [18] P. W. Adams, *Phys. Rev. Lett.*, **92**, 067003 (2004).
 - [19] N. Trivedi, R. T. Scalettar, and M. Randeria, *Phys. Rev. B*, **54**, R3756 (1996).
 - [20] R. Meservey, P. M. Tedrow, and R. C. Bruno, *Phys. Rev. B*, **11**, 4224 (1975).
 - [21] G. Catelani, X. S. Wu, and P. W. Adams, *Phys. Rev. B*, **78**, 104515 (2008).
 - [22] G. Catelani, Y. M. Xiong, X. S. Wu, and P. W. Adams, *Phys. Rev. B*, **80**, 054512 (2009).
 - [23] W. Wu and P. W. Adams, *Phys. Rev. Lett.*, **73**, 1412 (1994).

- [24] Y. M. Xiong, S. Stadler, P. W. Adams, and G. Catelani, *Phys. Rev. Lett.*, **106**, 247001 (2011).
- [25] Q. Cui and K. Yang, *Phys. Rev. B*, **78**, 054501 (2008).
- [26] A. Ghosal, M. Randeria, and N. Trivedi, *Phys. Rev. Lett.*, **81**, 3940 (1998).
- [27] A. Ghosal, M. Randeria, and N. Trivedi, *Phys. Rev. B*, **65**, 014501 (2001).
- [28] M. R. Bakhtiari, M. J. Leskinen, and P. Törmä, *Phys. Rev. Lett.*, **101**, 120404 (2008).
- [29] L. Radzihovsky and A. Vishwanath, *Phys. Rev. Lett.*, **103**, 010404 (2009).
- [30] F. Zhou and B. Spivak, *Phys. Rev. Lett.*, **80**, 5647 (1998).
- [31] Y. Dubi, Y. Meir, and Y. Avishai, *Nature*, **449**, 876 (2007).
- [32] V. F. Gantmakher and V. T. Dolgoplov, *Physics-Uspekhi*, **53**, 1 (2010).
- [33] J. M. Valles, R. C. Dynes, and J. P. Garno, *Phys. Rev. Lett.*, **69**, 3567 (1992).
- [34] A. M. Finkel'stein, *Physica B*, **197**, 636 (1994).
- [35] M. P. A. Fisher, P. B. Weichman, G. Grinstein, and D. S. Fisher, *Phys. Rev. B*, **40**, 546 (1989).
- [36] K. Bouadim, Y. L. Loh, M. Randeria, and N. Trivedi, arXiv:1011.3275.
- [37] H. Q. Nguyen, *et al.*, *Phys. Rev. Lett.*, **103**, 157001 (2009).