

This is the accepted manuscript made available via CHORUS. The article has been published as:

Energy gain by laser-accelerated electrons in a strong magnetic field

A. Arefiev, Z. Gong, and A. P. L. Robinson

Phys. Rev. E **101**, 043201 — Published 3 April 2020

DOI: [10.1103/PhysRevE.101.043201](https://doi.org/10.1103/PhysRevE.101.043201)

Energy gain by laser-accelerated electrons in a strong magnetic field

A. Arefiev,^{1,2} Z. Gong,^{3,4} and A. P. L. Robinson⁵

¹⁾*Department of Mechanical and Aerospace Engineering, University of California at San Diego, La Jolla, CA 92093*

²⁾*Center for Energy Research, University of California at San Diego, La Jolla, CA 92093*

³⁾*SKLNPT, School of Physics, Peking University, Beijing 100871, China*

⁴⁾*Center for High Energy Density Science, The University of Texas, Austin, TX 78712*

⁵⁾*Central Laser Facility, STFC Rutherford-Appleton Laboratory, Didcot, OX11 0QX, UK*

(Dated: 10 March 2020)

The manuscript deals with electron acceleration by a laser pulse in a plasma with a static uniform magnetic field B_* . The laser pulse propagates perpendicular to the magnetic field lines with the polarization chosen such that $(\mathbf{E}_{\text{laser}} \cdot \mathbf{B}_*) = 0$. The focus of the work is on the electrons with an appreciable initial transverse momentum that are unable to gain significant energy from the laser in the absence of the magnetic field due to strong dephasing. It is shown that the magnetic field can initiate an energy increase by rotating such an electron, so that its momentum becomes directed forward. The energy gain continues well beyond this turning point where the dephasing drops to a very small value. In contrast to the case of purely vacuum acceleration, the electron experiences a rapid energy increase with the analytically derived maximum energy gain dependent on the strength of the magnetic field and the phase velocity of the wave. The energy enhancement by the magnetic field can be useful at high laser amplitudes, $a_0 \gg 1$, where the acceleration similar to that in the vacuum is unable to produce energetic electrons over just tens of microns. A strong magnetic field helps leverage an increase in a_0 without a significant increase in the interaction length.

I. INTRODUCTION

Direct laser acceleration (DLA) is a robust mechanism for generating large populations of energetic electrons in plasmas irradiated by relativistic intensity laser pulses¹⁻⁴. It is also a reliable way to transfer the energy of an irradiating laser pulse to the plasma. One advantage of the direct laser acceleration is that it generates forward-directed electrons at relativistic laser intensities. The energetic electrons can then be leveraged to produce secondary particle (ion^{5,6}, neutron^{7,8}, positron⁹⁻¹¹) and radiation sources¹²⁻¹⁴.

We understand the term ‘DLA’ to mean the acceleration of electrons in an underdense plasma when the electron simultaneously experiences both the laser field and another field, which might be a self-consistent ‘plasma’ field or an externally applied field¹⁵. This is in contrast to both wakefield acceleration, and to schemes where a laser pulse accelerates an electron *in vacuo*, i.e. Vacuum Laser Acceleration (VLA). The earliest example of DLA is that of the ‘betatron resonance’ scheme which occurs in a ponderomotively-formed ion channel^{15,16}, however the term is now understood to refer to a much broader range of scenarios¹⁷. It is well known, via the Lawson-Woodward Theorem¹⁸, that a plane wave cannot impart energy to a solitary electron, and thus both the mechanistic means and efficiency of net energy gain are a matter of great concern in studies of DLA.

A useful reference point for the performance of DLA is the energy gain by an initially immobile electron irradiated by a plane electromagnetic wave in a vacuum^{19,20}. The maximum energy that the electron can achieve while

moving in a wave with a normalized amplitude a_0 is

$$\varepsilon_0 \equiv \gamma_0 m_e c^2 = (1 + a_0^2/2) m_e c^2, \quad (1)$$

where a_0 is defined in terms of the wave electric field E_0 and frequency ω as

$$a_0 \equiv |e|E_0/m_e c \omega. \quad (2)$$

Here m_e and e are the electron mass and charge and c is the speed of light. One can also relate the normalized amplitude to the wave intensity I_0 and wavelength λ , with $a_0 \approx 0.85 \sqrt{I_0 [10^{18} \text{ W/cm}^2] \lambda [\mu\text{m}]}$. Equation (1) indicates that an electron can achieve $\varepsilon_0 \approx 20 \text{ MeV}$ in a laser pulse with $I_0 \approx 10^{20} \text{ W/cm}^2$ and $\lambda = 1 \mu\text{m}$ ($a_0 \approx 8.5$). Most of the energy is associated with the forward motion at $a_0 \gg 1$. It is worth noting that the described energy gain can often directly translate into the net energy gain when the acceleration takes place inside a plasma, with the laser reflection serving as a mechanism that non-adiabatically decouples electrons from the accelerating laser pulse²¹.

One difficulty of extrapolating this result to higher I_0 is that the acceleration distance increases with laser intensity. The electron has to travel a considerable distance, Δ , with the laser pulse before it is able to achieve the energy given by Eq. (1). This distance roughly scales as $\Delta \propto \gamma_0 \lambda \propto a_0^2 \lambda$ (e.g. see Sec. III in Ref. [4]). At $a_0 \approx 50$, we have $\Delta > 100\lambda$.

Experiments aimed at measuring DLA in a plasma have shown that the electron energy can exceed $\gamma_0 m_e c^2$ (see Refs. [2 and 16]). The departure from the purely vacuum acceleration regime has been attributed

to the presence of quasi-static electric fields that arise in a plasma when the interaction exceeds the characteristic electron response time^{1,4,22,23}. Even though these fields are much weaker than the field of the laser $\max(E_{\text{wave}})$, they profoundly alter the electron dynamics to enhance $-(\mathbf{v} \cdot \mathbf{E}_{\text{wave}})$ or/and to prolong the time when $-(\mathbf{v} \cdot \mathbf{E}_{\text{wave}}) > 0$ (for example, see Refs. [4] and [24]). The increased work by the laser on the electron then leads to an improved energy gain compared to the purely vacuum regime.

In contrast to the static electric fields, the role of strong quasi-static magnetic fields has remained relatively unexplored in the context of the direct laser acceleration in plasmas irradiated by ultra-intense laser pulses. At currently achievable laser intensities, the magnetic field generated in the plasma is typically weaker than the plasma electric field (see examples provided in Refs. [25] and [4]), so it is then not surprising that the laser-driven magnetic field is only of secondary importance in this regime. The next generation of laser facilities is projected to reliably achieve on-target intensities exceeding 10^{22} W/cm² [26–28]. Numerical simulations performed in anticipation of achieving these intensities have shown that such an intense laser pulse is able to propagate through a classically overdense plasma and drive a very strong longitudinal plasma current (\sim MA)²⁹. This current can then generate and sustain a strong magnetic field (\sim MT)^{14,30,31}. The simulations have also revealed that the plasma electric fields in overdense plasmas become suppressed due to a reduced ion response time^{29,31}. The combination of the reduction in the electric field and the increase in the magnetic field means that a regime with a dominant quasi-static magnetic field will become accessible in overcritical plasmas irradiated by high-intensity laser pulses.

The already published results of particle-in-cell (PIC) simulations for such a regime (e.g. see Refs. [14] and [31]) clearly indicate that the presence of the slowly-evolving azimuthal magnetic field facilitates electron acceleration. Specifically, it is observed that the electrons can reach high energies, $\varepsilon \gg a_0 m_e c^2$, after travelling just tens of wavelengths with the laser pulse. The particle tracking has also revealed that the electrons are injected into the magnetic field by the transverse laser electric field from the ambient plasma, so they start the acceleration process with a substantial transverse relativistic momentum. The scaling for the energy gain in this regime is not well understood, but it is critically important for the development of gamma-ray sources based on synchrotron emission of laser-driven electrons.

Although the problem of electron motion in both strong EM waves and quasi-static magnetic fields has been considered before, the collective analysis reported in the literature has a number of crucial gaps. Most analyses have been concerned with magnetic field that is aligned parallel to the direction of laser propagation³². However analyses of the case where the magnetic field is transverse to the direction of laser propagation have suggested that net energy gain in this case is likely to be neg-

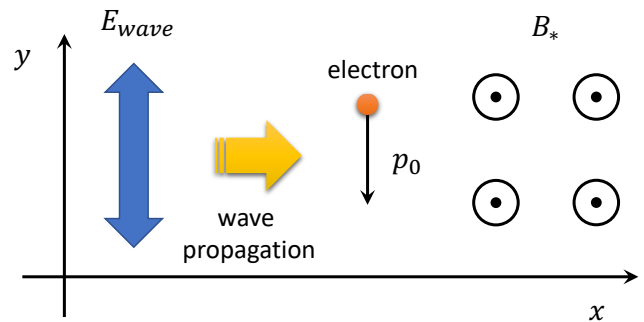


FIG. 1: Schematic representation of the considered setup where a plane electromagnetic wave irradiates a relativistic electron in a uniform magnetic field that is perpendicular to the wave propagation and to the wave electric field.

ligible (at least given certain assumptions)³³, which runs contrary to the intuitive notion that introducing such a field should break dynamical adiabaticity, and thus requires clarification. An obvious counter-example is the inverse free-electron laser (IFEL) concept³⁴, however this concept does not involve a plasma (vacuum propagation assumed) and it exploits a spatially oscillating rather than uniform field. There is therefore a need to explain precisely under what circumstances the combination of an EM wave and a quasi-static EM field lead to net energy gain, as two cases give *what appears* to be conflicting results.

In order to gain better insight into direct laser acceleration in the presence of quasi-static magnetic fields, we consider a simplified setup where an electron is irradiated by a plane electromagnetic wave in a uniform magnetic field \mathbf{B}_* that is transverse to the laser propagation (see Fig. 1). The presence of the plasma is accounted for by introducing a superluminal phase velocity, $v_{ph} > c$. We are specifically interested in determining how much energy an electron with an initial transverse momentum can gain over a time interval of just a single cyclotron period. In our setup, the electron trajectory remains in the plane perpendicular to the magnetic field \mathbf{B}_* , mimicking the dynamics observed during particle tracking in PIC simulations (see Fig. 3 of Ref. [14]). The setup captures the key element that is relevant to electron dynamics in a nonuniform azimuthal plasma magnetic field driven by an ultra-high intensity laser pulse¹⁴.

The rest of the manuscript consists of five sections. Section II provides the basic equations that describe the electron dynamics in our setup. An example of the direct laser acceleration in a uniform magnetic field is given in Sec. III. Section IV gives estimates for the maximum attainable energy and the corresponding spatial displacement. Detailed parameter scans obtained by numerically solving the equations from Sec. II and confirming the robustness of the estimates are given in Sec. V. Section VI examines the impact of the superluminality on the direct laser acceleration process. The results are summa-

rized in Sec. VII, where we also provide additional comments to emphasize the importance of the obtained results.

II. BASIC EQUATIONS

The dynamics of a relativistic electron is described by the following equations:

$$\frac{d\mathbf{p}}{dt} = -|e|\mathbf{E} - \frac{|e|}{\gamma m_e c} [\mathbf{p} \times \mathbf{B}], \quad (3)$$

$$\frac{d\mathbf{r}}{dt} = \frac{c}{\gamma} \frac{\mathbf{p}}{m_e c}, \quad (4)$$

where \mathbf{r} , \mathbf{p} are the electron position and momentum, t is the time,

$$\gamma = \sqrt{1 + p^2/m_e^2 c^2} \quad (5)$$

is the relativistic factor, and \mathbf{E} and \mathbf{B} are the electric and magnetic fields acting on the electron. In the regime under consideration, $\mathbf{E} = \mathbf{E}_{wave}$ is just the laser electric field, whereas $\mathbf{B} = \mathbf{B}_{wave} + \mathbf{B}_*$ is a superposition of the magnetic field of the laser and the static uniform magnetic field B_* .

In order to simplify our analysis, we approximate the laser pulse as a plane linearly polarized electromagnetic wave with a given phase velocity v_{ph} . Without any loss of generality, we assume that the wave propagates along the x -axis and we set

$$\mathbf{E}_{wave} = \mathbf{e}_y E_0 \cos(s + 2\pi\psi), \quad (6)$$

$$\mathbf{B}_{wave} = \mathbf{e}_z \frac{c}{v_{ph}} E_0 \cos(s + 2\pi\psi), \quad (7)$$

where E_0 is the wave amplitude, ψ is the phase offset,

$$s \equiv \omega t - \omega x/v_{ph} \quad (8)$$

is the phase of the wave with frequency ω at the electron's location.

We consider a configuration where the uniform magnetic field is directed along the z -axis and the electron has no momentum along the magnetic field lines, so that the electron trajectory remains flat. It is then convenient to introduce the following notations:

$$\mathbf{p} = \mathbf{e}_x p \cos \theta + \mathbf{e}_y p \sin \theta, \quad (9)$$

where p is the absolute value of the momentum and θ is the angle between the momentum vector and the direction of the laser propagation.

The two non-trivial components of Eq. (3) can be arranged as equations for θ and γ :

$$p \frac{d\theta}{dt} = -|e|E_y \cos \theta + |e|B_z \frac{v}{c}, \quad (10)$$

$$\frac{d\gamma}{dt} = -|e|E_y \sin \theta \frac{p}{\gamma m_e^2 c^2}. \quad (11)$$

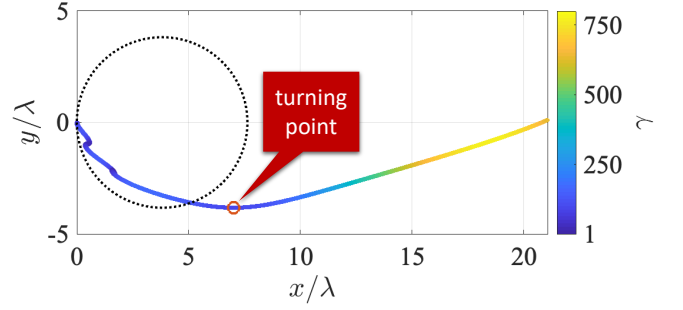


FIG. 2: Electron trajectories in a uniform magnetic field with $\omega_{ce}/\omega = 2.085$. The solid line is for an electron with an initial transverse momentum $p_y = -50m_e c$ that is irradiated by a laser pulse with $a_0 = 50$. The dotted line is for the same electron but without the laser pulse.

After taking into account the considered field configuration we find that

$$\frac{d\theta}{d(t\omega)} = -a_0 \cos(s + 2\pi\psi) \frac{1}{\gamma} \frac{c}{v} \left[\cos \theta - \frac{v}{v_{ph}} \right] + \frac{1}{\gamma} \frac{\omega_{ce}}{\omega}, \quad (12)$$

$$\frac{d\gamma}{d(t\omega)} = -\frac{a_0 p}{\gamma m_e c} \sin \theta \cos(s + 2\pi\psi), \quad (13)$$

where a_0 is the dimensionless laser amplitude defined by Eq. (2) and

$$\omega_{ce} = \frac{|e|B_*}{m_e c} \quad (14)$$

is the non-relativistic electron cyclotron frequency.

III. EXAMPLE OF DLA IN A MAGNETIC FIELD

In order to examine the effect of a strong magnetic field on DLA, we consider an electron that starts its motion in the laser pulse with a transverse momentum $\mathbf{p}_0 = (0, -p_0, 0)$ at $s = 0$. There is no phase offset in this case, $\psi = 0$, so the electron starts its motion in the strongest laser field. We also set $v_{ph} = c$ in this example to make an easier connection with the published results for purely vacuum DLA without an additional static magnetic field.

In the case without the magnetic field, the solution is well known:

$$\gamma = \frac{1}{2R} \left[1 + R^2 + (a_0 \sin s + p_0/m_e c)^2 \right], \quad (15)$$

where

$$R = \frac{\gamma}{\omega} \frac{ds}{dt} \quad (16)$$

is the so-called dephasing rate. The dephasing rate is a constant of motion in a plane wave and it is equal to $R =$

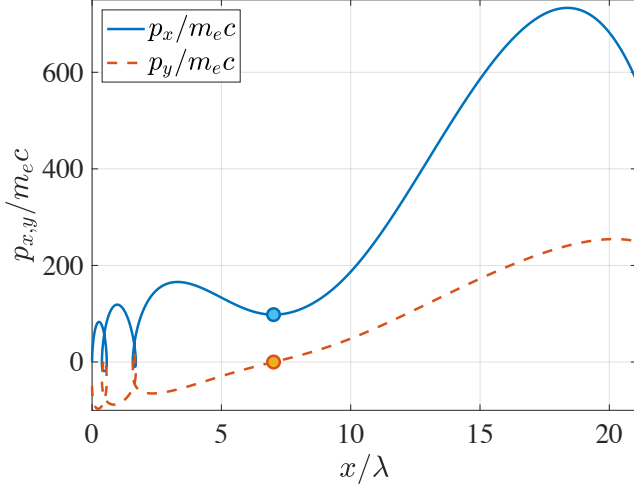


FIG. 3: Longitudinal and transverse electron momentum along the trajectory shown in Fig. 2 with a solid curve. The circles mark the turning point from Fig. 2.

$\gamma - p_x/m_e c$. We take into account that $\mathbf{p}_0 = (0, -p_0, 0)$ at $s = 0$ to find that $R = \sqrt{1 + (p_0/m_e c)^2}$.

We consider an example with $p_0/m_e c = a_0 \gg 1$. We then have $R \approx a_0$. According to Eq. (15), the electron reaches its maximum energy at $s = \pi/2$, with

$$\max(\gamma) \approx 5a_0/2 \ll \gamma_0 \approx a_0^2/2. \quad (17)$$

The transverse motion is clearly detrimental, because the maximum γ -factor is less than the maximum γ -factor for an initially immobile electron, given by Eq. (1). The underlying cause is a high dephasing rate that decreases the time the electron spends gaining the energy from the laser electric field before it slips into a decelerating phase.

As seen in Fig. 2, a strong static magnetic field with $\omega_{ce}/\omega = 2.085$ dramatically enhances the energy gain of an electron in a plane wave with $a_0 = 50$. The initial conditions are the same as in the previous example, but the maximum relativistic factor is now $\max(\gamma) \approx 770$, which is at least six times higher than $\max(\gamma)$ without the magnetic field [see Eq. (17)].

The key difference is the rotation of the momentum by the static magnetic field that reduces the dephasing between the electron and the wave. The dotted trajectory in Fig. 2 is the gyro-orbit of the electron in the absence of the laser field. The corresponding rotation period is

$$T = \frac{2\pi}{\omega_{ce}} \sqrt{1 + \frac{p_0^2}{m_e^2 c^2}}. \quad (18)$$

After a quarter of this period, the momentum is pointing forward and the dephasing rate formally calculated using the expression

$$R = \gamma - p_x/m_e c \quad (19)$$

yields $R \approx m_e c/2p_0 \ll 1$. As seen in Fig. 4, the dephasing calculated along the trajectory of the laser-irradiated

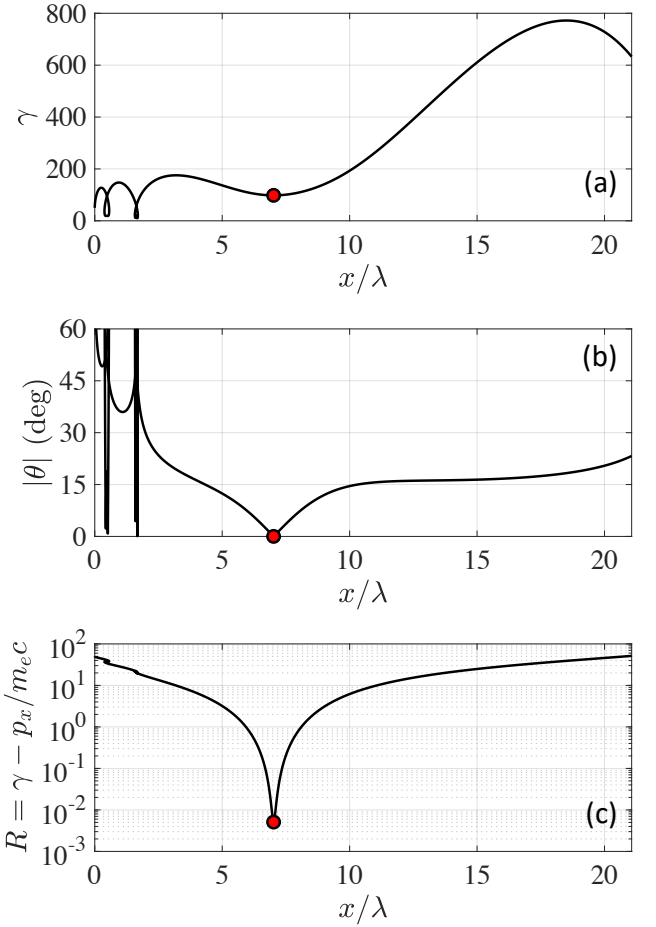


FIG. 4: Relativistic factor γ , angle θ , and the dephasing rate R of the laser-irradiated electron in a uniform magnetic field. The circles mark the turning point from Fig. 2.

electron (Fig. 2) confirms the same trend: the dephasing gradually reduces as the electron approaches the bottom of its trajectory where the momentum is directed forward (see Fig. 3).

Even though the enhanced energy gain is triggered by the dramatic reduction in the dephasing by the magnetic field, most of the energy gain occurs at relatively high values of R , with $R \gg 1$. Indeed, the energy gain in Fig. 4 takes place as the electron moves at an angle of roughly 16° to the x -axis. According to Eq. (19), we have $R \approx p\theta^2/2$, where p is the total momentum. As p increases, so does the dephasing R (instead of remaining at a constant low value). Therefore, the acceleration in the presence of the magnetic field qualitatively differs from the conventional vacuum acceleration with low initial dephasing that remains constant.

We have confirmed using different values of the magnetic field, electron momentum, and a_0 that the enhancement always occurs after the electron passes the bottom part of its trajectory, i.e. the turning point. There is one consistent feature: the energy enhancement starts

at $E_{wave} < 0$ when the electron momentum is directed forward, with $p_x/m_e c \gg 0$. To make this point more evident, the circles in Figs. 3 and 4 mark the values at the turning point of the trajectory shown in Fig. 2.

IV. ESTIMATES FOR DLA IN A MAGNETIC FIELD

In what follows, we perform simple estimates to identify the key features of the direct laser acceleration in a uniform magnetic field. The estimates are based on trends discussed in Sec. III.

In order to provide the context for our estimates, we first review the main features of the direct laser acceleration in a vacuum. We consider an electron that starts its motion from rest at the moment when $E_y = -E_0$. This corresponds to $\psi = -1/2$ and $p_x = p_y = 0$ at $s = 0$. The solution for the electron's momentum in a laser pulse with $v_{ph} = c$ is

$$p_x/m_e c = \frac{1}{2} a_0^2 \sin^2(s), \quad (20)$$

$$p_y/m_e c = a_0 \sin(s). \quad (21)$$

We are interested in a high-amplitude laser pulse with $a_0 \gg 1$ that can accelerate electrons to ultra-relativistic energies. As the electron accelerates and its momentum becomes relativistic, the angle θ decreases. We find directly from the provided solution that for $\gamma \gg 1$ we have

$$\theta_{vac} \approx \sqrt{2/\gamma}. \quad (22)$$

One of the main weaknesses of the direct laser acceleration in vacuum is that the energy transfer from the laser to the electron becomes inefficient with the energy increase. This point is evident from Eq. (13) where the rate of the energy increase is proportional to $\sin \theta \approx \theta$. We have shown that $\theta \propto \gamma^{-1/2}$, which indicates that the rate of the energy transfer becomes suppressed as $\gamma^{-1/2}$. The suppression reflects the fact that the electron moves almost forward, so that its velocity is nearly orthogonal to the electric field of the laser that does the work on the electron. A direct consequence of this is that the electron has to travel a significant distance with the laser pulse in order to reach its maximum energy, with $\gamma_{max} = 1 + a_0^2/2$, for $a_0 \gg 1$. For example, this distance is roughly $\Delta x \approx 150\lambda$ for $a_0 = 50$, where λ is the laser wavelength.

A static magnetic field alters the energy exchange with the laser by preventing the angle θ from decreasing with the energy increase. The last term in Eq. (12) for $d\theta/dt$ counterbalances the first term that causes the already discussed reduction in θ . Our goal is to find the corresponding angle θ where the reduction stops. The corresponding condition reads

$$-a_0 \cos(s + 2\pi\psi) \frac{1}{\beta} \left[\cos \theta - \frac{\beta}{u} \right] + \frac{\omega_{ce}}{\omega} = 0, \quad (23)$$

where

$$\beta \equiv v/c, \quad (24)$$

$$u \equiv v_{ph}/c. \quad (25)$$

It is evident from the structure of this equation that the smallest value of θ allowed by the magnetic field corresponds to the strongest laser field, with $-a_0 \cos(s + 2\pi\psi) \approx a_0$. Using this approximation and by taking into account that the angle is small, we find that

$$\frac{\theta^2}{2} \approx \frac{u - \beta}{u} + \frac{\beta}{a_0} \frac{\omega_{ce}}{\omega}. \quad (26)$$

Equation (26) provides a general scaling for the angle between the electron momentum and the x -axis, so it is instructive to consider limiting cases. In the limit of $u \rightarrow 1$ and $\omega_{ce} \rightarrow 0$, we have $\theta^2 \approx 2(1 - \beta)$. In this case, $\theta \ll \theta_{vac}$, where θ_{vac} is the smallest angle achieved during the purely vacuum acceleration and it is given by Eq. (22). This means that the considered compensation never occurs in this regime. If the superluminality is important but the magnetic field is still weak, we have $\theta^2/2 \approx (u - \beta)/u$ where we need to set $\beta \approx 1$. As a result we find that the angle is given by

$$\theta_{ph} = \sqrt{2(u - 1)} = \sqrt{2\delta u}, \quad (27)$$

where

$$\delta u = u - 1 = (v_{ph} - c)/c \quad (28)$$

is the measure of the superluminality. This result matches the result that we previously derived in Ref. [35]. If the magnetic field dominates the acceleration process, then the last term in Eq. (26) dominates. We set $\beta \approx 1$ to find that the corresponding angle is given by

$$\theta_{mag} = \left(\frac{2\omega_{ce}}{a_0\omega} \right)^{1/2}. \quad (29)$$

A general expression for the angle θ in the regime where the acceleration differs from the purely vacuum case either due to a uniform magnetic field or due to the superluminality follows from Eq. (26) where we must set $\beta \approx 1$, so that

$$\theta_* \approx \left[2 \frac{\delta u}{u} + \frac{2}{a_0} \frac{\omega_{ce}}{\omega} \right]^{1/2} = \sqrt{\theta_{ph}^2 + \theta_{mag}^2}. \quad (30)$$

The applicability condition for this expression is

$$\theta_* \gg \theta_{vac} \propto \gamma^{-1/2}. \quad (31)$$

This condition indicates that the electron would tend to transition into the considered regime with the energy increase. The magnetic field dominates the electron acceleration over the superluminality of the wave caused

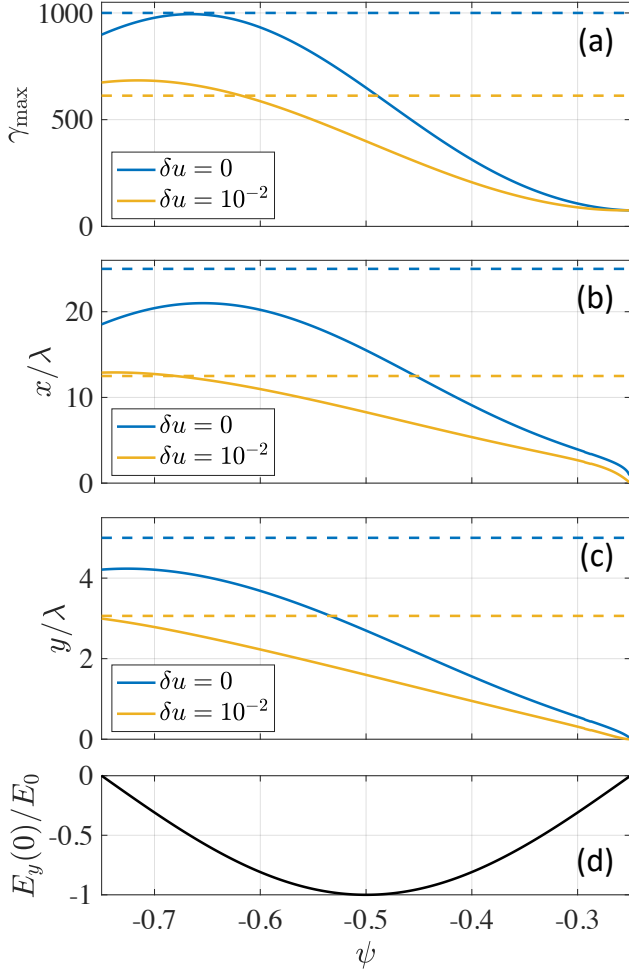


FIG. 5: Scan over the phase offset for an electron with $\mathbf{p}_0 = (75m_e c, 0, 0)$ irradiated by a wave with $a_0 = 50$ in a magnetic field with $\omega_{ce}/\omega = 1$. (d) the initial amplitude of the laser electric field. (a) - (c) the maximum relativistic factor γ_{\max} and the maximum displacement that the electron achieves while E_y remains negative. The dashed lines are the estimates given by Eqs. (37), (42), and (43).

by the plasma if $\theta_{mag} \gg \theta_{ph}$, which is equivalent to a requirement that

$$\frac{\omega_{ce}}{a_0 \omega} \gg \frac{v_{ph} - c}{c}. \quad (32)$$

We are now well-positioned to estimate the energy gain by the electron using Eq. (13). It is convenient to re-write this equation as

$$\frac{d\gamma}{ds} = - \left[\frac{1}{\omega} \frac{ds}{dt} \right]^{-1} \frac{a_0 p}{\gamma m_e c} \sin \theta \cos(s + 2\pi\psi), \quad (33)$$

where

$$\frac{1}{\omega} \frac{ds}{dt} = 1 - \frac{1}{v_{ph}} \frac{dx}{dt} = 1 - \frac{\beta}{u} \cos \theta. \quad (34)$$

The electron is ultra-relativistic when it starts gaining energy, so that $p/\gamma m_e c \approx 1$. We also use the definitions for β and u to obtain that

$$\frac{d\gamma}{ds} = - \frac{a_0 u \sin \theta}{u - \beta \cos \theta} \cos(s + 2\pi\psi). \quad (35)$$

We assume that the electron starts its acceleration at $E_{wave} < 0$, similarly to what is shown in Fig. 2. This is equivalent to $\cos(s + 2\pi\psi) < 0$ at the start of the acceleration and the energy gain continues while this function remains negative. Then the maximum energy gain is estimated by integrating Eq. (35) over a phase interval $\Delta s = \pi$ where $\cos(s + 2\pi\psi)$ decreases from 0 to -1 and then increases back to 0. We also set $\theta = \theta_*$ to find that

$$\Delta\gamma \approx \frac{2a_0 u \sin \theta_*}{u - \beta \cos \theta_*}. \quad (36)$$

We can further simplify this expression by setting $\beta \approx 1$ and taking into account that $\theta_* \ll 1$ and that $u - 1 \ll 1$, which yields

$$\Delta\gamma \approx \frac{4a_0 \theta_*}{\theta_*^2 + 2\delta u}. \quad (37)$$

In the regime where the magnetic field determines the electron dynamics [see Eq. (32)], we have

$$\Delta\gamma_{mag} \approx \frac{4a_0}{\theta_{mag}} = (2a_0)^{3/2} \left(\frac{\omega}{\omega_{ce}} \right)^{1/2}. \quad (38)$$

It is important to point out that a very strong magnetic field reduces the electron energy gain. Indeed, in the regime where the energy gain is determined primarily by the superluminality, we have

$$\Delta\gamma_{ph} \approx \frac{4a_0 \theta_{ph}}{4\delta u} = \frac{2a_0}{\theta_{ph}}. \quad (39)$$

Equations (39) and (38) can be generalized as $\Delta\gamma \propto 1/\theta$, where $\theta = \max(\theta_{mag}, \theta_{ph})$. This result confirms that, as the magnetic field is increased for a fixed value of u and θ_{mag} exceeds θ_{ph} , the energy gain becomes dependent on the magnetic field as $B_*^{-1/2}$.

The distance that the electron has to travel with the laser is estimated by estimating the corresponding time interval Δt from Eq. (34) by setting $ds = \pi$,

$$\Delta t = \frac{\pi}{\omega} \frac{1}{\delta u + \theta^2/2}. \quad (40)$$

We then take into account that $\theta \ll 1$, so that $v_x \approx c$, and find that

$$\Delta x \approx c \Delta t \approx \frac{\lambda}{\theta_*^2 + 2\delta u}. \quad (41)$$

An alternative expression in terms of $\Delta\gamma$ from Eq. (37) reads

$$\Delta x/\lambda \approx \Delta\gamma/4a_0 \theta_*. \quad (42)$$

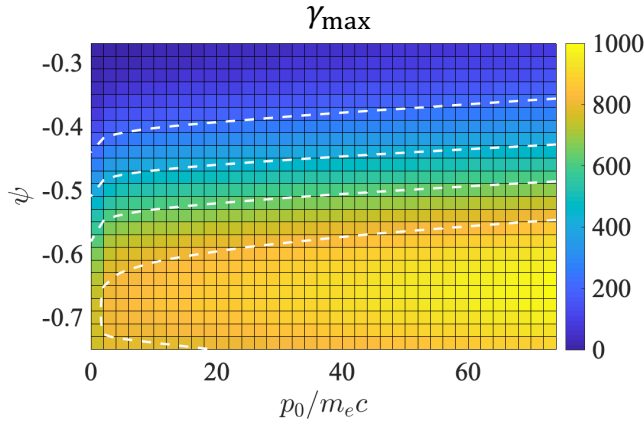


FIG. 6: Scan over the phase offset ψ and initial longitudinal momentum p_0 for an electron irradiated by a wave with $a_0 = 50$ ($\delta u = 0$) in a magnetic field with $\omega_{ce}/\omega = 1$. The color shows the maximum relativistic factor γ_{\max} that the electron achieves during acceleration (while E_y remains negative). The dashed curves show $\gamma_{\max} = 200, 400, 600$, and 800 .

We estimate the corresponding transverse displacement as $\Delta y \approx \Delta x \tan \theta_*$, which yields

$$\Delta y/\lambda \approx \frac{\theta_*}{\theta_*^2 + 2\delta u}. \quad (43)$$

We conclude this section by comparing these estimates with the exact solution shown in Fig. 2. Equations (38), (42), (43) for $a_0 = 50$, $\omega_{ce}/\omega = 2.085$, and $\delta u = 0$ yield $\Delta\gamma \approx 690$, $\Delta x/\lambda \approx 12$, and $\Delta y/\lambda \approx 3.5$. These estimates reproduce the dynamics of the electron after it begins to move upwards remarkably well.

V. PARAMETER SCANS

In this section we perform parameter scans to determine the predictive capability of the estimates from Sec. IV.

Our first scan is over the phase offset ψ . We are considering an ultra-relativistic electron with an initial longitudinal momentum $p_0 = 75m_e c$. The electron begins its motion in a negative electric field of the laser, $E_y(0) < 0$, which implies that $-0.75 < \psi < -0.25$ in Eq. (6). We set $a_0 = 50$ and $\omega_{ce}/\omega = 1$. The electron in this setup starts moving upwards along the y -axis and gaining energy, because $(\mathbf{v} \cdot \mathbf{E}_{\text{wave}}) < 0$. The energy gain continues for as long as E_y remains negative. This agrees with the assumptions that went into our estimates. In order to find the maximum energy gain, we have numerically integrated the equations of motion (3) and (4) for different value of ψ between -0.75 and -0.25 . The integration is performed until the electric field becomes positive. The corresponding initial values of E_y and the resulting γ_{\max} are shown in Fig. 5. The middle panel of Fig. 5 shows

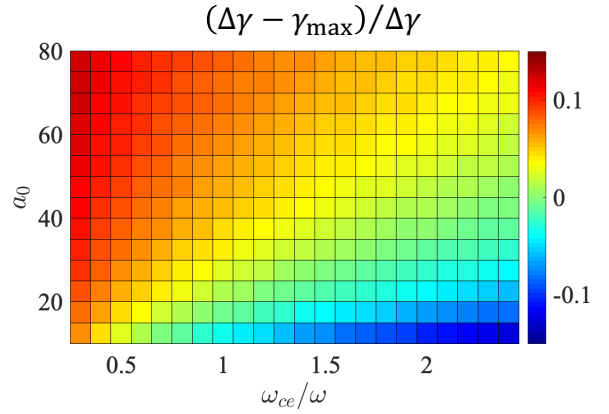


FIG. 7: Scan over a_0 and ω_{ce}/ω at $\psi = -0.65$ and $\delta u = 0$. The initial longitudinal momentum is set at $p_0 = a_0 m_e c$. The color shows a relative difference between the calculated maximum relativistic factor γ_{\max} that the electron achieves during acceleration and $\Delta\gamma$ predicted by Eq. (37).

the maximum transverse and longitudinal displacements by the electron during the energy gain. The dashed lines are the values given by our estimates [Eqs. (38), (42), and (43)]. We conclude that these estimates capture the electron dynamics relatively well, provided that the electron samples a considerable part of the laser cycle with the negative electric field.

Our second scan whose result is shown in Fig. 6 explores the sensitivity to the initial longitudinal momentum p_0 in the same setup as in the previous scan and for the same values of $a_0 = 50$ and $\omega_{ce}/\omega = 1$. The key feature here is that the highest value of γ_{\max} as a function of p_0 remains relatively flat for $p_0 \gg m_e c$. As p_0 changes from 5 to 75, the highest value of γ_{\max} increases by less than 20%. The weak dependence that does exist is due to the difference in time that it takes for the electron to reach the regime described by our estimates. A similar trend is observed for the maximum transverse and longitudinal displacements.

Our last scan is over a_0 and ω_{ce} to confirm the derived scaling for the energy gain $\Delta\gamma$ given by Eq. (38). In this case, we fix the phase offset and the ratio between the initial longitudinal momentum p_0 and a_0 by setting $\psi = -0.65$ and $p_0 = a_0 m_e c$. We find that both the trend and the values predicted by Eq. (38) are reproduced relatively well as we vary a_0 from 10 to 80 and ω_{ce}/ω from 0.25 to 2.5. Figure 7 shows the relative error between what we get from the exact solution and what is predicted by Eq. (38). Even though the value of γ_{\max} changes by almost two orders of magnitude, the relative error remains below 15%.

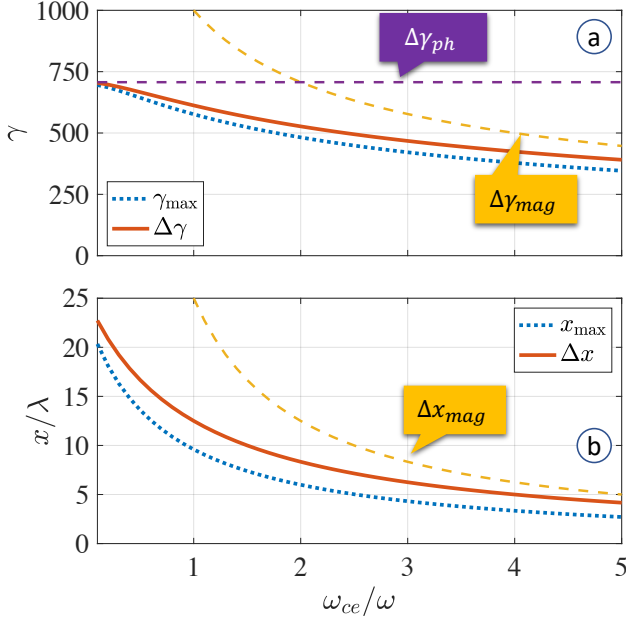


FIG. 8: Scan over the magnetic field strength for an electron irradiated by a wave with $a_0 = 50$ and $\delta u = 0.01$. The phase offset is $\psi = -0.7$ and the initial longitudinal momentum is $p_0 = 10m_e c$. The solid curves are the calculated γ_{\max} and the corresponding longitudinal displacement x_{\max} . The dotted curves are $\Delta\gamma$ and Δx predicted by Eqs. (37) and (42). $\Delta\gamma_{\text{mag}}$ and $\Delta\gamma_{\text{ph}}$ are given by Eqs. (38) and (39). Δx_{mag} is given by Eq. (42) with $\theta = \theta_{\text{mag}}$.

VI. IMPACT OF SUPERLUMINOSITY

The estimates provided in Sec. IV include not only the magnetic field but also the phase velocity v_{ph} because they both have a similar impact on the electron acceleration.

In order to illustrate more clearly the impact of the superluminality, we have performed a scan over the strength of the magnetic field for a fixed value of $\delta u = 10^{-2}$. In this case, $a_0 = 50$ and the initial longitudinal momentum is set to $p_0 = 10m_e c$. The phase offset is also fixed at $\psi = -0.7$. The result is shown in Fig. 8, where we show how the maximum γ -factor and the longitudinal displacement during the acceleration change with ω_{ce}/ω . Note that we again run the calculation only while E_y is negative, because the change in sign of E_y terminates the electron acceleration in this example. The red curves in Fig. 8 are $\Delta\gamma$ and Δx predicted by Eqs. (37) and (42). These estimates agree relatively well with the result of the exact calculation.

The dashed curves in Fig. 8a represent two limiting regimes: the regime where the energy gain is limited by the magnetic field (yellow) and the regime where the energy gain is limited by the superluminality (purple). The

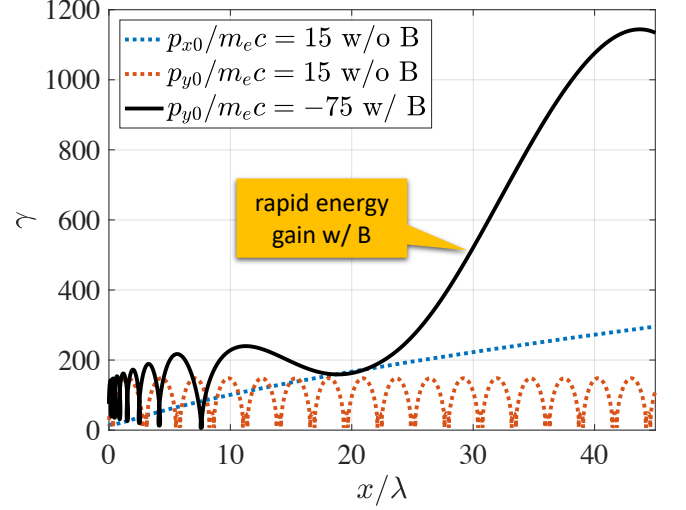


FIG. 9: Electron energy gain with and without the applied magnetic field. In all three cases we have $a_0 = 50$ and the electron starts its motion at $E_y = E_0$. The blue and red dotted curves are for the acceleration without the magnetic field with an initial longitudinal and an initial transverse momentum, respectively. The solid curve is for an electron with an initial transverse momentum $p_0 = -75m_e c$ accelerated in a magnetic field, $\omega_{ce}/\omega = 1.01$.

two curves intersect at

$$\omega_{ce}/\omega = 4a_0\delta u. \quad (44)$$

At $\omega_{ce}/\omega \gg 4a_0\delta u$, the magnetic field is sufficiently strong to negate the effect of the superluminality and one can set $\delta u = 0$ to simplify the analysis. This condition is consistent with that given by Eq. (32). However, the superluminality significantly limits the energy gain by the electron at $\omega_{ce}/\omega \leq 4a_0\delta u$ and must be taken into account. As seen from Fig. 8a, the upper limit on the energy gain for a fixed value of δu is given by $\Delta\gamma_{\text{ph}}$ from Eq. (39). Figure 8b shows that the reduction in the energy gain is associated with a reduction of the distance travelled by the electron before reaching the maximum energy gain. It is significantly shorter than Δx_{mag} given by Eq. (42) that assumes $\delta u = 0$.

One source of the superluminality is the presence of the plasma itself. In a cold plasma, a linear plane electromagnetic wave has the following dispersion relation:

$$\omega^2 = \omega_{pe}^2 + k^2 c^2, \quad (45)$$

where k is amplitude of the wave-vector and $\omega_{pe} = \sqrt{4\pi n_e e^2 / m_e}$ is the plasma frequency for electrons with density n_e . In the limit of $v_{ph} - c \ll c$, we have

$$\delta u = \frac{v_{ph} - c}{c} \approx \frac{1}{2} \frac{\omega_{pe}^2}{\omega^2} = \frac{1}{2} \frac{n_e}{n_{\text{crit}}}, \quad (46)$$

where n_{crit} is the cutoff electron density (often called the critical density) determined by the condition $\omega_{pe} = \omega$. A

laser pulse of relativistic intensity can make a plasma relativistically transparent by heating the electrons to relativistic energies. This aspect can be taken into account by adjusting Eq. (46), with the superluminosity related to the relativistic transparency given by

$$\delta u_{RT} \approx \frac{1}{2a_0} \frac{\omega_{pe}^2}{\omega^2} = \frac{1}{2a_0} \frac{n_e}{n_{crit}}. \quad (47)$$

The relation given by Eq. (44) now reads

$$\omega_{ce}/\omega = 4a_0\delta u_{RT} \approx 2\frac{n_e}{n_{crit}}. \quad (48)$$

We therefore conclude that a static magnetic field determines the electron energy gain in a relativistically transparent plasma if its strength satisfies the condition

$$\omega_{ce}/\omega \gg 2n_e/n_{crit}. \quad (49)$$

In the case of a 1 μm laser, this condition can be rewritten as

$$B_*[\text{kT}] \gg 20n_e/n_{crit}. \quad (50)$$

VII. SUMMARY AND DISCUSSION

We have considered electron acceleration by a ultra-intense laser pulse in a plasma with a static uniform magnetic field B_* . In our setup, the laser pulse propagates perpendicular to the magnetic field lines with the polarization chosen such that $(\mathbf{E}_{laser} \cdot \mathbf{B}_*) = 0$. The focus of the work is on electrons with an appreciable initial transverse momentum, $p_0 \sim a_0 m_e c$. These electrons are unable to gain significant energy from the laser pulse in the absence of the magnetic field due to strong dephasing (see the red dotted curve in Fig. 9). We have shown that the magnetic field can initiate an energy increase by rotating the electron, such that its momentum becomes directed forward.

We found that the energy gain continues well beyond the turning point where the dephasing drops to a very small value due to the momentum rotation induced by the magnetic field. In contrast to the case of purely vacuum acceleration, the electron continues to move at a significant angle with respect to the laser propagation as its energy increases. It is worth noting that this aspect was first highlighted in the context of inverse free electron lasers, e.g. see Ref. [34]. The maximum energy gain given by Eq. (37) depends not only on the strength of the magnetic field but also on the phase velocity of the wave. The magnetic field is the limiting factor if its strength exceeds the value given by Eq. (44). Otherwise, the energy gain is limited by the superluminosity.

A distinctive feature of the discussed electron acceleration mechanism is a rapid energy gain compared to what is possible with pure vacuum acceleration. Figure 9 shows the relativistic factor γ as a function of the longitudinal coordinate for electrons that are accelerated

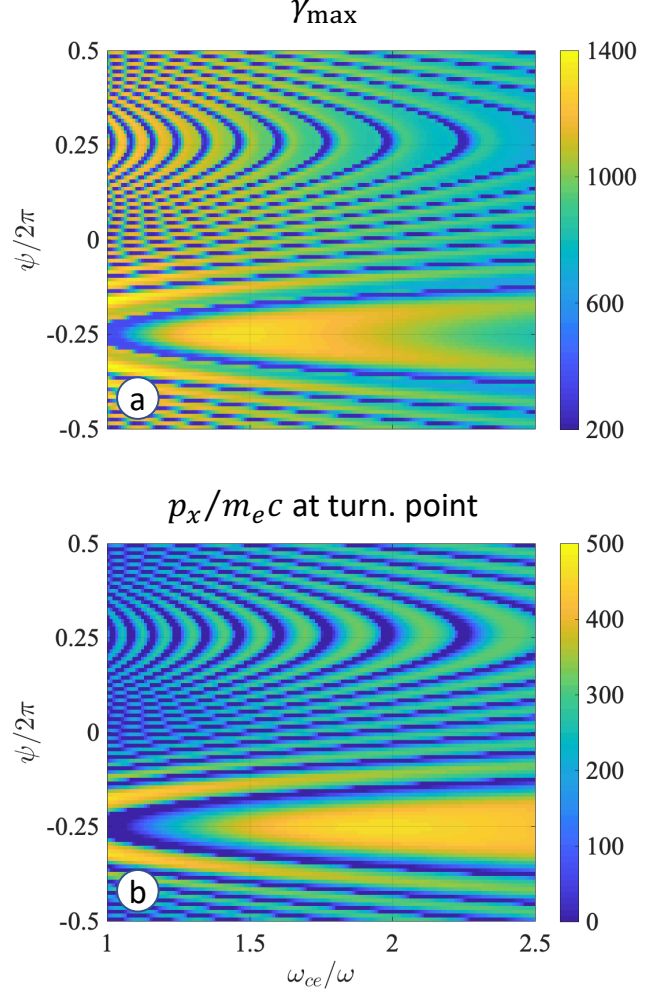


FIG. 10: Parameter scan for a laser-irradiated electron that starts its motion with a transverse momentum. The laser amplitude is $a_0 = 50$ and the initial momentum is $p_0/m_e c = 75 - a_0 \sin(\psi)$. The color in panel (a) shows the maximum relativistic factor along the trajectory similar to that shown in Fig. 2, whereas the color in panel (b) shows $p_x/m_e c$ at the turning point.

at $a_0 = 50$ with and without the applied magnetic field. In the absence of the magnetic field, the electron with $p_{x0} = 15m_e c$ has a reduced dephasing rate and is able to experience a prolonged acceleration. The reduced dephasing is similar to what happens in the magnetic field at the turning point. However, the energy gain is relatively slow, as the electron reaches only $\gamma \approx 300$ after traveling 45 μm with the laser pulse. In contrast to that, the electron accelerated in the magnetic field experiences a rapid energy gain after the turning point, with an increase of $\Delta\gamma \approx 1000$ over just 20 μm . It is worth pointing out that, in principle, the energy gain can be very rapid during the vacuum acceleration, but this comes at the expense of the maximum energy gain. The red dotted

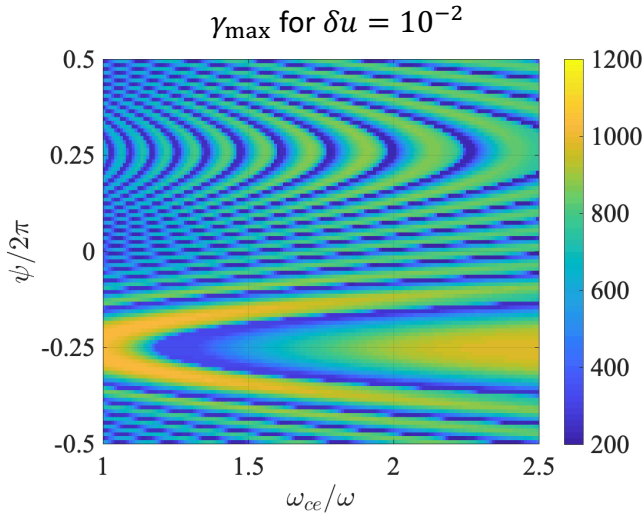


FIG. 11: Parameter scan for an electron irradiated by a superluminal electromagnetic wave with $\delta u = 0.01$ and $a_0 = 50$. The electron starts its motion with a transverse momentum $p_0/m_e c = 75 - a_0 \sin(\psi)$. The color shows the maximum relativistic factor along the trajectory similar to that shown in Fig. 2.

curve in Fig. 9 illustrates this for an electron that has an initial transverse momentum.

The energy enhancement by the magnetic field can be particularly useful at high laser amplitudes, $a_0 \gg 1$, where the acceleration similar to that in the vacuum is unable to produce energetic electrons over tens of microns. A strong magnetic field can help leverage an increase in the laser intensity without a significant increase in the interaction length, as observed in Refs. [14] and [31]. The results reported in Ref. [36] for generation of energetic electrons in near-critical plasmas is another relevant example of a strong magnetic field enhancing electron energy gain over a relatively short distance.

The results presented here are intended as a building block for a comprehensive model describing the energy gain in laser-generated magnetic filaments where the electron goes through multiple turning points while moving forward with the laser pulse. This mechanism can serve as a source of copious numbers of energetic electrons when using structured targets that mitigate plasma cavitation by a tightly focused laser pulse while preventing its defocusing^{31,37}. The magnetic field provides radial confinement of electrons within the so-called magnetic boundary³⁸ determined by the plasma current density. It may therefore still be appropriate to treat the laser pulse as a plane wave for those electrons who remain close to the axis of the filament, but the assumption that the magnetic field is uniform must necessarily be revised.

It is important to stress that the energy gain is conditional on the electron having a relativistic longitudinal momentum at the turning point. Figure 10 shows a parameter scan over the initial phase offset ψ and ω_{ce}/ω .

The modulations of γ_{\max} in Figure 10a are directly correlated with the changes in $p_x/m_e c$ at the turning point shown in Figure 10b. As shown in Fig. 3, the longitudinal momentum of the electron is modulated by the laser, so the travel time to the turning point determines the corresponding $p_x/m_e c$. A similar pattern is observed in the case with a superluminal wave shown in Figure 11. The implication of this observation is that the energy gain can be suppressed compared to what is predicted by Eq. (37) if the electron arrives at the turning point with a low longitudinal momentum. Therefore, our result provides an upper estimate without accounting for the global electron dynamics prior to the onset of the acceleration.

ACKNOWLEDGEMENTS

This research was supported by the DOE Office of Science under Grant No. DE-SC0018312. Z.G. was supported in part by the scholarship from China Scholarship Council (CSC) under Grant CSC No. 201706010038

REFERENCES

- ¹A. Pukhov, Z. Sheng, and J. Meyer-ter Vehn, *Physics of Plasmas* **6**, 2847 (1999).
- ²S. P. D. Mangles, B. R. Walton, M. Tzoufras, Z. Najmudin, R. J. Clarke, A. E. Dangor, R. G. Evans, S. Fritzler, A. Gopal, C. Hernandez-Gomez, W. B. Mori, W. Rozmus, M. Tatarakis, A. G. R. Thomas, F. S. Tsung, M. S. Wei, and K. Krushelnick, *Phys. Rev. Lett.* **94**, 245001 (2005).
- ³P. M. Nilson, S. P. D. Mangles, L. Willingale, M. C. Kaluza, A. G. R. Thomas, M. Tatarakis, R. J. Clarke, K. L. Lancaster, S. Karsch, J. Schreiber, Z. Najmudin, A. E. Dangor, and K. Krushelnick, *New Journal of Physics* **12**, 045014 (2010).
- ⁴A. Arefiev, V. Khudik, A. Robinson, G. Shvets, L. Willingale, and M. Schollmeier, *Physics of Plasmas* **23**, 056704 (2016).
- ⁵H. Daido, M. Nishiuchi, and A. S. Pirozhkov, *Reports on Progress in Physics* **75**, 056401 (2012).
- ⁶A. Macchi, M. Borghesi, and M. Passoni, *Rev. Mod. Phys.* **85**, 751 (2013).
- ⁷D. Higginson, J. McNaney, D. Swift, G. Petrov, J. Davis, J. Frenje, L. Jarrott, R. Kodama, K. Lancaster, A. Mackinnon, *et al.*, *Physics of Plasmas* **18**, 100703 (2011).
- ⁸I. Pomerantz, E. McCary, A. R. Meadows, A. Arefiev, A. C. Bernstein, C. Chester, J. Cortez, M. E. Donovan, G. Dyer, E. W. Gaul, D. Hamilton, D. Kuk, A. C. Lestrade, C. Wang, T. Ditmire, and B. M. Hegelich, *Phys. Rev. Lett.* **113**, 184801 (2014).
- ⁹T. Cowan, M. Perry, M. Key, T. Ditmire, S. Hatchett, E. Henry, J. Moody, M. Moran, D. Pennington, T. Phillips, *et al.*, *Laser and Particle Beams* **17**, 773 (1999).
- ¹⁰H. Chen, S. C. Wilks, J. D. Bonlie, E. P. Liang, J. Myatt, D. F. Price, D. D. Meyerhofer, and P. Beiersdorfer, *Phys. Rev. Lett.* **102**, 105001 (2009).
- ¹¹H. Chen, S. C. Wilks, D. D. Meyerhofer, J. Bonlie, C. D. Chen, S. N. Chen, C. Courtois, L. Elbertson, G. Gregori, W. Kruer, O. Landoas, J. Mithen, J. Myatt, C. D. Murphy, P. Nilson, D. Price, M. Schneider, R. Shepherd, C. Stoeckl, M. Tabak, R. Tommasini, and P. Beiersdorfer, *Phys. Rev. Lett.* **105**, 015003 (2010).
- ¹²H. Schwöerer, P. Gibbon, S. Düsterer, R. Behrens, C. Ziener, C. Reich, and R. Sauerbrey, *Phys. Rev. Lett.* **86**, 2317 (2001).

- ¹³T. Huang, A. Robinson, C. Zhou, B. Qiao, B. Liu, S. Ruan, X. He, and P. Norreys, *Physical Review E* **93**, 063203 (2016).
- ¹⁴D. Stark, T. Toncian, and A. Arefiev, *Physical Review Letters* **116**, 185003 (2016).
- ¹⁵G.D.Tsakiris, C.Gahn, and V.K.Tripathi, *Phys.Plasmas* **7**, 3017 (2000).
- ¹⁶C. Gahn, G. D. Tsakiris, A. Pukhov, J. Meyer-ter Vehn, G. Pretzler, P. Thirolf, D. Habs, and K. J. Witte, *Phys. Rev. Lett.* **83**, 4772 (1999).
- ¹⁷A. G. Krygier, D. W. Schumacher, and R. R. Freeman, *Physics of Plasmas (1994-present)* **21**, 023112 (2014).
- ¹⁸A. L. Troha, J. R. Van Meter, E. C. Landahl, R. M. Alvis, Z. A. Unterberg, K. Li, N. C. Luhmann, A. K. Kerman, and F. V. Hartemann, *Physical Review E* **60**, 926 (1999).
- ¹⁹P. Gibbon, *Short pulse laser interactions with matter, Chapter 5* (World Scientific Publishing Company, 2004).
- ²⁰W. Kruer, *The physics of laser plasma interactions* (CRC Press, 2018).
- ²¹A. Sorokovikova, A. V. Arefiev, C. McGuffey, B. Qiao, A. P. L. Robinson, M. S. Wei, H. S. McLean, and F. N. Beg, *Phys. Rev. Lett.* **116**, 155001 (2016).
- ²²L. Willingale, P. M. Nilson, A. G. R. Thomas, J. Cobble, R. S. Craxton, A. Maksimchuk, P. A. Norreys, T. C. Sangster, R. H. H. Scott, C. Stoeckl, C. Zulfick, and K. Krushelnick, *Phys. Rev. Lett.* **106**, 105002 (2011).
- ²³A. Arefiev, B. Breizman, M. Schollmeier, and V. Khudik, *Phys. Rev. Lett.* **108**, 145004 (2012).
- ²⁴V. Khudik, A. Arefiev, X. Zhang, and G. Shvets, *Physics of Plasmas* **23**, 103108 (2016), <https://doi.org/10.1063/1.4964901>.
- ²⁵A. Arefiev, A. Robinson, and V. Khudik, *Journal of Plasma Physics* **81**, 475810404 (2015).
- ²⁶“Extreme light infrastructure project,” <https://eli-laser.eu>.
- ²⁷“Exawatt center for extreme light studies,” www.xcels.iapras.ru.
- ²⁸G. Chériaux, F. Giambruno, A. Fréneaux, F. Leconte, L. Ramirez, P. Georges, F. Druon, D. Papadopoulos, A. Pellegrina, C. Le Blanc, I. Doyen, L. Legat, J. Boudenne, G. Mennerat, P. Audebert, G. Mourou, F. Mathieu, and J. Chambaret, *AIP Conference Proceedings* **1462**, 78 (2012), <https://aip.scitation.org/doi/pdf/10.1063/1.4736764>.
- ²⁹Z. Gong, F. Mackenroth, T. Wang, X. Yan, T. Toncian, and A. Arefiev, *arXiv preprint, arXiv:1811.00425* (2018).
- ³⁰L. Ji, A. Pukhov, I. Kostyukov, B. Shen, and K. Akli, *Physical Review Letters* **112**, 145003 (2014).
- ³¹O. Jansen, T. Wang, D. J. Stark, E. d’Humières, T. Toncian, and A. V. Arefiev, *Plasma Physics and Controlled Fusion* **60**, 054006 (2018).
- ³²Roberts and Buchsbaum, *Phys.Rev.* **135**, A381 (1964).
- ³³J.Angus and S.Krashennikov, *Phys.Plasmas* **16**, 113103 (2009).
- ³⁴R. B. Palmer, *Journal of Applied Physics* **43**, 3014 (1972), <https://doi.org/10.1063/1.1661650>.
- ³⁵A. Robinson, A. Arefiev, and V. Khudik, *Physics of Plasmas* **22**, 083114 (2015).
- ³⁶L. Willingale, A. V. Arefiev, G. J. Williams, H. Chen, F. Dollar, A. U. Hazi, A. Maksimchuk, M. J.-E. Manuel, E. Marley, W. Nazarov, T. Z. Zhao, and C. Zulfick, *New Journal of Physics* **20**, 093024 (2018).
- ³⁷T. Wang, T. Toncian, M. S. Wei, and A. V. Arefiev, *Physics of Plasmas* **26**, 013105 (2019), <https://doi.org/10.1063/1.5066109>.
- ³⁸Z. Gong, F. Mackenroth, X. Yan, and A. Arefiev, *Scientific reports* **9**, 17181 (2019).