

This is the accepted manuscript made available via CHORUS. The article has been published as:

Speed-of-light pulses in a massless nonlinear Dirac equation

Jesús Cuevas-Maraver, P. G. Kevrekidis, Franz G. Mertens, and Avadh Saxena

Phys. Rev. E **100**, 022210 — Published 13 August 2019

DOI: [10.1103/PhysRevE.100.022210](https://doi.org/10.1103/PhysRevE.100.022210)

Speed-of-light pulses in a massless nonlinear Dirac equation

Jesús Cuevas-Maraver¹, P. G. Kevrekidis², Franz G. Mertens³, and Avadh Saxena⁴

¹*Grupo de Física No Lineal, Departamento de Física Aplicada I, Universidad de Sevilla, Escuela Politécnica Superior, C/ Virgen de África, 7, 41011-Sevilla, Spain*
Instituto de Matemáticas de la Universidad de Sevilla (IMUS),

Edificio Celestino Mutis, Avda. Reina Mercedes s/n, 41012-Sevilla, Spain

²*Department of Mathematics and Statistics, University of Massachusetts, Amherst, MA 01003-4515, USA*

³*Physikalisches Institut, Universität Bayreuth, D-95440 Bayreuth, Germany and*

⁴*Center for Nonlinear Studies and Theoretical Division, Los Alamos National Laboratory, Los Alamos, New Mexico 87545, USA*

In this work, we explore a massless nonlinear Dirac equation. We study the dynamics of its pulse solutions and find that a localized one-hump initial condition splits into a localized two-hump pulse, while an associated phase structure emerges in suitable components of the spinor field. For times larger than a transient time t_s this pulse moves with the speed of light, effectively featuring linear wave dynamics and maintaining its shape (both in two and three dimensions). We show that for the considered nonlinearity, this pulse represents an exact solution of the nonlinear equation. Finally, we briefly comment on the generalization of the results to a broader class of nonlinearities.

I. INTRODUCTION

In the present work, we will be interested in the massless analogue of the Dirac equation. This setting, under the form of the so-called Weyl equation, has seen a surge of interest in recent years due to a variety of newly discovered materials called Weyl semimetals [1], e.g. NbAs and TaP [2, 3]. These harbor chiral quasiparticles called Weyl fermions and possess topological surface states [4]. Weyl fermions exhibit linear dispersion, just like graphene, but are massless. In fact, Weyl semimetals are the three-dimensional (3D) analogues of graphene with broken spatial inversion or time reversal symmetry. In the Brillouin zone of such materials, linear dispersion arises around certain nodes, the so-called Weyl points, which always occur in pairs. In addition, in Weyl semimetals regions described by different Chern numbers are connected by unclosed lines, the so-called Fermi arcs [5], which can be experimentally observed using angle-resolved photoemission spectroscopy. The Fermi arc starts from one Weyl point and ends at the other one with opposite chirality. The Weyl points (or nodes) are essentially monopoles of the quantized Berry flux in the crystal momentum or reciprocal space. Photonic counterparts of Weyl semimetals have been observed in double-gyroid structures using angle-resolved microwave transmission measurements [6]. When time reversal and spatial inversion symmetries coexist in such a material, a pair of degenerate Weyl points may exist resulting in a Dirac semimetal [1, 5], e.g. Cd₃As₂ [7] and Na₃Bi [8].

In parallel to these developments of chiefly *linear* Weyl physics, there has been an explosion of interest in the phenomenology of the nonlinear version of the Dirac equation and its solitary waves; a recent survey of the pertinent phenomenology can be found in [9]. While the relevant model in its massive Thirring form [10] was of interest to integrable systems and its Gross-Neveu/Soler form [11, 12] led to extensive studies in solitary waves and their stability [9], arguably, part of the recent appeal of the model has been due to its applicability to a number of relevant physical setups. Among these, we note the dynamical evolution of Bose-Einstein conden-

sates in the presence of honeycomb optical lattices [13–16], as well as the analogous propagation of light in honeycomb photorefractive lattices, the so-called photonic graphene [17–19]. These, in turn, motivated numerical and theoretical studies on the properties of these models and revealed crucial differences from their nonlinear Schrödinger cousins, including, e.g., the potential absence of the collapse instability for suitable parametric intervals in two-dimensional systems [20].

Some of the relevant applications of “massless Dirac physics” such as the optical ones of [6] constitute settings where the tuning of optical intensity may lead to the controllable introduction of nonlinearity. It is worthwhile to also note another piece of relevant motivation in the context of atomic Bose-Einstein condensates and their matter waves (but at the discrete rather than at the continuum level) in the work of [21]. It is the introduction of such a model blending the underlying linear massless 3D Dirac operator (although we also consider the 2D analogue thereof as well) and a cubic nonlinearity that we explore in the present setting. Given the extensive number of corresponding studies at the Dirac level, but also its properties under Lorentz transformations and remarkable phenomenology reported below, we select the Gross-Neveu/Soler type of nonlinearity to formulate a massless nonlinear Dirac equation (massless NLDE, for short) that may be a starting point for exploring the interplay of nonlinearity with such linear operators in various contexts. The analytical (and numerical) results obtained herein can operate as a guide for examining other nonlinearities including the more relevant for atomic condensates cases of a Kerr type nonlinearity [21]. In that vein, at the end of the present exposition, we briefly touch upon the generalization of our findings to the case of the latter nonlinearity.

Our presentation and main results are as follows. First, we formulate the 3D massless NLDE equation and present some of its principal properties in 3 spatial dimensions, including most notably the observation that pulse-like initial data split into a two-humped ring density structure (acquiring a suitable phase in some of the spinor components). Beyond a transient time, the resulting density excitation is found to propagate at

the speed of light. We demonstrate that, as a consequence, the resulting waveforms satisfy an effective 3D wave equation which is analytically solvable via suitable transformations. To corroborate these findings, we also examine the corresponding 2D case, and demonstrate the generic nature of the relevant phenomenology. It is important to point out here that our results bear fundamental differences from the recent 1D corresponding study of [22]. In particular, here (a) there is a single radial density structure (as opposed to two pulses in the 1D case); (b) there appears a phase (vorticity) profile that we discuss below and finally (c) the density decays with the distance, features that are particular to the higher dimensional settings. Upon elucidating these traits, we summarize our main results, offer a number of remarks regarding other nonlinearities and applications, and propose a number of associated directions for future study.

II. MASSLESS NLDE MODEL

One of our principal motivations for utilizing the Gross-Neveu/Soler nonlinearity is that the associated quantity $\bar{\psi}\psi$ transforms as a scalar under the Lorentz transformation; nevertheless, we will also refer to the Kerr nonlinearity case below. The Gross-Neveu/Soler case suggests the corresponding massless Lagrangian density:

$$\mathcal{L}_{\text{NLDE}} = \bar{\psi} (i\gamma^\mu \partial_\mu) \psi + F(\bar{\psi}\psi), \quad (1)$$

where $\psi(x, t) \in \mathbb{C}^N$, $x \in \mathbb{R}^n$ and γ^μ , $0 \leq \mu \leq n$, are $N \times N$ Dirac γ -matrices satisfying the anticommutation relations $\{\gamma^\mu, \gamma^\nu\} = 2\eta^{\mu\nu}$, with $\eta^{\mu\nu}$ the Minkowski tensor [23], and $\bar{\psi} = \psi^\dagger \gamma^0$.

We start by considering the three dimensional massless NLDE case in which the spinors have four components. The relevant equation derived from the Lagrangian density of Eq. (1), in Cartesian coordinates assumes the form:

$$\begin{aligned} i\partial_t \psi_1 &= -i[(\partial_x - i\partial_y)\psi_4 + \partial_z \psi_3] - f(\bar{\psi}\psi)\psi_1, \\ i\partial_t \psi_2 &= -i[(\partial_x + i\partial_y)\psi_3 - \partial_z \psi_4] - f(\bar{\psi}\psi)\psi_2, \\ i\partial_t \psi_3 &= -i[(\partial_x - i\partial_y)\psi_2 + \partial_z \psi_1] + f(\bar{\psi}\psi)\psi_3, \\ i\partial_t \psi_4 &= -i[(\partial_x + i\partial_y)\psi_1 - \partial_z \psi_2] + f(\bar{\psi}\psi)\psi_4, \end{aligned} \quad (2)$$

with $F'(\bar{\psi}\psi) = f(\bar{\psi}\psi)$ which here is chosen as $f(\bar{\psi}\psi) = g(|\psi_1|^2 + |\psi_2|^2 - |\psi_3|^2 - |\psi_4|^2)$; we use the value of the prefactor $g = 1$ herein. Notice that, contrary to the linear case, the transformation of the 4-spinor ψ into 2-spinors with left and right chirality does not decouple the equations. While here it can be thought that the nonlinearity plays the role of an “effective mass” in that sense (i.e., of avoiding decoupling), nevertheless recall that in the present speed-of-light limit, the mass is vanishing (hence this analogy is, in some sense, problematic).

We have employed the Wakano ansatz [24]

$$\psi(\vec{r}, 0) = \phi(\vec{r}) = \begin{bmatrix} u(r) \\ 0 \\ i v(r) \cos \theta \\ i v(r) \sin \theta e^{i\varphi} \end{bmatrix} \quad (3)$$

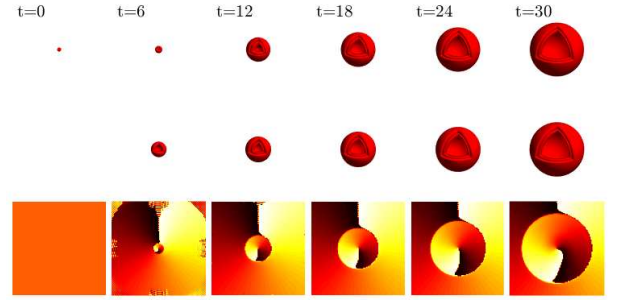


FIG. 1: Snapshots showing the evolution of an initial hump in the 3D massless nonlinear Dirac equation (NLDE). Top (middle) row shows an isosurface for 0.25 times the maximum of $|\psi_1(\vec{r}, t)|^2 + |\psi_2(\vec{r}, t)|^2$ ($|\psi_3(\vec{r}, t)|^2 + |\psi_4(\vec{r}, t)|^2$) at different values of time t ; an octant of the sphere has been removed in order to get a better visualization of the two-humped nature of the resulting structure. The bottom row shows the phase of $\psi_4(\vec{r}, t)$ with emerging vorticity. In each picture, the axes cover the range $[-40, 40]$.

to initialize the massless NLDE equation and the spherical frame will be useful in our analytical considerations below. Nevertheless, for our numerical solution of Eq. (2), we use the Fourier spectral collocation method in Cartesian coordinates adapting the method used in [20] to the 4-spinor case in 3D (see Appendix A). The total mass stemming from the integration over space of the mass density

$$\rho(r, t) = |\psi_1(r, t)|^2 + |\psi_2(r, t)|^2 + |\psi_3(r, t)|^2 + |\psi_4(r, t)|^2 \quad (4)$$

is a conserved quantity of the model.

We now integrate the massless NLDE model of Eq. (2) for typical pulse-like initial data of the form:

$$u(r) = \frac{1}{2} \text{sech} \frac{r}{2}, \quad v(r) = 0. \quad (5)$$

Notice that we have found similar results for other forms of such initial data (e.g. Gaussian, etc.), and also by taking nonzero $v(r)$. Figure 1 shows snapshots of (isocontour density, as well as phase profiles of) both $|\psi_1(\vec{r}, t)|^2 + |\psi_2(\vec{r}, t)|^2$ and $|\psi_3(\vec{r}, t)|^2 + |\psi_4(\vec{r}, t)|^2$, i.e., the densities of two component pairs. Note that the initial localized hump at the first spinor component transforms into a spherical shell two-hump structure that expands with time, whereas the initially null third and fourth spinor components also transform into a similar pattern, with the latter displaying vorticity, in line with the Wakano ansatz of Eq. (3); the second spinor component remains null (within machine precision) during the dynamical evolution. Figure 2 shows the density at different times; notice the persistence of the two local maxima over the propagation time. The left panel of Fig. 3 shows the position of the local density maximum; from this it is evident that the ‘ring’ expands asymptotically with speed 1 beyond a transient time, i.e., for $t > t_s$.

The right panel of Fig. 3 shows the quantity

$$\delta(t) = \int d^N \vec{r} f(\psi(\vec{r}, t)), \quad (6)$$

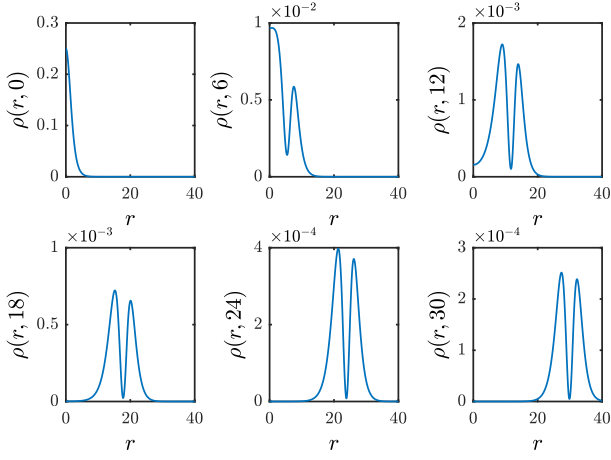


FIG. 2: Density $\rho(r, t)$ at different values of time in the 3D massless NLDE.

which tends to zero for $t > t_s$, with N being the number of spatial dimensions of the system. This quantity is a measure of the nonlinearity of the system during time evolution. It is thus clear that the nonlinear term becomes effectively “deactivated” for $t > t_s$ (in line also with the 1D massless Dirac case findings of [22]). As a result, the emerging two-humped pulses propagate at the “speed of light”, effectively satisfying the *linear* 3D wave equation, given the spontaneous vanishing of the nonlinear term f . In other words, given our observation that $f \rightarrow 0$, it is straightforward to show that each spinor $U = \psi_{1,2,3,4}$ satisfies the linear 3D wave equation of the form:

$$\left(\frac{1}{c^2} \partial_t^2 - \partial_x^2 - \partial_y^2 - \partial_z^2 \right) U = 0, \quad (7)$$

for which the transformation $w = rU$ can factor out the curvature term $(2/r)\partial_r U$ and effectively restore a 1D wave equation in the radial variable, ultimately retrieving the full solution in the form:

$$U(r, t) = \frac{1}{r} [h^{(1)}(r - ct) + h^{(2)}(r + ct)]. \quad (8)$$

In our simulations $h^{(2)} = 0$ and for $t \geq t_s$ the four spinor components $\psi_i = U_i = \frac{1}{r} h_i^{(1)}(x - ct)$ with four functions ($i = 1, \dots, 4$) produce the two-hump structure seen in the density, per Eq. (4), in Fig. 2. Remarkably, this two-hump structure is a unique, previously undiscovered feature which differs qualitatively from the two-hump structure that was observed in the 1D massless NLDE [22]. In the latter the initial pulse splits symmetrically into two equal humps which move in opposite directions with the speed of light.

III. 2D MASSLESS NLDE

For the sake of comparison with the 3D case and a better understanding of the massless NLDE in general, next we study the 2D massless NLDE, which also showcases the generality

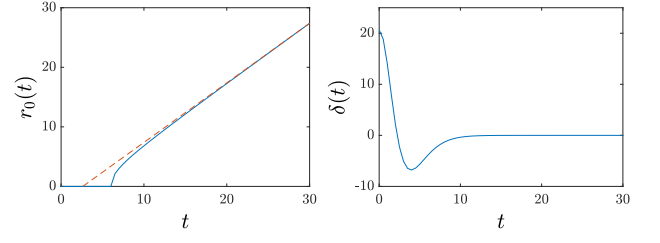


FIG. 3: The left panel shows the position of the leftmost density local maximum r_0 for the 3D massless NLDE; the dashed red line corresponds to a slope 1 line to which $r_0(t)$ tends asymptotically. The right panel shows the evolution of $\delta(t)$ [see Eq. (6)], showcasing its asymptotic vanishing. Notice that we have taken $r_0 = 0$ when there is a single local maximum.




FIG. 4: Snapshots showing the evolution of an initial hump in the 2D massless NLDE. Top (middle) row shows the value of $|\psi_1(\vec{r}, t)|^2$ ($|\psi_2(\vec{r}, t)|^2$) at different values of time t . Bottom row shows the development of a vortical phase structure within $\psi_2(\vec{r}, t)$. In each picture, the axes cover the range $[-80, 80]$.

of our findings. In 2D the γ -matrices are defined as $\gamma^0 = \sigma_3$ and $\gamma^j = \sigma_3 \sigma_j$ with $j = 1, 2$, where σ_1, σ_2 and σ_3 are the Pauli matrices. Explicitly, $\gamma^1 = \sigma_3 \sigma_1 = i\sigma_2$ and $\gamma^2 = \sigma_3 \sigma_2$. In this context, the simplest case example of interest derived from the Lagrangian density in Eq. (1) can involve solely two spinor components according to the dynamical equations [20]:

$$\begin{aligned} i\partial_t \psi_1 &= -(i\partial_x + \partial_y) \psi_2 - f(\bar{\psi}\psi) \psi_1, \\ i\partial_t \psi_2 &= -(i\partial_x - \partial_y) \psi_1 + f(\bar{\psi}\psi) \psi_2, \end{aligned} \quad (9)$$

where ψ_1, ψ_2 are the components of the spinor $\psi \in \mathbb{C}^2$ and the nonlinearity is $f = g(|\psi_1|^2 - |\psi_2|^2)$. We note that Eq. (9) is a $U(1)$, as well as translation-invariant, Hamiltonian system.

In Fig. 4, we have once again explored the evolutionary dynamics of the 2D analogue of the massless NLDE, initializing with a single humped waveform. The relevant results are, once again, generic in their nature within the class of such initial data. We observe here too that a two-humped structure spontaneously emerges in a “ring” form (for the density), with the 2nd component also featuring a phase profile, associated with the presence of vorticity in this spinor component. Similar to the 3D case, and showcasing the generality of our observations, we find that for $t \geq t_s \simeq 20$, the pulses propagate with constant speed, namely the speed of light, and the non-

linearity once again is made to vanish due to $|\psi_1|^2 = |\psi_2|^2$, leading to an effectively *linear* dynamics.

In a calculation similar to the above 3D case, given in detail in Appendix B (where both standing and traveling wave solutions of the 2D massless NLDE are explored, as applicable in the case of $t \geq t_s$), we find that the effective dynamics for $t \geq t_s$ amounts to:

$$\partial_t \psi_1 + (\partial_x - i\partial_y) \psi_2 = 0, \quad (10)$$

$$\partial_t \psi_2 + (\partial_x + i\partial_y) \psi_1 = 0. \quad (11)$$

Combining the two equations (by taking, e.g., a time-derivative of the first and substituting in the second), we obtain a 2D wave equation for both ψ_1 and ψ_2 , which, in turn, leads to the following expression for the density:

$$\rho(r, t) = \frac{1}{r} |f(r - t)|^2. \quad (12)$$

Constant factors are omitted here because ψ_1 and ψ_2 are solutions of effective linear equations. Notice the important $1/r$ effect, induced by the presence of the curvature also in the 2D system; such a term would be absent in a massless 1D Dirac setting [22].

IV. CONCLUSIONS, EXTENSIONS AND FUTURE WORK

Motivated by related studies in the photonic realm [6] (where nonlinearity can be naturally introduced) and in the matter wave realm [21] (where nonlinearity is effectively present due to inter-particle interaction), we have introduced a prototypical massless nonlinear Dirac equation in 3D (and examined its analogue in 2D). Considering the case invariant under Lorentz transformations, we have utilized the Gross-Neveu/Soler nonlinearity in this study. We have obtained pulse solutions of massless NLDE and their time evolution. Beyond a transient time $t > t_s$, we have found that these pulses move with the speed of light and satisfy an effectively linear (and explicitly solvable) wave equation. In the process, the role of curvature in the evolution of these pulses, as well as their two-humped structure and spontaneous phase development in suitable components, have also been elucidated.

Our results provide insight into the localization and dynamics of *massless* Dirac fields in the presence of nonlinearity. However, they also pose important questions that are especially relevant to address in future studies. In particular, from the theoretical standpoint, while the Gross-Neveu/Soler nonlinearity is of interest given its symmetry properties, in optical and atomic Dirac settings a nonlinearity involving solely $|\psi_i|^2 \psi_i$ in the equation for the i -th spinor (i.e., a Kerr effect solely in each component from its own self-action) is naturally of interest. It is then particularly relevant to separately explore the latter situation in both 3D and 2D. Remarkably our observations suggest that in these settings too, *despite* the variation of the nonlinearity, a similar phenomenology is observed. Namely, long-lived pulses appear to propagate outward at the speed of light for the class of initial data considered herein (given the similarity of the pertinent figures to the Soler case

considered herein, we do not show them here). Moreover, it would be particularly interesting in experimentally realized photonic crystals, or perhaps in theoretically proposed atomic settings to explore the possibility of observing this intriguing interplay of linear phenomena (some of which have been discussed above) and nonlinearity.

Acknowledgments

J.C.-M. thanks financial support from MAT2016-79866-R project (AEI/FEDER, UE). P.G.K. acknowledges support from NSF-PHY-1602994. F.G.M. acknowledges the hospitality of the Center for Nonlinear Studies and Theoretical Division at LANL. This work was supported in part by the US Department of Energy. We acknowledge the useful comments of Andrew Comech.

Appendix A: Numerical methods

We briefly describe in this appendix the numerical methods employed for integrating equations (2). For a more complete description of such methods, the reader is referred to [9].

The first step to follow is to implement a grid and a method for discretizing the spatial derivatives of the partial differential equations (PDEs) of (2) and, consequently, transforming them into a set of coupled ordinary differential equations. Finite difference methods do not usually work well in nonlinear Dirac equations. Instead, one must make use of spectral methods. In our case, as we are dealing with numerical integrations of PDEs and the pulse tends to infinity in an exponential way, a well-suited choice is the Fourier spectral method. Such a method requires the use of periodic boundary conditions and an equispaced grid. The implementation is quite simple, as it basically consists of performing direct and inverse Fourier transforms. That is, if we denote by $U(x, y, z)$ any of the spinor components $\psi_{1,2,3,4}(x, y, z)$ then the derivative with respect to, e.g. direction, x is given by

$$\partial_x U(x, y, z) = \mathcal{F}_x^{-1} (ik \mathcal{F}_x(U(x, y, z))) ,$$

where \mathcal{F}_x and \mathcal{F}_x^{-1} denote the direct and inverse, respectively, one-dimensional Fourier transform in the direction x . Notice that $U(x, y, z)$ actually represents an $N \times N \times N$ array which only takes values at the grid points. Because of this, Fourier transforms can be accomplished by means of the Fast Fourier Transform (FFT) and $k \equiv \{k_n\}$ is a vector with N components given by $k_n = n\pi/L$ for $n < N$ and $k_N = 0$.

Once we have defined our set of ordinary differential equations, the second ingredient is the numerical integrator. In our case, the integrator we prefer to use for simplicity and accuracy is the Dormand-Prince [26] algorithm.

All the above schemes have been implemented using Matlab in a desktop PC with 8 Gb of RAM. In our particular case, the domain has been a box of size $(-L, L] \times (-L, L] \times (-L, L]$ with $L = 48$ and the lattice discretization parameter is $h = 0.8$; with these data, the number of grid points

is $N = 120$ so that the total number of ordinary differential equations to integrate is equal to $4N^3 \sim 7 \times 10^6$. Reaching the value of time $t = 30$ takes around a day. We finally remark that one of the advantages of using spectral methods is that it works even with a rough discretization and that the value of the wavefunction at different values of (x, y, z) out of the grid can be accurately attained by using spline interpolation.

Appendix B: The two-dimensional massless Nonlinear Dirac case

For the 2D case, we can simplify the relevant analysis by using the polar coordinates, where the equations take the form

$$\begin{aligned} i\partial_t \psi_1 &= -e^{-i\theta} \left(i\partial_r + \frac{\partial_\theta}{r} \right) \psi_2 - f(\psi_1, \psi_2) \psi_1, \\ i\partial_t \psi_2 &= -e^{i\theta} \left(i\partial_r - \frac{\partial_\theta}{r} \right) \psi_1 + f(\psi_1, \psi_2) \psi_2. \end{aligned} \quad (\text{B1})$$

We have performed simulations of the relevant 2D analogue of the massless NLDE model with the following initial conditions, in line with those used in Ref. [20] (for the massive case),

$$\psi(\vec{r}, 0) = \phi(\vec{r}) = \begin{bmatrix} u(r)e^{iS\theta} \\ i v(r)e^{i(S+1)\theta} \end{bmatrix} \quad (\text{B2})$$

with S being the vorticity and, just as in the 3D case,

$$u(r) = \frac{1}{2} \text{sech} \frac{r}{2}, \quad v(r) = 0. \quad (\text{B3})$$

The two-humped ring nature of the resulting dynamics (as well as the spontaneous emergence of vorticity) is revealed in the figure shown in the main text. Here, for completeness we show in Fig. 5 the density $\rho(r, t)$ at different times. Also, the left panel of Fig. 6 shows the position of the maximum of the density of the ring; from this figure, it is evident that the ring expands asymptotically with the speed of light (as in 3D). The right panel of the figure shows $\delta(t)$ defined in the main text. The vanishing of this quantity once again indicates the spontaneous “self-annihilation” of the nonlinear terms. Thus, for $t > t_s$ this structure remains the same for all times, but its density is reduced by an r -dependent factor and it moves with the speed of light.

Therefore, this structure is supposed to be a solution of the linear 2D form of the equation. In the following we will show that it is indeed the case by solving exactly the associated linear PDEs. We use the following Ansätze

$$\psi_1 = e^{-i\frac{\theta}{2}} \tilde{\psi}_1(r, t), \quad \psi_2 = e^{i\frac{\theta}{2}} \tilde{\psi}_2(r, t), \quad (\text{B4})$$

and obtain the following relations:

$$\begin{aligned} \partial_t \tilde{\psi}_1 &= - \left(\partial_r + \frac{1}{2r} \right) \tilde{\psi}_2, \\ \partial_t \tilde{\psi}_2 &= - \left(\partial_r + \frac{1}{2r} \right) \tilde{\psi}_1. \end{aligned} \quad (\text{B5})$$

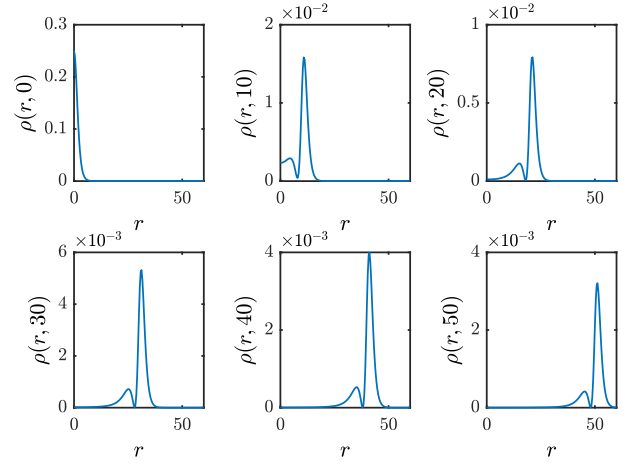


FIG. 5: Density $\rho(r, t)$ at different values of time in the 2D massless nonlinear Dirac equation.

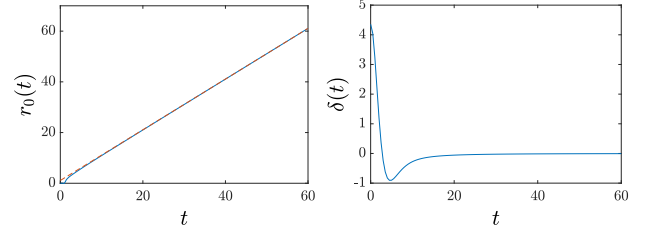


FIG. 6: Left panel shows the position of the density maximum r_0 for the massless 2D nonlinear Dirac equation; dashed red line corresponds to a slope 1 line to which $r_0(t)$ tends asymptotically. Right panel shows the evolution of $\delta(t)$ and its effective vanishing beyond a transient time.

First we consider time independent solutions:

$$\tilde{\psi}_1(r, t) = u(r), \quad \tilde{\psi}_2(r, t) = i v(r), \quad (\text{B6})$$

and obtain

$$v' + \frac{1}{2r} v = 0, \quad u' + \frac{1}{2r} u = 0. \quad (\text{B7})$$

We find that

$$v = c_2 e^{-\int \frac{1}{2r} dr} = c_2 e^{-\frac{1}{2} \ln r} = \frac{c_2}{\sqrt{r}}, \quad (\text{B8})$$

with arbitrary c_2 . In a similar way we have $u = c_1/\sqrt{r}$ with c_1 being an arbitrary constant. Thus,

$$\Psi = (\psi_1, \psi_2)^T = \frac{1}{\sqrt{r}} (c_1 e^{-i\frac{\theta}{2}}, i c_2 e^{i\frac{\theta}{2}})^T. \quad (\text{B9})$$

Denoting $\tilde{u} = \tilde{\psi}_1 + \tilde{\psi}_2$ and $\tilde{v} = \tilde{\psi}_1 - \tilde{\psi}_2$ we decouple Eqs. (B5) as

$$\begin{aligned} \partial_t \tilde{u} &= - \left(\partial_r + \frac{1}{2r} \right) \tilde{u}, \\ \partial_t \tilde{v} &= + \left(\partial_r + \frac{1}{2r} \right) \tilde{v}. \end{aligned} \quad (\text{B10})$$

Next, we consider stationary solutions by employing the ansatz

$$\tilde{u}(r, t) = e^{-i\omega t} u(r), \quad \tilde{v}(r, t) = e^{-i\omega t} v(r) \quad (\text{B11})$$

and obtain

$$u(r) = c_1 \frac{e^{i\omega r}}{\sqrt{r}}, \quad v(r) = c_2 \frac{e^{-i\omega r}}{\sqrt{r}}. \quad (\text{B12})$$

Finally, we get the solutions

$$\begin{aligned} \psi_1 &= \frac{1}{2} e^{-i\omega t} e^{-i\theta/2} [u(r) + v(r)], \\ \psi_2 &= \frac{1}{2} e^{-i\omega t} e^{+i\theta/2} [u(r) - v(r)]. \end{aligned} \quad (\text{B13})$$

Next we consider traveling wave solutions. We take the decoupled Eqs. (B10) and make the ansatz

$$\tilde{u} = \frac{1}{r^\beta} h^{(1)}(r - ct), \quad (\text{B14})$$

with a solution $c = 1$, $\beta = 1/2$, where $h^{(1)}(r - ct)$ is an arbitrary function, and

$$\tilde{v} = \frac{1}{r^\beta} h^{(2)}(r - ct), \quad (\text{B15})$$

with a solution $c = -1$, $\beta = 1/2$. That is, we have two solutions (with $h^{(1)}$ and $h^{(2)}$ arbitrary):

$$\begin{aligned} \tilde{u}_I &= \frac{1}{\sqrt{r}} h^{(1)}(r - ct), \quad c = 1, \quad \tilde{v}_I = 0, \\ \tilde{u}_{II} &= 0, \quad \tilde{v}_{II} = \frac{1}{\sqrt{r}} h^{(2)}(r - ct), \quad c = -1. \end{aligned} \quad (\text{B16})$$

Thus, the solutions of the original equations (with $h^{(1)}$ and $h^{(2)}$ arbitrary) are

$$\begin{aligned} \psi_{1,I} &= \frac{1}{2} e^{-i\theta/2} \frac{1}{\sqrt{r}} h^{(1)}(r - t), \quad \psi_{2,I} = \frac{1}{2} e^{+i\theta/2} \frac{1}{\sqrt{r}} h^{(1)}(r - t), \\ \psi_{1,II} &= \frac{1}{2} e^{-i\theta/2} \frac{1}{\sqrt{r}} h^{(2)}(r + t), \quad \psi_{2,II} = \frac{1}{2} e^{+i\theta/2} \frac{1}{\sqrt{r}} h^{(2)}(r + t). \end{aligned} \quad (\text{B17})$$

-
- [1] N. P. Armitage, E. J. Mele, and A. Vishwanath, *Rev. Mod. Phys.* **90**, 015001 (2018).
 - [2] S.-Y. Xu et al., *Science* **349**, 613 (2015).
 - [3] B. Q. Lv et al., *Phys. Rev. X* **5**, 031013 (2015).
 - [4] A. A. Burkov and L. Balents, *Phys. Rev. Lett.* **107**, 127205 (2011).
 - [5] O. Vafek and A. Vishwanath, *Ann. Rev. Cond. Mat. Phys.* **5**, 83 (2014).
 - [6] L. Lu, Z. Wang, D. Ye, L. Ran, J. D. Joannopoulos, and M. Soljacic, *Science* **349**, 622 (2015).
 - [7] Z. Wang, H. Weng, Q. Wu, X. Dai, and Z. Fang, *Phys. Rev. B* **88**, 125427 (2013).
 - [8] Z. Wang, Y. Sun, X.-Q. Chen, C. Franchini, G. Xu, H. Weng, X. Dai, and Z. Fang, *Phys. Rev. B* **85**, 195320 (2012).
 - [9] J. Cuevas-Maraver, N. Boussaïd, A. Comech, R. Lan, P.G. Kevrekidis, A. Saxena, *Springer Series in Understanding Complex Systems* (Eds. V. Carmona et al.), *Nonlinear Systems v. 1*, p. 89 (2018); arXiv:1707.01946.
 - [10] W.E. Thirring, *Ann. Phys.* **3**, 91 (1958).
 - [11] D.J. Gross, A. Neveu, *Phys. Rev. D* **10**, 3235 (1974).
 - [12] M. Soler, *Phys. Rev. D* **1**, 2766 (1970).
 - [13] L.H. Haddad, L.D. Carr, *Physica D* **238**, 1413 (2009).
 - [14] L.H. Haddad, L.D. Carr, *EPL* **94**, 56002 (2011).
 - [15] L.H. Haddad and L.D. Carr, *New J. Phys.* **17**, 113011 (2015).
 - [16] L.H. Haddad, K. O'Hara, and L.D. Carr, *Phys. Rev. A* **91**, 043609 (2015).
 - [17] O. Peleg, G. Bartal, B. Freedman, O. Manela, M. Segev, and D.N. Christodoulides, *Phys. Rev. Lett.* **98**, 103901 (2007).
 - [18] M. J. Ablowitz, S.D. Nixon, and Y. Zhu, *Phys. Rev. A* **79**, 053830 (2009).
 - [19] M. J. Ablowitz and Y. Zhu, *Phys. Rev. A* **82**, 013840 (2010).
 - [20] J. Cuevas-Maraver, P.G. Kevrekidis, A. Saxena, A. Comech and R. Lan, *Phys. Rev. Lett.* **116**, 214101 (2016).
 - [21] C. Shang, Y. Zheng, B.A. Malomed, *Phys. Rev. A* **97**, 043602 (2018).
 - [22] N. R. Quintero, F. G. Mertens, F. Cooper, A. Saxena, and A. R. Bishop, *Phys. Rev. E* **96**, 052219 (2017).
 - [23] B. de Wit and J. Smith, *Field theory in particle physics*, North Holland Physics Publishing (New York, 1986).
 - [24] M. Wakano, *Progr. Theor. Phys.* **35**, 1117 (1966).
 - [25] S. Chi, Z. Li, H. Yu, G. Wang, S. Wang, H. Zhang, and J. Wang, *Ann. Phys. (Berlin)* **529**, 1600359 (2017).
 - [26] E. Hairer, P.S. Nørsett, G. Wanner, *Solving ordinary differential equations I: Nonstiff problems*, Springer-Verlag (Berlin, 2008).