

This is the accepted manuscript made available via CHORUS. The article has been published as:

Studies of $D^+ \rightarrow \{\eta', \eta, \phi\} e^+ \nu_e$

J. Yelton *et al.* (CLEO Collaboration)

Phys. Rev. D **84**, 032001 — Published 2 August 2011

DOI: [10.1103/PhysRevD.84.032001](https://doi.org/10.1103/PhysRevD.84.032001)

Studies of $D^+ \rightarrow \{\eta', \eta, \phi\} e^+ \nu_e$

J. Yelton,¹ P. Rubin,² N. Lowrey,³ S. Mehrabyan,³ M. Selen,³ J. Wiss,³ M. Kornicer,⁴ R. E. Mitchell,⁴
M. R. Shepherd,⁴ C. M. Tarbert,⁴ D. Besson,⁵ T. K. Pedlar,⁶ J. Xavier,⁶ D. Cronin-Hennessy,⁷ J. Hietala,⁷
P. Zweber,⁷ S. Dobbs,⁸ Z. Metreveli,⁸ K. K. Seth,⁸ A. Tomaradze,⁸ T. Xiao,⁸ S. Brisbane,⁹ J. Libby,⁹ L. Martin,⁹
A. Powell,⁹ P. Spradlin,⁹ G. Wilkinson,⁹ H. Mendez,¹⁰ J. Y. Ge,¹¹ D. H. Miller,¹¹ I. P. J. Shipsey,¹¹ B. Xin,¹¹
G. S. Adams,¹² D. Hu,¹² B. Moziak,¹² J. Napolitano,¹² K. M. Ecklund,¹³ J. Insler,¹⁴ H. Muramatsu,¹⁴
C. S. Park,¹⁴ L. J. Pearson,¹⁴ E. H. Thorndike,¹⁴ F. Yang,¹⁴ S. Ricciardi,¹⁵ C. Thomas,^{9,15} M. Artuso,¹⁶
S. Blusk,¹⁶ R. Mountain,¹⁶ T. Skwarnicki,¹⁶ S. Stone,¹⁶ J. C. Wang,¹⁶ L. M. Zhang,¹⁶ G. Bonvicini,¹⁷
D. Cinabro,¹⁷ A. Lincoln,¹⁷ M. J. Smith,¹⁷ P. Zhou,¹⁷ J. Zhu,¹⁷ P. Naik,¹⁸ J. Rademacker,¹⁸ D. M. Asner,^{19,*}
K. W. Edwards,¹⁹ K. Randrianarivony,¹⁹ G. Tatishvili,^{19,*} R. A. Briere,²⁰ H. Vogel,²⁰ P. U. E. Onyisi,²¹
J. L. Rosner,²¹ J. P. Alexander,²² D. G. Cassel,²² S. Das,²² R. Ehrlich,²² L. Fields,²² L. Gibbons,²²
R. Gray,^{22,†} S. W. Gray,²² D. L. Hartill,²² B. K. Heltsley,²² D. L. Kreinick,²² V. E. Kuznetsov,²²
J. R. Patterson,²² D. Peterson,²² D. Riley,²² A. Ryd,²² A. J. Sadoff,²² X. Shi,²² and W. M. Sun²²

(CLEO Collaboration)

¹University of Florida, Gainesville, Florida 32611, USA

²George Mason University, Fairfax, Virginia 22030, USA

³University of Illinois, Urbana-Champaign, Illinois 61801, USA

⁴Indiana University, Bloomington, Indiana 47405, USA

⁵University of Kansas, Lawrence, Kansas 66045, USA

⁶Luther College, Decorah, Iowa 52101, USA

⁷University of Minnesota, Minneapolis, Minnesota 55455, USA

⁸Northwestern University, Evanston, Illinois 60208, USA

⁹University of Oxford, Oxford OX1 3RH, UK

¹⁰University of Puerto Rico, Mayaguez, Puerto Rico 00681

¹¹Purdue University, West Lafayette, Indiana 47907, USA

¹²Rensselaer Polytechnic Institute, Troy, New York 12180, USA

¹³Rice University, Houston, Texas 77005, USA

¹⁴University of Rochester, Rochester, New York 14627, USA

¹⁵STFC Rutherford Appleton Laboratory, Chilton, Didcot, Oxfordshire, OX11 0QX, UK

¹⁶Syracuse University, Syracuse, New York 13244, USA

¹⁷Wayne State University, Detroit, Michigan 48202, USA

¹⁸University of Bristol, Bristol BS8 1TL, UK

¹⁹Carleton University, Ottawa, Ontario, Canada K1S 5B6

²⁰Carnegie Mellon University, Pittsburgh, Pennsylvania 15213, USA

²¹University of Chicago, Chicago, Illinois 60637, USA

²²Cornell University, Ithaca, New York 14853, USA

(Dated: November 4, 2010)

We report the first observation of the decay $D^+ \rightarrow \eta' e^+ \nu_e$ in two analyses, which combined provide a branching fraction of $\mathcal{B}(D^+ \rightarrow \eta' e^+ \nu_e) = (2.16 \pm 0.53 \pm 0.07) \times 10^{-4}$. We also provide an improved measurement of $\mathcal{B}(D^+ \rightarrow \eta e^+ \nu_e) = (11.4 \pm 0.9 \pm 0.4) \times 10^{-4}$, provide the first form factor measurement, and set the improved upper limit $\mathcal{B}(D^+ \rightarrow \phi e^+ \nu_e) < 0.9 \times 10^{-4}$ (90% C.L.).

PACS numbers: 13.20.Fc

* Now at: Pacific Northwest National Laboratory, Richland, WA 99352

† Now at: Rutgers University, Piscataway, New Jersey 08855, USA

Semileptonic decay provides an excellent laboratory for the study of both weak and strong interactions. Charm semileptonic decay allows determination of the parameters $|V_{cd}|$ and $|V_{cs}|$ from the Cabibbo-Kobayashi-Maskawa (CKM) matrix [1], and stringent testing of predictions for QCD contributions to the decay amplitude. A complete understanding of charm semileptonic decay requires study of both high-statistics and rare modes.

The semileptonic decay $D^+ \rightarrow \eta' e^+ \nu_e$ has not yet been observed. Its rate relative to $D^+ \rightarrow \eta e^+ \nu_e$ will provide information about η - η' mixing [2], as well as about the role of the QCD anomaly in heavy quark decays involving η' [3]. Study of these modes also probes the composition of the η and η' wave functions when combined with measurements of the corresponding D_s semileptonic decay modes [4], and can gauge the possible role of weak annihilation in the corresponding D_s -meson semileptonic decays. The process $D^+ \rightarrow \phi e^+ \nu_e$ is not expected to occur in the absence of mixing between the ω and ϕ .

The differential decay rate for $D^+ \rightarrow \eta e^+ \nu_e$ is given, in the limit of negligible electron mass, by

$$\frac{d\Gamma}{dq^2} = \frac{G_F^2 |V_{cd}|^2 |\mathbf{p}_\eta|^3}{24\pi^3} |f_+(q^2)|^2, \quad (1)$$

where G_F is the Fermi constant, V_{cd} is the CKM matrix element for $c \rightarrow d$ quark transitions, and \mathbf{p}_η is the η momentum in the D meson's rest frame. The form factor $f_+(q^2)$ parametrizes the strong interaction dynamics as a function of the hadronic four-momentum transfer q^2 . By measuring the partial branching fraction as a function of q^2 , we probe $f_+(q^2)$, providing a test of the theoretical framework for calculation of the form factors needed to determine many CKM matrix elements.

We report herein on the first observation of $D^+ \rightarrow \eta' e^+ \nu_e$ and a measurement of its branching fraction, on an improved measurement of $\mathcal{B}(D^+ \rightarrow \eta e^+ \nu_e)$ and first measurement of its form factor, and on an improved search for $D^+ \rightarrow \phi e^+ \nu_e$. Charge-conjugate modes are implied throughout this article. The results derive from two analyses of 818 pb $^{-1}$ of e^+e^- collision data collected with the CLEO-c detector [5] at the $\psi(3770)$ resonance. The data include $\sim 2.4 \times 10^6$ D^+D^- events.

One analysis employs the tagging technique used in past CLEO-c studies of these [6] and other [7, 8] semileptonic modes. A parent event sample is defined by reconstruction of either D^\pm meson in a specific hadronic decay mode (the tag). The fraction of these parent events in which the other D is reconstructed in the signal semileptonic mode determines the absolute semileptonic branching fraction $\mathcal{B}_{\text{SL}} = (N_{\text{tag,SL}}/N_{\text{tag}})(\epsilon_{\text{tag}}/\epsilon_{\text{tag,SL}})$. Here N_{tag} and ϵ_{tag} are the yield and reconstruction efficiency, respectively, for the hadronic tag, and $N_{\text{tag,SL}}$ and $\epsilon_{\text{tag,SL}}$ are those for the combined semileptonic decay and hadronic tag [6].

The six tag modes $K^+\pi^-\pi^-$, $K^+\pi^-\pi^-\pi^0$, $K_S^0\pi^-$, $K_S^0\pi^-\pi^0$, $K_S^0\pi^-\pi^-\pi^+$, and $K^+K^-\pi^-$ are selected based on the difference in energy $\Delta E \equiv E_D - E_{\text{beam}}$ of the D tag candidate (E_D) and the beam (E_{beam}), and on the beam-constrained mass $M_{\text{BC}} \equiv (E_{\text{beam}}^2/c^4 - |\mathbf{p}_D|^2/c^2)^{1/2}$, where \mathbf{p}_D is the reconstructed momentum of the D candidate. Reference [9] summarizes the selection criteria and their performance for the π^\pm , K^\pm , π^0 , and K_S^0 candidates. From multiple candidates of the same mode and charge, we choose that with the smallest $|\Delta E|$. The yield of each tag mode is obtained from a fit [9] to its M_{BC} distribution. We find a total of 481223 ± 809 D^\pm tags.

We search each tagged event for an e^+ and an η ($\gamma\gamma$ and $\pi^+\pi^-\pi^0$ modes), η' ($\pi^+\pi^-\eta$ and $\rho\gamma$ modes), or ϕ (K^+K^- mode) candidate following Ref. [6]. Candidate $\pi^\pm e^\mp$ or $K^\pm e^\mp$ pairs must have an opening angle $\theta > 20^\circ$ to suppress γ conversion backgrounds. For $\eta' \rightarrow \rho\gamma$ candidates, the π^\pm and γ must have an opening angle $\theta_{\pi\gamma}$ in the ρ^0 rest frame satisfying $|\cos \theta_{\pi\gamma}| < 0.70$. Signal varies as $\sin^2 \theta_{\pi\gamma}$, while background is flat. The combined tag and semileptonic candidates must account for all tracks in the event. The undetected neutrino leads to missing energy $E_{\text{miss}} \equiv E_{\text{beam}} - E_{h+e}$ and missing momentum $\mathbf{p}_{\text{miss}} \equiv -[\mathbf{p}_{h+e} + \hat{\mathbf{p}}_{\text{tag}}((E_{\text{beam}}/c)^2 - m_D^2/c^2)^{1/2}]$, where $E_{h+e} \equiv E_h + E_e$, $\mathbf{p}_{h+e} \equiv \mathbf{p}_h + \mathbf{p}_e$, and $\hat{\mathbf{p}}_{\text{tag}}$ is the unit vector in the direction of the tag D^- momentum. Correctly reconstructed semileptonic candidates peak at zero in $U \equiv E_{\text{miss}} - c|\mathbf{p}_{\text{miss}}|$, which has a 10 MeV resolution. For each tag mode of a given charge in an event, we allow only one semileptonic candidate. We take the candidate with the smallest $\sum_X \chi_M^2(X)$, where we sum over all reconstructed $X \in (\pi^0, \eta, \eta', \phi)$ particles in a candidate. The pull $\chi_M(X) \equiv (M_r - M_X)/\sigma_M$, where M_r and M_X are the reconstructed and nominal [10] masses for particle X , and the resolution σ_M derives from the error matrices of the daughters of X .

The second analysis, generic reconstruction (GR) [11], refines techniques optimized for association of event-wide missing energy ($E_{\text{miss}}^{\text{evt}}$) and momentum ($\mathbf{p}_{\text{miss}}^{\text{evt}}$) with a neutrino [12]. We apply the track and photon selection algorithms of Ref. [12], and impose associated event-level criteria to reduce background from undetected particles: the charges of the selected tracks must sum to zero and the number of identified e^\pm must be exactly one. We then search for η ($\gamma\gamma$, $\pi^+\pi^-\pi^0$, and $3\pi^0$ modes), η' ($\pi^+\pi^-\eta$, $\pi^0\pi^0\eta_{\gamma\gamma}$, $\rho\gamma$, and $\gamma\gamma$ modes) candidates, using criteria [11] similar to those of the tagged analysis. This analysis requires $|\cos \theta_{\pi\gamma}| < 0.85$.

For each $\eta^{(\prime)} e^\pm \nu_e$ candidate, the GR algorithm attempts reconstruction of a hadronic decay for the second D from the remaining particle content, a departure from the previous neutrino reconstruction measurements. Doing so both improves the $E_{\text{miss}}^{\text{evt}}$ and $\mathbf{p}_{\text{miss}}^{\text{evt}}$ resolutions and suppresses combinatoric background. The second D reconstruction

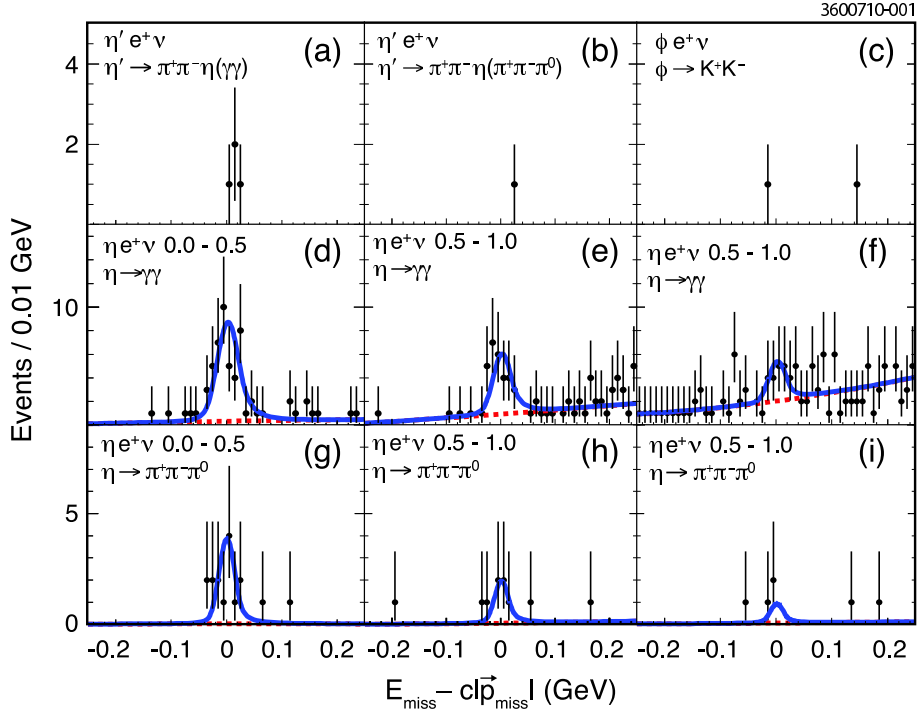


FIG. 1. Tagged analysis U distributions in data (points) for $D^+ \rightarrow \eta' e^+ \nu_e$ (a,b), $D^+ \rightarrow \phi e^+ \nu_e$ with $\phi \rightarrow K^+ K^-$ (c), and $D^+ \rightarrow \eta e^+ \nu_e$ with $\eta \rightarrow \gamma\gamma$ (d-f) and $\eta \rightarrow \pi^+ \pi^- \pi^0$ (g-i), in the three q^2 intervals. The total (solid line) and background (dashed line) distributions from the fits are also shown.

begins with a closer examination of the remainder of the tracks in the event, which, again, happens separately for *each* semileptonic candidate in an event.

From the selected tracks that are not used in the semileptonic candidate, we form two sets: (i) non-overlapping $K_S^0 \rightarrow \pi^+ \pi^-$ candidates, and (ii) tracks consistent with originating from the the primary $e^+ e^-$ interaction. The K_S^0 candidates must be within 12 MeV/ c^2 of M_{K^0} , overlapping K_S^0 candidates are resolved using the best mass, and final K_S^0 candidates are kinematically fit with a mass constraint. A track is consistent with the primary interaction vertex if it is consistent with the beam envelope (within 5 cm of the origin along the beam direction and within 0.5 cm radially). A selected track outside of these categories is most likely a K_S^0 daughter whose sibling was used in the semileptonic candidate, so that candidate is rejected.

To enhance photon candidate purity, we also form a set of non-overlapping $\pi^0 \rightarrow \gamma\gamma$ and $\eta \rightarrow \gamma\gamma$ candidates. Overlaps are resolved based on the smallest magnitude $\chi_M(\pi^0)$ or $\chi_M(\eta)$. The algorithm's need for high efficiency dictates that we allow the broad ranges $-25 < \chi_M < 15$ for π^0 candidates and $-15 < \chi_M < 15$ for η candidates. Unpaired showers with energy below 100 MeV are likely remnants from hadronic shower and are vetoed. The veto energy is raised to 250 MeV if any K^\pm candidate is found in the event. The $\gamma\gamma$ candidates are kinematically refit with a mass constraint prior to use in the reconstruction of the second D and the neutrino.

The π^0 , η , and K_S^0 candidates, along with the remaining photons and tracks, form the second, non-signal (ns), D candidate with momentum \mathbf{p}_{ns} and energy E_{ns} . They are further combined with signal e^\pm and $\eta^{(\prime)}$ candidates and compared with the total four momentum of the electron-positron collision to estimate $E_{\text{miss}}^{\text{evt}}$ and $\mathbf{p}_{\text{miss}}^{\text{evt}}$. The signal D momentum (\mathbf{p}_{sig}) and energy (E_{sig}) can then be reconstructed. The signal and non-signal D candidates must have opposite sign; the signal e^\pm and the non-signal D daughters must respect charge correlation assuming Cabibbo-favored decays. We require $E_{\text{miss}}^{\text{evt}} > 50$ MeV and a total vetoed-shower energy under 300 MeV. ΔE for both D candidates and $E_{\text{miss}}^{\text{evt}} - c|\mathbf{p}_{\text{miss}}^{\text{evt}}|$ must be consistent with zero within mode-dependent limits of about 100 MeV. To improve resolution in ΔE_{sig} , we take $E_\nu = c|\mathbf{p}_{\text{miss}}^{\text{evt}}|$. By making the further, very good, assumption that the $|\mathbf{p}_{\text{miss}}^{\text{evt}}|$ resolution dominates the ΔE_{sig} resolution, we can also improve M_{BC} . We rescale $\mathbf{p}_{\text{miss}}^{\text{evt}}$ by a correction ζ that would result in $\Delta E_{\text{sig}} = 0$: $\mathbf{p}_\nu = \zeta \mathbf{p}_{\text{miss}}^{\text{evt}}$ with $\zeta = 1 + \Delta E_{\text{sig}} / (c|\mathbf{p}_{\text{miss}}^{\text{evt}}|)$. Signal mode yields are determined from fits to the resulting M_{BC} distributions. To increase signal sensitivity in our yield fit, we classify a high-quality (HQ) sample with the following properties: no unused showers, all $\gamma\gamma$ candidates with $-5 < \chi_M(Y) < 3$, $Y \in (\eta, \pi^0)$, and a non-signal D satisfying the tagged analysis ΔE and M_{BC} criteria. Reconstruction efficiencies, not including submode branching fractions, range from 2–5% overall, and 1–3% for the HQ subsample.

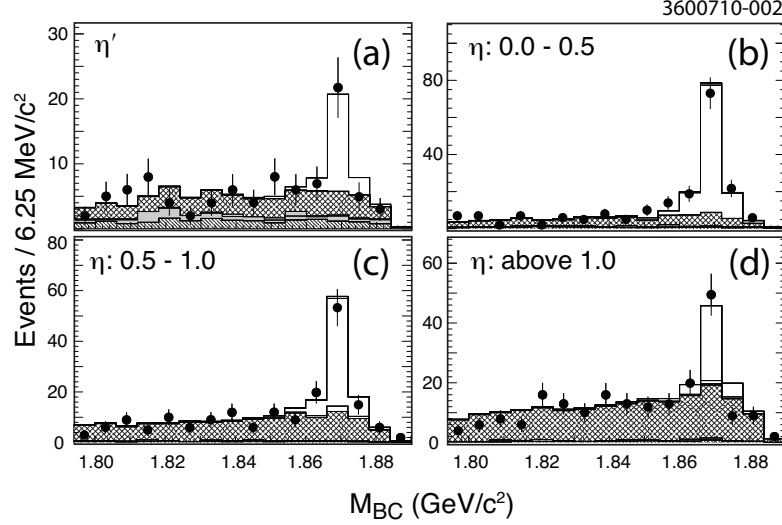


FIG. 2. M_{BC} distributions (GR analysis) for data (points) and signal (unshaded), $D\bar{D}$ (cross-hatch), continuum (grey), and fake e^\pm (45° hatch) fit components. (a) $D^+ \rightarrow \eta' e^+ \nu_e$ summed over all submodes. (b–d) $D^+ \rightarrow \eta e^+ \nu_e$ in the indicated q^2 (GeV^2/c^4) ranges, also summed over all submodes.

To reduce the dominant source of background, misreconstructed decays of other more copious charm semileptonic modes, the GR η' candidates must satisfy $\chi_M^2(D)_{\eta'} - \chi_M^2(D)_{\min} < 9$, where $\chi_M(D)_{\min}$ is the smallest magnitude non-signal D mass pull of all semileptonic candidates in an event. The additional charged and neutral $D \rightarrow X e \nu$ modes considered for the requirement include $X = \pi^\pm, \pi^0, K^\pm, K^{*\pm}, K^{*0}, K_S$ ($\pi^+\pi^-$ mode), ρ^\pm , and ρ^0 . This requirement halves the background level with 90% signal efficiency.

Continuum backgrounds arise largely from γ conversions or π^0 Dalitz decays in which one e^\pm lies below identification threshold. The e^\pm candidate is combined with each track t below the 200 MeV/ c threshold yet with dE/dx consistent with an e^\pm , and each $e^\pm t$ pair with every photon. Rejecting events with any combination satisfying $m_{e^+e^-} < 100$ MeV/ c^2 or $|m_{e^+e^- \gamma} - m_{\pi^0}| < 50$ MeV/ c^2 almost completely eliminates this background.

The $\eta' e^+ \nu_e$ yields is normalized to the $K^- \pi^+ \pi^+$ yield determined using the GR technique, but with reversal of the $E_{\text{miss}}^{\text{evt}}$ requirement ($E_{\text{miss}}^{\text{evt}} < 100$ MeV) and imposition of a $|\chi_M(D)| < 3$ requirement on the signal D . Other than the $E_{\text{miss}}^{\text{evt}}$ requirement, all of the requirements associated with the non-signal D are identical for the semileptonic modes and the $K^- \pi^+ \pi^+$ normalization mode. As a result, systematic effects associated with the composition and reconstruction of the second D will largely cancel in the normalization ratio.

To find $q^2 = (p_{e^+} + p_{\nu_e})^2/c^2$, the tagged and GR analyses define the ν_e four momentum p_ν as $(E_{\text{miss}}, E_{\text{miss}} \hat{\mathbf{p}}_{\text{miss}})$ and $\zeta(|\mathbf{p}_{\text{miss}}^{\text{evt}}|, \mathbf{p}_{\text{miss}}^{\text{evt}})$, respectively. The E_{miss} calculation in the tagged analysis is independent of the tag side. Using the directional information $\hat{\mathbf{p}}_{\text{miss}}$ from \mathbf{p}_{miss} therefore provides a more uniform calculation of q^2 across all tag modes. For the GR analysis, $|\mathbf{p}_{\text{miss}}^{\text{evt}}|$ is determined with better resolution than $E_{\text{miss}}^{\text{evt}}$, leading to the substitution above for its q^2 calculation. The $D^+ \rightarrow \eta e^+ \nu_e$ data are divided into the q^2 ranges $0 \leq q^2 < 0.5$, $0.5 \leq q^2 < 1.0$, and $q^2 \geq 1.0$ GeV^2/c^4 to allow study of the form factor.

Efficiency and background determinations utilize a Monte Carlo (MC) simulation utilizing GEANT [13] for the detector simulation and EvtGen [14] for the physics generation. The analyses utilize a generic $D\bar{D}$ sample in which both D mesons decay according to the full model, a non- $D\bar{D}$ sample that incorporates both continuum $e^+e^- \rightarrow q\bar{q}$ ($q = u, d$, or s) processes and radiative return production of $\psi(2S)$, and $e^+e^- \rightarrow \tau^+\tau^-$, as well as specialized samples for determining signal efficiency with high precision. The generic $D\bar{D}$ sample is equivalent to 34 times the data statistics.

Figure 1 shows the U distributions for the tagged analysis. We observe five $D^+ \rightarrow \eta' e^+ \nu_e$ candidates: four events in the $\eta' \rightarrow \pi^+\pi^-\eta$, $\eta \rightarrow \gamma\gamma$ mode, and one event in the $\eta' \rightarrow \pi^+\pi^-\eta$, $\eta \rightarrow \pi^+\pi^-\pi^0$ mode. Our reconstruction efficiencies, including subsidiary branching fractions, are $(3.26 \pm 0.04)\%$ and $(0.86 \pm 0.02)\%$, respectively, for these modes. We expect a total background for the combined η' decay modes of 0.043 ± 0.026 events. Our background estimate is based on studies of the $D\bar{D}$ MC sample, of the generic non- $D\bar{D}$ sample, and of higher statistics MC samples of background channels likely to fake the signal. The modes $D^+ \rightarrow \eta(\pi^+\pi^-\gamma)e^+ \nu_e$, $D^+ \rightarrow \eta(\pi^+\pi^-\pi^0)e^+ \nu_e$, and $D^+ \rightarrow \omega(\pi^+\pi^-\pi^0)e^+ \nu_e$ with correctly identified tags contribute the main $D\bar{D}$ background. Using a toy simulation that folds Poisson statistics with statistical and systematic uncertainties, we find the probability for this background to fluctuate into 5 events to be 9.7×10^{-9} , a 5.6 standard deviation (s.d.) significance. We find no significant signal

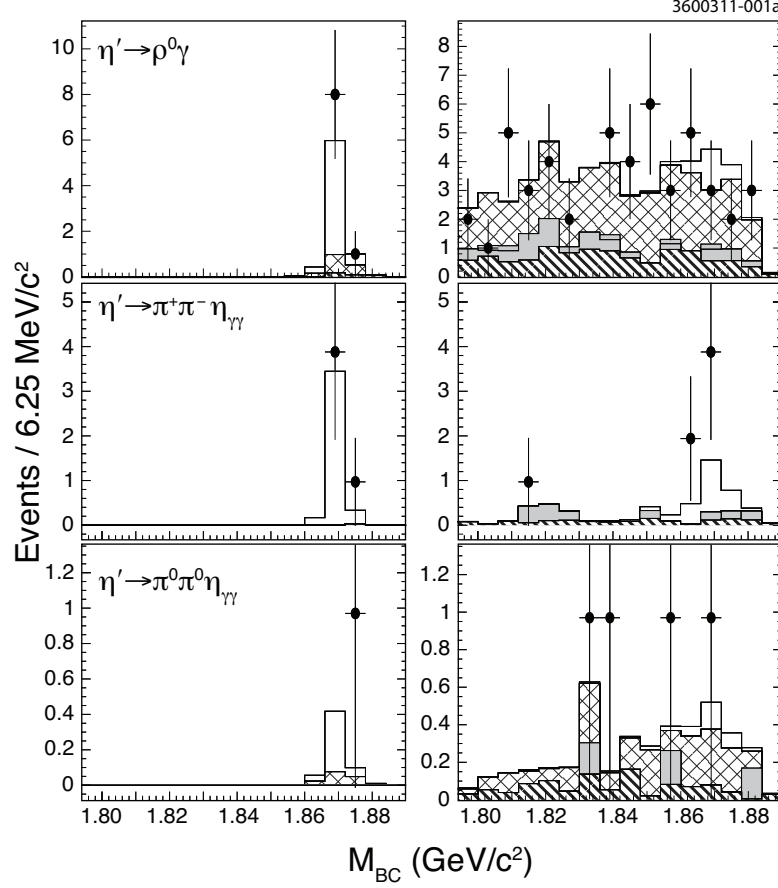


FIG. 3. M_{BC} distributions (GR analysis) for data (points) and signal (unshaded), $D\bar{D}$ (cross-hatch), continuum (grey), and fake e^\pm (45° hatch) fit components for both the HQ (left) and non-HQ (right) subsamples in the $\eta' \rightarrow \rho^0 \gamma$ (top), $\eta' \rightarrow \pi^+ \pi^- \eta_{\gamma\gamma}$ (middle), and $\eta' \rightarrow \pi^0 \pi^0 \eta_{\gamma\gamma}$ (bottom) submodes.

for $D^+ \rightarrow \phi e^+ \nu_e$.

We also search for $D^+ \rightarrow \eta' e^+ \nu_e$ with $\eta' \rightarrow \rho^0 \gamma$ in the tagged analysis. This mode has a large branching fraction and detection efficiency but also a large background. No significant signal is observed. A 90 % C.L. upper limit is set using this decay mode: $\mathcal{B}(D^+ \rightarrow \eta' e^+ \nu_e) < 3.9 \times 10^{-4}$, which is consistent with the branching fractions from our observed modes.

The $\eta e^+ \nu_e$ yields are determined from binned likelihood fits to the U distributions in each submode. The signal shape is described by a modified Crystal Ball function with two power-law tails [15] that account for initial- and final-state radiation (FSR) and mismeasured tracks. The signal shape parameters are fixed to those determined by fits to signal MC samples. Background function shapes were determined by fitting the $D\bar{D}$ MC sample. Both normalizations float in the data fits. The main backgrounds are misreconstructed semileptonic decays with correctly reconstructed tags.

The GR M_{BC} distributions for HQ and non-HQ samples from all η' and η submodes and q^2 intervals and from $K^- \pi^+ \pi^+$ are fit simultaneously with reconstructed distributions obtained from the MC samples for each signal mode, as well as from the generic $D\bar{D}$ and non- $D\bar{D}$ MC samples for background modeling. We employ a binned likelihood fit that incorporates the Barlow-Beeston methodology [16] to accommodate finite MC statistics. Simultaneous fitting accommodates crossfeed among all modes. The signal and $D\bar{D}$ simulations are corrected based on independent data and MC comparisons for the aspects most critical to the technique: the hadronic D decay model, hadronic showering in the electromagnetic calorimeter, π^0 and $\eta \rightarrow \gamma\gamma$ reconstruction efficiencies, K_L^0 energy depositions, and FSR. To probe the hadronic decay model, we used the GR reconstruction method with the charged and neutral D hadronic tags $D^+ \rightarrow K^- \pi^+ \pi^+$ and $D^0 \rightarrow K^- \pi^+$, respectively, in place of our semileptonic signal modes. We classified 108 separate decay topologies for the generically-reconstructed D opposite the tag. The observed rates were unfolded and efficiency-corrected, resulting in a decay model that, when combined with semileptonic measurements, accounts

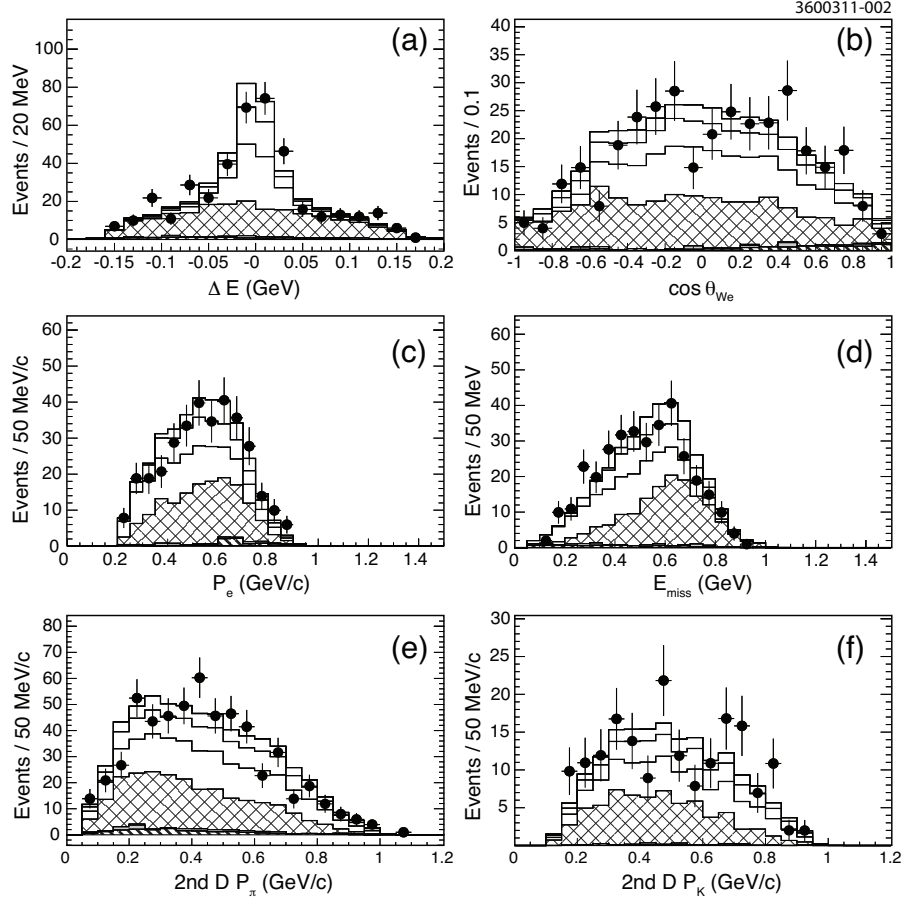


FIG. 4. Comparison of data and MC components scaled by nominal GR fit results in the $D^+ \rightarrow \eta e^+ \nu_e$ mode for (a) signal side ΔE , (b) $\cos \theta_{We}$, (c) electron momentum spectrum, (d) missing momentum spectrum, (e) π^\pm momentum spectrum for the non-signal D side, and (f) π^\pm momentum spectrum for the non-signal D side. Shown are data (points) and signal (unshaded), $D\bar{D}$ (cross-hatch), continuum (grey), and fake e^\pm (45° hatch) fit components.

for $97.2\% \pm 2.0\%$ of all D decays. To minimize systematic effects in this procedure, the rates were normalized to the unfolded $D^- \rightarrow K^+ \pi^- \pi^-$ and $\bar{D}^0 \rightarrow K^+ \pi^-$ to obtain branching fraction ratios. These were then rescaled to world averages [10] for these two modes. As part of this process, we also adjusted daughter spectra in the MC to reflect our data. The efficiency-corrected $\eta' e^+ \nu_e$ and partial $\eta e^+ \nu_e$ yields float in the fit, as does the $D\bar{D}$ background normalization for each separate submode. Figure 2 shows excellent agreement between data and fit projections.

The fit likelihood is normalized so that it would correspond to a standard χ^2 in the large statistics limit [17]. We find $-2 \ln \mathcal{L} = 529.7$ for $608 - 10$ degrees of freedom, providing further evidence of a well-behaved fit. Fixing the $\eta' e^+ \nu_e$ yield at zero increases the $-2 \ln \mathcal{L}$ by $+33.6$, corresponding to a statistical significance for the observed $\eta' e^+ \nu_e$ yield of 5.8 standard deviations.

The statistical significance given above already incorporates both the background normalization uncertainties and finite MC statistics. Because the background normalizations float and the background distributions are quite flat, systematic effects must change the M_{BC} shape to affect the signal yields significantly. We have used a toy MC simulation to estimate the degradation of the significance from additive systematic effects. The toy MC model takes the data yields in the M_{BC} region dominated by signal, integrated over all submodes but subdivided based on the high-quality tagging. The statistical model includes the independent Poisson fluctuations of the two subsamples, and the background normalization uncertainty that is correlated between the two subsamples. This toy model, which neglects some information used in the true fit, yields a statistical significance of 5.73 standard deviations, very close to our observed significance. The additive systematics are dominated by modeling of the K_L^0 energy deposition, of fake charged tracks and of the momentum spectra of the hadronic decays. When we incorporate the additive systematic uncertainties in the toy MC model, taking into account the correlations between the two subsamples, we find a reduction in the significance that is less than 0.05 standard deviations.

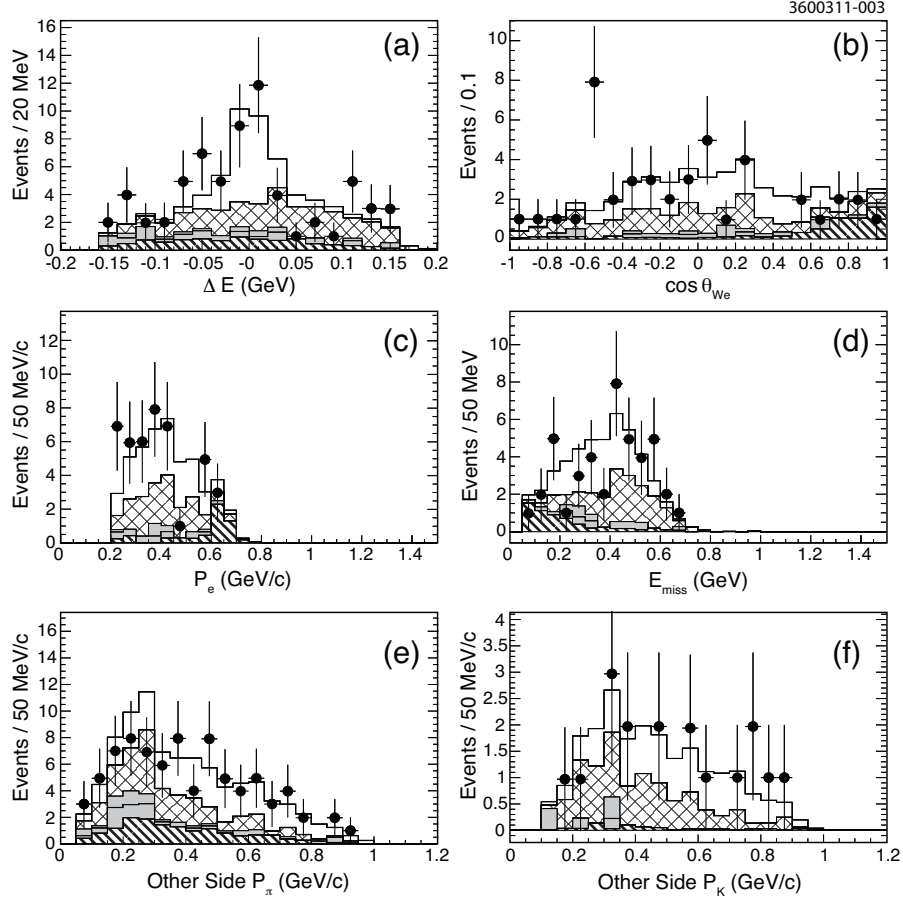


FIG. 5. Comparison of data and MC components scaled by nominal GR fit results in the $D^+ \rightarrow \eta' e^+ \nu_e$ mode for (a) signal side ΔE , (b) $\cos \theta_{We}$, (c) electron momentum spectrum, (d) missing momentum spectrum, (e) π^\pm momentum spectrum for the non-signal D side, and (f) π^\pm momentum spectrum for the non-signal D side. Shown are data (points) and signal (unshaded), $D\bar{D}$ (cross-hatch), continuum (grey), and fake e^\pm (45° hatch) fit components.

The $\eta' e^+ \nu_e$ M_{BC} distributions for the three most influential modes are shown for both the HQ and non-HQ samples in Fig. 3. The data and fit are in excellent agreement across all these subsamples. We also examine the signal side ΔE , the electron momentum spectrum, the missing momentum spectrum and the distribution of $\cos \theta_{We}$ for both $D^+ \rightarrow \eta e^+ \nu_e$ (Fig. 4) and $D^+ \rightarrow \eta' e^+ \nu_e$ (Fig. 5). The angle θ_{We} is the opening angle between the electron and the virtual W in the W boson's rest frame, and should be distributed as $\sin^2 \theta_{We}$ for pseudoscalar to pseudoscalar semileptonic decays such as these. The MC fit components are scaled according to the nominal fit results. The ΔE range extends outside of the limits imposed for the fit, and none of these distributions are used in the fit. In both the higher statistics $D^+ \rightarrow \eta e^+ \nu_e$ and in the $D^+ \rightarrow \eta' e^+ \nu_e$ mode the scaled fit components and data agree very well, but would not without the signal components. The figures also show excellent agreement between data and the scaled fit components for the inclusive π^\pm and K^\pm momentum spectra from the D reconstructed against the semileptonic candidate. These comparisons provide strong support for our observation of $D^+ \rightarrow \eta' e^+ \nu_e$.

The systematic uncertainties in both analyses are dominated by uncertainties in the $\eta \rightarrow \gamma\gamma$ and $\pi^0 \rightarrow \gamma\gamma$ detection efficiencies, with other common contributions including track finding efficiency, e^\pm , K^\pm and π^\pm identification, FSR, and form-factor modeling. Efficiency and particle identification uncertainties are determined following techniques detailed in Ref. [9], though modified to reflect the various selection efficiencies employed by the tagged and GR analyses. The FSR and form-factor uncertainty determinations are similar to those in previous semileptonic analyses [6, 12]. Other tagged contributions include uncertainties in N_{tag} , the no-additional-track requirement, and the signal U parameterization. The remaining GR uncertainties arise in the MC corrections described above. Many significant uncertainties (e.g. tracking efficiency and hadronic decay model) for the GR analysis largely cancel in the $K^- \pi^+ \pi^+$ normalization. To account for the systematic uncertainty in $\mathcal{B}(D^+ \rightarrow \phi e^+ \nu_e)$, we increase the upper limit by one standard deviation.

TABLE I. Systematic uncertainties (in percent) for the three $D^+ \rightarrow \eta e^+ \nu_e$ q^2 intervals and for the $D^+ \rightarrow \eta' e^+ \nu_e$ and $D^+ \rightarrow \phi e^+ \nu_e$ branching fractions. The q^2 intervals are quoted in GeV^2/c^4 . The $\eta e^+ \nu_e$ quantities are signed to represent whether a given uncertainty is correlated or anti-correlated relative to the corresponding uncertainty for the 0 - 0.5 GeV^2/c^4 q^2 interval tagged analysis result.

	$\eta e^+ \nu$			$\eta e^+ \nu$			$\eta' e^+ \nu$		$\phi e^+ \nu$
	0 - 0.5	0.5 - 1.0	≥ 1.0	0 - 0.5	0.5 - 1.0	≥ 1.0	tagged	GR	tagged
Tracking efficiency	0.40	0.42	0.43	0.11	0.12	0.10	1.06	0.01	1.30
Hadronic identification efficiency	0.02	0.02	0.02	1.13	1.19	1.22	0.23	0.10	0.60
$\pi^0 \rightarrow \gamma\gamma$ efficiency	0.51	0.53	0.47	0.47	0.36	0.18	0.75	0.05	–
$\eta \rightarrow \gamma\gamma$ efficiency	3.03	3.07	3.27	2.23	2.42	2.87	2.93	1.29	–
e^\pm identification efficiency	0.66	0.54	0.43	0.66	0.54	0.43	0.70	0.70	0.80
Simulation of FSR	0.13	0.06	–0.15	0.50	0.76	1.27	0.30	0.50	0.30
D^+ lifetime	0.67	0.67	0.67	0.67	0.67	0.67	–	–	–
Number of D tags	0.40	0.40	0.40	–	–	–	0.40	–	0.40
Tag fakes	0.70	0.70	0.70	–	–	–	0.70	–	0.70
U fit Signal Shape	0.37	–0.50	–0.52	–	–	–	–	–	–
U fit backgrounds	0.64	–1.09	–8.25	–	–	–	0.22	–	–
Simulation of unused tracks	0.30	0.30	0.30	–	–	–	0.30	–	0.30
Efficiency dependence on $f_+(q^2)$	1.00	–1.00	–1.00	–	–	–	1.00	–	3.00
q^2 resolution	1.82	–1.90	–0.31	–	–	–	–	–	–
MC statistics	0.88	–1.10	1.55	–	–	–	1.16	–	1.60
K_L^0 showering simulation	–	–	–	0.00	0.62	1.37	–	0.89	–
K^\pm identification efficiency	–	–	–	0.05	0.14	0.29	–	0.07	–
Fake track simulation	–	–	–	0.02	0.04	–0.08	–	0.67	–
Rate of unvetoes hadronic showers	–	–	–	0.58	0.05	1.80	–	0.78	–
Hadronic D^+ decay model	–	–	–	0.02	0.04	–0.17	–	0.04	–
Hadronic D^+ resonant substructure	–	–	–	0.34	–0.30	0.21	–	1.10	–
$K_S^0 \rightarrow \pi^+ \pi^-$ efficiency	–	–	–	0.05	–0.12	–0.12	–	0.05	–
K^\pm as π^\pm mis-identification	–	–	–	0.02	0.01	–0.00	–	0.00	–
$\mathcal{B}(D^+ \rightarrow K^- \pi^+ \pi^+)$	–	–	–	2.20	2.20	2.20	–	2.20	–

The systematic uncertainties for both analyses are summarized in Table I. The $\eta e^+ \nu_e$ quantities are signed to represent whether a given uncertainty is correlated or anti-correlated relative to the corresponding uncertainty for the 0 - 0.5 GeV^2/c^4 q^2 interval tagged analysis result. In forming the covariance matrix for the form factor fits for $\eta e^+ \nu_e$ (see below), the uncertainties for a given systematic effect are treated either as fully correlated or anti-correlated. Treating the uncertainties from each effect as a column vector T_i , the covariance matrix V_{syst} is then $V_{\text{syst}} = \sum_i T_i \otimes T_i^T$.

Table IV summarizes all branching fraction and 90% confidence level (C.L.) upper limit results. The GR branching fractions \mathcal{B}_{GR} were obtained from the measured branching ratios $R_{\text{GR}} = \mathcal{B}(D^+ \rightarrow \eta' e^+ \nu_e) / \mathcal{B}(D^+ \rightarrow K^- \pi^+ \pi^+)$ using $\mathcal{B}(D^+ \rightarrow K^- \pi^+ \pi^+) = (9.14 \pm 0.20)\%$ [9]. The branching fractions measured using the different η' and η decay modes are consistent in both techniques.

The tagged and GR measurements, as well as the partial $\eta e^+ \nu_e$ branching fractions within each measurement, are statistically and systematically correlated. To allow proper combination of the $\eta e^+ \nu_e$ results, we have determined the statistical correlation matrices from an analysis of event overlap. Within each analysis, the statistical correlations are obtained from the yield fits. The statistical correlations, and combined statistical and systematic correlations (see below) are summarized in Tables II and III, respectively. The full correlation information is available from EPAPS [18] in a machine-readable format for use in fits by others.

To extract $f_+(q^2)$ for $D^+ \rightarrow \eta e^+ \nu_e$, we fit the partial rates obtained from our partial branching fractions using $\tau_{D^+} = 1040(7) \times 10^{-15} \text{s}$ [10]. The fit minimizes $\chi^2 = \Delta\gamma^T V^{-1} \Delta\gamma$, where $\Delta\gamma = \Delta\Gamma_r - \Delta\Gamma_p$ is the vector of differences between the measured $\Delta\Gamma_r$ and predicted $\Delta\Gamma_p$ partial widths, and V is the covariance matrix. We fit the two analyses both separately and simultaneously, taking into account statistical correlations from finite q^2 resolution within an analysis and sample overlap between analyses. We fit first with the statistical covariance $V = V_{\text{stat}}$, and then with the combined statistical and systematic covariance $V = V_{\text{stat}} + V_{\text{syst}}$. The quoted systematic uncertainties are obtained from the quadrature difference of uncertainties from these two fits.

We integrate Eq. (1) over each q^2 interval to predict $\Delta\Gamma_p$, parameterizing the form factor with the standard

TABLE II. Statistical correlation matrix for the three partial branching fractions for $D^+ \rightarrow \eta e^+ \nu_e$ from the two analysis techniques.

	tag			GR		
tag	1	-0.053	-0.002	0.43	0	0
	-0.053	1	-0.055	0	0.39	0
	-0.002	-0.055	1	0	0	0.17
GR	0.43	0	0	1	-0.043	0.026
	0	0.39	0	-0.043	1	-0.022
	0	0	0.17	0.026	-0.022	1

TABLE III. Combined statistical and systematic correlation matrix for the three partial branching fractions for $D^+ \rightarrow \eta e^+ \nu_e$ from the two analysis techniques..

	tag			GR		
tag	1	-0.036	0.009	0.439	0.035	0.028
	-0.036	1	-0.030	0.029	0.395	0.018
	0.009	-0.030	1	0.018	0.014	0.173
GR	0.439	0.029	0.018	1	0.030	0.079
	0.035	0.395	0.014	0.030	1	0.021
	0.028	0.018	0.173	0.079	0.021	1

z -expansion parameterization [19, 20]

$$f_+(q^2) \equiv \frac{1}{P(q^2)\phi(q^2, t_0)} \sum_k a_k z(q^2, t_0)^k. \quad (2)$$

We use the standard form of the outer function $\phi(q^2, t_0)$ and choose t_0 to minimize the maximum $|z|$ over the physical q^2 range (see Ref. [19]). We truncate the series at $k = 1$ and allow $f_+(0)|V_{cd}|$ and the ratio of linear to constant coefficients, $r_1 = a_1/a_0$ to float in each fit. This same parameterization was used in our recent measurements of the $D \rightarrow \pi e \nu$ and $D \rightarrow K e \nu$ form factors [7, 12].

Figure 6 shows the combined fit, and Table V summarizes the results. For the combined tagged and GR fit, we find $f_+(0)|V_{cd}| = 0.086 \pm 0.006 \pm 0.001$ and $r_1 = -1.83 \pm 2.23 \pm 0.28$, with a correlation of $\rho = 0.81$. The combined fit has a $\chi^2 = 2.5$ for 4 degrees of freedom. We obtain the total branching fraction for the tagged and the combined analyses by integrating the corresponding fit result. Taking $|V_{cd}| = 0.2256 \pm 0.0010$ [10], our average value for $|V_{cd}|f_+(0)$ implies $f_+(0) = 0.381 \pm 0.027 \pm 0.005$. Results for other parameterizations of $f_+(q^2)$ are discussed in Appendix A.

In conclusion, we have made the first observation of the decay mode $D^+ \rightarrow \eta' e^+ \nu_e$ and the first form factor determination for $D^+ \rightarrow \eta e^+ \nu_e$, as well as improving its branching fraction measurement. We also provide the most stringent upper limit on $D^+ \rightarrow \phi e^+ \nu_e$ to date. Our combined branching fraction results are

$$\begin{aligned} \mathcal{B}(D^+ \rightarrow \eta e^+ \nu_e) &= (11.4 \pm 0.9 \pm 0.4) \times 10^{-4}, \\ \mathcal{B}(D^+ \rightarrow \eta' e^+ \nu_e) &= (2.16 \pm 0.53 \pm 0.07) \times 10^{-4}, \\ \mathcal{B}(D^+ \rightarrow \phi e^+ \nu_e) &< 0.9 \times 10^{-4} \quad (90\% \text{ C.L.}). \end{aligned}$$

These measurements are consistent with our previous results [6], which they supersede, and with the particle data

TABLE IV. The branching fractions results \mathcal{B}_{tag} and \mathcal{B}_{GR} from the tagged and GR analyses, respectively, and the branching fraction ratios R_{GR} relative to $\mathcal{B}(D^+ \rightarrow K^- \pi^+ \pi^+)$. The errors are, in order, the statistical uncertainty and the systematic uncertainty.

Mode	$\mathcal{B}_{\text{tag}} [10^{-4}]$	$R_{\text{GR}} [\%]$	$\mathcal{B}_{\text{GR}} [10^{-4}]$
$\eta' e^+ \nu_e$	$2.5^{+1.6}_{-1.0}(0.1)$	$0.237(58)(5)$	$2.16(53)(7)$
$\phi e^+ \nu_e$	$< 0.9 \text{ @ } 90\% \text{ confidence level (C.L.)}$		
$\eta e^+ \nu_e$	$11.1(1.3)(0.4)$	$1.28(11)(4)$	$11.7(1.0)(0.4)$
$\eta e^+ \nu_{e, 0-0.5}$	$6.53(94)(26)$	$0.625(69)(18)$	$5.71(63)(20)$
$\eta e^+ \nu_{e, 0.5-1.0}$	$3.08(71)(13)$	$0.437(68)(13)$	$3.99(62)(15)$
$\eta e^+ \nu_{e, >1.0}$	$1.77(67)(16)$	$0.223(52)(10)$	$2.03(47)(10)$

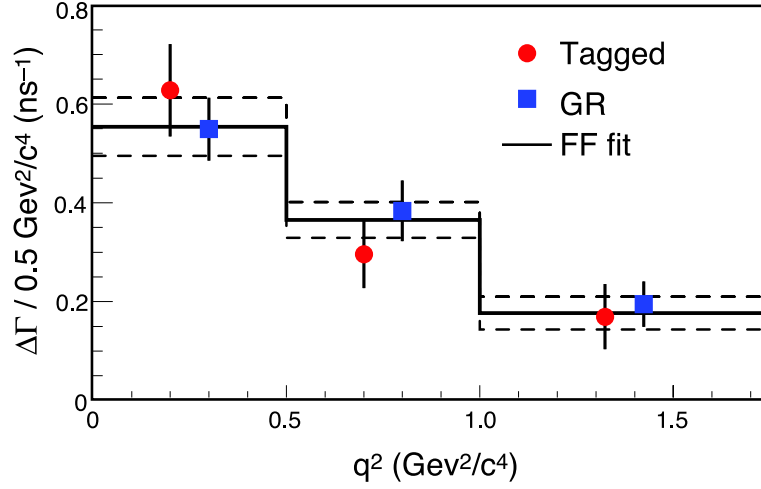


FIG. 6. The partial rates from the tagged (circles) and GR (squares) analyses, and the form factor (FF) fit (histogram). The dashed lines indicate the total uncertainty on the fit rates.

TABLE V. The $D^+ \rightarrow \eta e^+ \nu_e$ form factor fit parameters $f_+(0)|V_{cd}|$ and r_1 , as well as their correlation coefficient ρ .

Analysis	$f_+(0) V_{cd} $	r_1	ρ	$\chi^2/\text{d.o.f.}$
Tagged	0.094(9)(3)	2.17(4.50)(1.12)	0.83	0.7/(3 - 2)
GR	0.085(6)(1)	-2.89(2.24)(32)	0.81	0.0/(3 - 2)
Combined	0.086(6)(1)	-1.83(2.23)(28)	0.81	2.5/(6 - 2)

group's upper limits [10]. They are also consistent with predictions from both the ISGW2 [2] and Fajfer-Kamenic [21] models. The upper limit for $D^+ \rightarrow \phi e^+ \nu_e$ is about twice as restrictive as our previous limit [6].

ACKNOWLEDGMENTS

We gratefully acknowledge the effort of the CESR staff in providing us with excellent luminosity and running conditions. D. Cronin-Hennessy thanks the A.P. Sloan Foundation. This work was supported by the National Science Foundation, the U.S. Department of Energy, the Natural Sciences and Engineering Research Council of Canada, and the U.K. Science and Technology Facilities Council.

Appendix A: Alternate form factor parameterizations

As our primary result for the $D^+ \rightarrow \eta e^+ \nu_e$ form factor, we utilize the z -expansion parameterization [19, 20] for $f_+(q^2)$. This appendix provides fit results for the simple pole and Becirevic-Kaidalov [22] (or modified pole) parameterizations, which are commonly employed. The simple pole parameterization takes the form

$$f_+(q^2) = \frac{f_+(0)}{(1 - \frac{q^2}{m_{\text{pole}}^2})}, \quad (\text{A1})$$

while the modified pole parameterization takes the form

$$f_+(q^2) = \frac{f_+(0)}{(1 - \frac{q^2}{m_{D^*}^2})(1 - \alpha \frac{q^2}{m_{D^*}^2})}, \quad (\text{A2})$$

where m_{D^*} is the D^* mass. Either m_{pole} or α is fit for along with the form factor zero-intercept. Table VI presents the results of a combined fit to the results of the two analyses using these parameterizations.

TABLE VI. $D^+ \rightarrow \eta e^+ \nu_e$ form factor fit results using the simple and modified pole parameterizations. The quantity ρ is the correlation coefficient between the two fit parameters. Each fit has $(6 - 2)$ degrees of freedom. The shape parameter is m_{pole} for the simple pole parameterization and α for the modified pole parameterization.

	Simple Pole	Modified Pole
$f^+(0) V_{cd} $	$0.086 \pm 0.005 \pm 0.001$	$0.086 \pm 0.005 \pm 0.001$
shape parameter	$1.87 \pm 0.24 \pm 0.00$	$0.21 \pm 0.44 \pm 0.05$
ρ	0.75	-0.80
χ^2	2.5	2.5

-
- [1] M. Kobayashi and T. Maskawa, *Theor. Phys.* **49**, 652 (1973); N. Cabibbo, *Phys. Rev. Lett.* **10**, 531 (1963).
 - [2] D. Scora and N. Isgur, *Phys. Rev. D* **52**, 2783 (1995).
 - [3] T. Feldmann, P. Kroll and B. Stech, *Phys. Rev. D* **58**, 114006 (1998).
 - [4] S. Bianco, F. Fabbri, D. Benson, and I. Bigi, *Riv. Nuovo Cim.* **26N7**, 1-200 (2003).
 - [5] Y. Kubota *et al.*, *Nucl. Instrum. Meth. Phys. Res., Sect. A* **320**, 66 (1992); D. Peterson *et al.*, *Nucl. Instrum. Meth. Phys. Res., Sect. A* **478**, 142 (2002); M. Artuso *et al.*, *Nucl. Instrum. Meth. Phys. Res., Sect. A* **554**, 147 (2005).
 - [6] R. E. Mitchell *et al.* (CLEO Collaboration), *Phys. Rev. Lett.* **102**, 081801 (2009).
 - [7] D. Besson *et al.*, (CLEO Collaboration), *Phys. Rev. D* **80**, 032005 (2009).
 - [8] D. M. Asner *et al.* (CLEO Collaboration), *Phys. Rev. D* **81** (2010) 052007.
 - [9] S. Dobbs *et al.* (CLEO Collaboration), *Phys. Rev. D* **76**, 112001 (2007).
 - [10] C. Amsler *et al.*, (Particle Data Group), *Review of Particle Physics*, *Phys. Lett. B* **667**, 1 (2008).
 - [11] R. Gray, Ph.D. thesis, Cornell University, 2008: <http://hdl.handle.net/1813/12811>.
 - [12] D. Cronin-Hennessey *et al.*, (CLEO Collaboration), *Phys. Rev. Lett.* **100**, 251802 (2008), and S. Dobbs *et al.*, (CLEO Collaboration), *Phys. Rev. D* **77**, 112005 (2008).
 - [13] R. Brun *et al.*, **GEANT 3.21**, CERN Program Library Long Writeup W5013, unpublished.
 - [14] D. J. Lange, *Nucl. Instrum. Meth. A* **462** (2001) 152.
 - [15] J. Gaiser, Ph.D. thesis, Stanford University, SLAC-255, 1982. T. Skwarnicki, Ph.D thesis, Cracow Institute of Nuclear Physics, DESY-F31-86-02, 1986.
 - [16] R. J. Barlow and C. Beeston, *Comput. Phys. Commun.* **77**, 219-228 (1993).
 - [17] S. Baker and R. D. Cousins, *Nucl. Instrum. Meth.* **221**, 437 (1984).
 - [18] See EPAPS Document No. [number will be inserted by publisher] for covariance matrices in a directly machine readable form, as well as for alternate $f_+(q^2)$ fitting results. For more information on EPAPS, see <http://www.aip.org/pubservs/epaps.html>.
 - [19] T. Becher and R.J. Hill, *Phys. Lett. B* **633**, 61 (2006).
 - [20] R. J. Hill, *The Proceedings of 4th Flavor Physics and CP Violation Conference (FPCP 2006)*, Vancouver, BC, Canada, 9-12 Apr 2006, pp. 27. *The Proceedings of International Workshop on Charm Physics (Charm 2007)*, Ithaca, NY, 5-8 Aug 2007, p. 22.
 - [21] S. Fajfer and J. Kamenik, *Phys. Rev. D* **71**, 014020 (2005).
 - [22] D. Becirevic and A.B. Kaidelov. *Phys. Lett., B* **478**, 417 (2000).