

This is the accepted manuscript made available via CHORUS. The article has been published as:

Effects of nuclear absorption on the Λ/\bar{p} ratio in relativistic heavy-ion collisions

Fuqiang Wang, Marlene Nahrgang, and Marcus Bleicher

Phys. Rev. C **85**, 031902 — Published 13 March 2012

DOI: [10.1103/PhysRevC.85.031902](https://doi.org/10.1103/PhysRevC.85.031902)

Nuclear absorption effects on $\bar{\Lambda}/\bar{p}$ ratio in heavy ion collisions

Fuqiang Wang,¹ Marlene Nahrgang,² and Marcus Bleicher²

¹*Department of Physics, Purdue University, 525 Northwestern Avenue, West Lafayette, Indiana 47907, USA*

²*Frankfurt Institute for Advanced Studies (FIAS),*

Johann Wolfgang Goethe Universitaet, Frankfurt am Main, Germany

An enhanced $\bar{\Lambda}/\bar{p}$ ratio in heavy-ion relative to $p + p$ collisions has been proposed as one of the signatures for the Quark-Gluon Plasma (QGP) formation. A significantly large $(\bar{\Lambda} + \bar{\Sigma}^0 + 1.1\bar{\Sigma}^-)/\bar{p}$ ratio of 3.5 has been observed in the mid-rapidity and low transverse momentum region in central Au+Au collisions at the nucleon-nucleon center-of-mass energy of $\sqrt{s_{NN}} = 4.9$ GeV at the Alternating Gradient Synchrotron (AGS). This is an order of magnitude larger than the values in peripheral Au+Au collisions and $p + p$ collisions at the corresponding energy. By using the Ultra-relativistic Quantum Molecular Dynamics (UrQMD) transport model, we demonstrate that the observed large ratio can be explained by strong absorption of \bar{p} 's ($\sim 99.9\%$) and $\bar{\Lambda}$'s ($\sim 99\%$) in dense nuclear matter created in central collisions. We find within the model that the initial $\bar{\Lambda}/\bar{p}$ ratio, mainly from string fragmentation, does not depend on the collision centrality, and is consistent with that observed in $p + p$ collisions. This suggests that the observed large $(\bar{\Lambda} + \bar{\Sigma}^0 + 1.1\bar{\Sigma}^-)/\bar{p}$ ratio at the AGS does not necessarily imply the formation of the QGP. We further study the excitation function of the ratio in UrQMD, which may help in the search and study of the QGP.

PACS numbers: 25.75.-q, 25.75.Dw

Strangeness production has been extensively studied in heavy-ion collisions because enhanced strangeness production may signal the formation of Quark-Gluon Plasma (QGP) [1–3]. This is due to that strangeness ($s\bar{s}$) production threshold is significantly lower in a QGP than in a hadronic gas in which a $s\bar{s}$ pair has to be produced by a pair of strange hadrons. Strangeness enhancement is often studied by charged kaon production rate and the kaon to pion yield ratio (K/π). All experimental results showed an unambiguous enhancement in kaon production rate and K/π ratio in heavy ion collisions with respect to elementary $p + p$ collisions [4–8]. However, the enhancement results can be also explained by particle rescattering as implemented in many hadronic transport models [9].

At AGS energies, the collision zone created in central heavy ion collisions is baryon dense [10–12]. In a QGP with high baryon density, production of light antiquarks (\bar{u}, \bar{d}) should be suppressed, hence the ratio of anti-lambda to antiproton yields ($\bar{\Lambda}/\bar{p}$) should exhibit a larger value of enhancement than the K/π ratio does [2, 13, 14]. This is because $\bar{\Lambda}/\bar{p}$ gets enhancement not only from enhanced strange antiquark production but also from the suppressed \bar{u} production.

The E864 Collaboration at the AGS has deduced a $(\bar{\Lambda} + \bar{\Sigma}^0 + 1.1\bar{\Sigma}^-)/\bar{p}$ ratio in Au+Au collisions at the nucleon-nucleon center-of-mass (c.m.s.) energy of $\sqrt{s_{NN}} = 4.9$ GeV. They deduced the ratio at mid-rapidity and almost zero transverse momentum (p_T) by contributing the discrepancy between their \bar{p} measurement [15, 16] and that from AGS/E878 [17, 18] entirely to the different acceptances of the two experiments for \bar{p} 's from $\bar{\Lambda}$ decays [15, 16]. The deduced $(\bar{\Lambda} + \bar{\Sigma}^0 + 1.1\bar{\Sigma}^-)/\bar{p}$ value has a strong dependence on the collision centrality. In peripheral collisions, it is consistent with $p + p$ results (~ 0.2) at similar energies [19, 20]. In the most 10%

central collisions, the $(\bar{\Lambda} + \bar{\Sigma}^0 + 1.1\bar{\Sigma}^-)/\bar{p}$ ratio reaches a most probable value of 3.5, which is over an order of magnitude larger than those in peripheral collisions and in $p + p$ collisions. The E917 Collaboration has made direct measurements of \bar{p} and $\bar{\Lambda} + \bar{\Sigma}^0$ yields at mid-rapidity and integrated over p_T in central and peripheral collisions [21]. The ratios of $(\bar{\Lambda} + \bar{\Sigma}^0)/\bar{p}$, given the large error bar, are consistent with E864. These results are intriguing because they may point to possible QGP formation at the AGS.

There are at least two physical origins for the large $(\bar{\Lambda} + \bar{\Sigma}^0 + 1.1\bar{\Sigma}^-)/\bar{p}$ ratio: (1) an enhanced $\bar{\Lambda}/\bar{p}$ (and/or $\bar{\Sigma}^{0,-}/\bar{p}$) ratio at the initial production stage of the antibaryons; and (2) a strong absorption of \bar{p} 's and a less strong absorption of $\bar{\Lambda}$'s and $\bar{\Sigma}$'s in nuclear matter produced in heavy ion collisions. An enhanced $\bar{\Lambda}/\bar{p}$ ratio at the initial production stage would be an evidence for QGP formation. In order to obtain the $\bar{\Lambda}/\bar{p}$ ratio at the initial stage, one has to postulate from measurements at the final freeze-out stage including the nuclear absorption effects. To this end, we use the Ultra-relativistic Quantum Molecular Dynamics (UrQMD) model [22] to simulate Au+Au collisions at $\sqrt{s_{NN}} = 4.9$ GeV and record the initial production abundances of antibaryons and high mass antibaryon resonances as well as the final freeze-out abundances. We chose UrQMD because, as we discuss later, (1) it has been reasonably successful in describing many of the experimental results on hadron spectra, as well as the average baryon density and the baryon emitting source size which are the essential ingredients for nuclear absorption, and (2) it does not have a QGP state or mechanisms mimicing a QGP state. Our strategy is then to compare the final freeze-out $(\bar{\Lambda} + \bar{\Sigma}^0 + 1.1\bar{\Sigma}^-)/\bar{p}$ ratio to data and use the initial $\bar{\Lambda}/\bar{p}$ information from UrQMD to conjecture what the data might be telling us. We shall demonstrate that the observed large $(\bar{\Lambda} + \bar{\Sigma}^0 + 1.1\bar{\Sigma}^-)/\bar{p}$

is consistent with strong annihilation of $\bar{\Lambda}$'s and \bar{p} 's in the nuclear medium created in Au+Au collisions. Therefore, the data does not lead to a conclusion that QGP is formed.

The UrQMD model has been applied successfully to explore heavy ion reactions from AGS energies ($E_{\text{lab}} = 1 - 10$ AGeV) up to the full CERN-SPS energy ($E_{\text{lab}} = 200$ AGeV). This includes detailed studies of thermalization [23], particle abundancies and spectra [24, 25], strangeness production [26], photonic and leptonic probes [27, 28], J/Ψ 's [29] and event-by-event fluctuations [30, 31].

UrQMD is a microscopic transport approach based on the covariant propagation of constituent quarks and diquarks accompanied by mesonic and baryonic degrees of freedom. It simulates multiple interactions of ingoing and newly produced particles, the excitation and fragmentation of color strings and the formation and decay of hadronic resonances. The leading hadrons of the fragmenting strings contain the valence-quarks of the original excited hadron. In UrQMD they are allowed to interact even during their formation time, with a reduced cross-section defined by the additive quark model, thus accounting for the original valence quarks contained in that hadron [22].

Within the model, antibaryons are produced through string fragmentation. The Field-Feynman fragmentation mechanism [32] which allows the independent string decay from both ends of the string is used in the UrQMD model [22]. The string break-up is treated iteratively: String \rightarrow hadron + smaller string. The conservation laws are fulfilled. The essential part of this mechanism is the fragmentation function which yields the probability distribution $p(z_{\text{fraction}}^{\pm})$. This function regulates the fraction of energy and momentum given to the produced hadron in the stochastic fragmentation of the color string. For newly produced particles the Field-Feynman function [32]:

$$p(z_{\text{fraction}}^{\pm}) = \text{constant} \times (1 - z_{\text{fraction}}^{\pm})^2, \quad (1)$$

is used. $P(z)$ drops rapidly with increasing z . Therefore, the longitudinal momenta of the produced antibaryons are small; they are mostly produced in the central rapidity region with high baryon densities [33].

At AGS energies, antibaryon production is very rare. In order to increase statistics, we modified the string fragmentation routine in such a way that every string fragmenting process is repeated to a maximum of 1000 times or until at least one antibaryon or antibaryon resonance is produced. This drastically increased the absolute abundance of antibaryons, but does not alter the relative abundance among antibaryons.

Once produced, an antibaryon may or may not annihilate with baryons in the collision zone. The $\bar{p}p$ annihilation cross-section is well measured. Figure 1 depicts the annihilation cross-sections together with the elastic and total cross-sections [34]. In this study, the $\bar{p}p$ annihilation

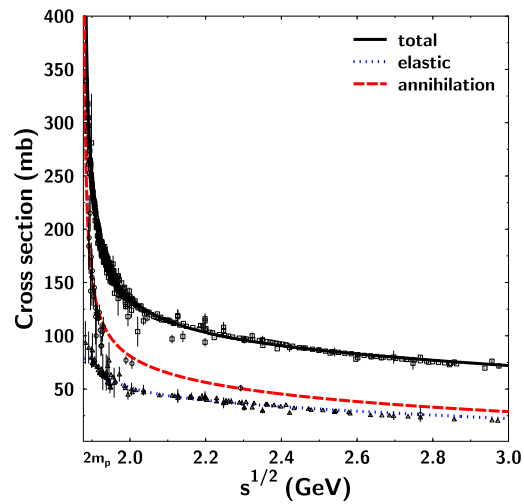


FIG. 1: Parameterization (dashed curve) to measured $\bar{p}p$ annihilation cross-section (open circles) along with those of elastic and total cross-sections. The parameterization is used in UrQMD model. $\bar{\Lambda}p$ annihilation cross-section used in the model is deduced from that of $\bar{p}p$ by the Additive Quark Model.

cross-section is given by

$$\sigma_{\bar{p}p}^{\text{annih}}(\sqrt{s}) = 1.2 \frac{\sigma_{\bar{p}p}^{\text{total}}(\sqrt{s})}{\sqrt{s}}, \quad (2)$$

where \sqrt{s} is in GeV. The total $\bar{p}p$ cross-section is taken from the CERN-HERA parametrization [34] (shown in Fig. 1). The other antibaryon-baryon annihilation cross-sections are, however, not well measured. UrQMD applies a correction factor, given by the Additive Quark Model for these annihilation cross-sections [33]:

$$\frac{\sigma_{\bar{B}B}(\sqrt{s})}{\sigma_{\bar{p}p}(\sqrt{s})} = \left(1 - 0.4 \frac{s_{\bar{B}}}{3}\right) \left(1 - 0.4 \frac{s_B}{3}\right). \quad (3)$$

Here $s_{\bar{B}}$ is the strangeness number of the antibaryon and the baryon, respectively. There is a reduction of 13% due to each strange or anti-strange quark. For instance, the $\bar{\Lambda}p$ annihilation cross-section is

$$\sigma_{\bar{\Lambda}p}(\sqrt{s}) = 0.87 \sigma_{\bar{p}p}(\sqrt{s}). \quad (4)$$

Note that the relationship in Eq. (4) is for the same c.m.s. energy \sqrt{s} of the $\bar{\Lambda}p$ and $\bar{p}p$ systems. Generally, the $\bar{\Lambda}p$ c.m.s. energy is larger than that of $\bar{p}p$ in heavy ion collisions, so the reduction factor is lower than 0.87. The average c.m.s. energy square of a pair of particles in a chaotic system is approximately $s \approx m_1^2 + m_2^2 + 2E_1E_2$, where m_i and E_i are the rest mass and total energy of the particles. The transverse distributions of \bar{p} and $\bar{\Lambda}$ have been measured at rapidity about 1.2 [21, 35].

Taken the mid-rapidity transverse distributions to be similar, the average energies of the \bar{p} and $\bar{\Lambda}$ at mid-rapidity are roughly 1.18 GeV and 1.42 GeV, respectively. The c.m.s. energies of $\bar{p}p$ and $\bar{\Lambda}p$ pairs are therefore 2.13 GeV and 2.34 GeV, respectively. This difference in \sqrt{s} introduces an additional reduction of the $\bar{\Lambda}p$ annihilation cross-section by approximate 23% as opposed to the $\bar{p}p$ annihilation cross-section. Therefore, the effective relationship between the $\bar{p}p$ and $\bar{\Lambda}p$ annihilation cross-sections at the AGS is

$$\langle\sigma_{\bar{\Lambda}p}\rangle \approx 0.67\langle\sigma_{\bar{p}p}\rangle. \quad (5)$$

Figure 2 gives an idea about the magnitude of the absorption effect in Au+Au collisions by plotting the ratio of freeze-out $\bar{\Lambda}$ (or \bar{p}) over that at the initial production stage. The ratio can be viewed as the “survival probability” of $\bar{\Lambda}$ (or \bar{p}) from initial production to the final freeze-out. The ratio is higher than one in forward and backward rapidities because the final dN/dy distributions can be broader than the initial ones. The left upper plot shows the “survival probability” as a function of rapidity, and the left lower plot shows that as a function of p_T for central Au+Au collisions. It is clearly seen that the largest absorption is in the mid-rapidity and low p_T region. The right plot shows the “survival probabilities” of mid-rapidity ($|y| < 0.4$) and low p_T ($p_T < 0.3$ GeV/c) $\bar{\Lambda}$'s and \bar{p} 's in solid symbols and integrated over whole phase-space in open symbols, as a function of impact parameter b in Au+Au collisions. As seen from the plot, about 99.9% and 99% of the mid-rapidity and low p_T \bar{p} 's and $\bar{\Lambda}$'s produced in central Au+Au collisions are annihilated. In other words, only 1 out of 1000 \bar{p} 's and 1 out of 100 $\bar{\Lambda}$'s in this kinematic region survive to freeze-out.

On the other hand, if all the $\bar{\Lambda}$'s and \bar{p} 's are counted, then the “survival probabilities” are much higher, and are roughly constant over a wide range of impact parameter in central collisions. However, this has implications on the interpretations of the measured absolute \bar{p} yields. The measured yields (within a fixed rapidity window) has a less than linear increase with the total number of participants in Au+Au collisions [35]. The power factor of the increase is 0.74. If we take into account the absorption effect shown in the open symbols in Fig. 2(c), then the restored initially produced \bar{p} 's would have a stronger than linear increase with the total number of participants. The power factor would be about 1.46.

Now back to Fig. 2. In the simple picture of a sphere of baryons with a uniform density ρ and radius R , the survival probability of an antibaryon produced at center is

$$P_{\text{surv}} = \exp(-\sigma\rho L), \quad (6)$$

where σ is the annihilation cross-section. By using the factor 0.67 from Eq. (5) as our power factor, we have

$$P_{\bar{\Lambda},\text{surv}} = P_{\bar{p},\text{surv}}^{0.67}, \quad (7)$$

and obtain the dashed curves in Fig. 2 given the \bar{p} data points. We find good agreement with the calculated $\bar{\Lambda}$

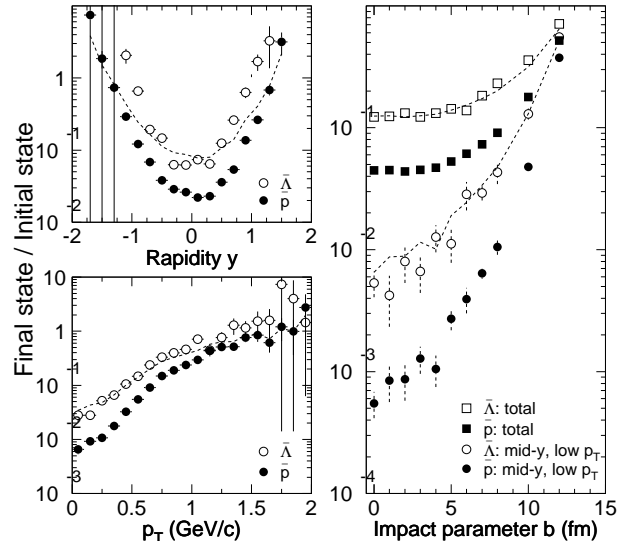


FIG. 2: The ratio of number of $\bar{\Lambda}$'s (open symbols) and \bar{p} 's (solid symbols) at final freeze-out over that at initial string fragmentation stage, calculated by UrQMD for central ($b < 1$ fm) Au+Au collisions at $\sqrt{s_{NN}} = 4.9$ GeV, as a function of (a) rapidity but integrated over p_T , and (b) p_T but integrated over rapidity, and for all (minimum bias) collisions, as a function of (c) impact parameter b for the mid-rapidity ($|y| < 0.4$) and low p_T ($p_T < 0.3$ GeV/c) region (circles) as well as for integrated over whole phase-space (squares). At AGS energies, antibaryons can be produced only at the very early time from string fragmentation, and are then annihilated by baryons at later times. However, the ratio can be larger than one because the final freeze-out rapidity and/or p_T distribution can be broader than the initial distributions. With this caution, the ratio may be viewed as the “survival probability” of $\bar{\Lambda}$ and \bar{p} through the nuclear matter created in the collisions. The dashed curves indicate a simple optical model prediction of the $\bar{\Lambda}$ survival probability using the \bar{p} result and the different annihilation cross-sections of $\bar{\Lambda}$ and \bar{p} with nucleons. See text.

survival probability except the forward and backward rapidity regions.

Figure 3 shows the freeze-out ratio of $(\bar{\Lambda} + \bar{\Sigma}^0 + 1.1\bar{\Sigma}^-)/\bar{p}$ at mid-rapidity ($|y| < 0.4$) and low p_T ($p_T < 0.3$ GeV/c) in Au+Au collisions at AGS energy as a function of the collision impact parameter b . The experimentally deduced ratio is reproduced from Ref. [16] with b values obtained from the centrality bins. The UrQMD ratio is in a good agreement with the data. The $(\bar{\Lambda} + \bar{\Sigma}^0 + 1.1\bar{\Sigma}^-)/\bar{p}$ ratio of the total particle yields are also shown. It is clear that the large ratio in the mid-rapidity and low p_T region in central collisions is largely due to the kinematic cut. Note that the total yield $(\bar{\Lambda} + \bar{\Sigma}^0 + 1.1\bar{\Sigma}^-)/\bar{p}$ ratio in $p + p$ interactions as calculated by UrQMD is in a good agreement with the trend from the heavy ion results.

As UrQMD successfully describes the data, it is interesting to examine the ratio at the initial production stage.

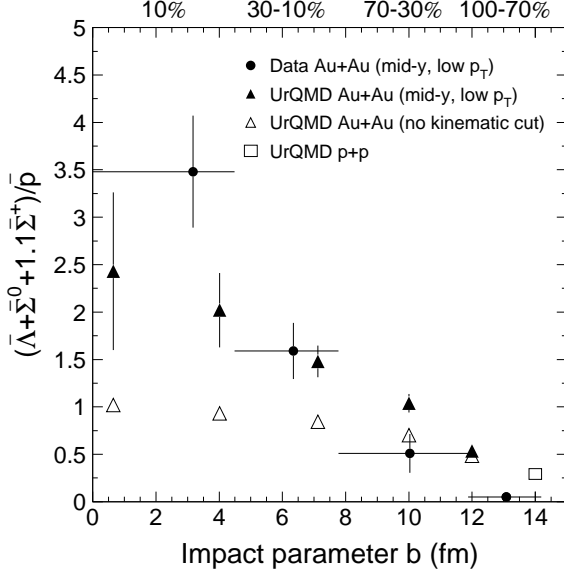


FIG. 3: UrQMD calculation of the freeze-out $(\bar{\Lambda} + \bar{\Sigma}^0 + 1.1\bar{\Sigma}^-)/\bar{p}$ ratio at mid-rapidity ($|y| < 0.4$) and low p_T ($p_T < 0.3$ GeV/c) as a function of impact parameter b (filled triangles) in Au+Au collisions at $\sqrt{s_{NN}} = 4.9$ GeV, compared to experimental results in similar kinematic region (filled circles). Note that UrQMD can reasonably reproduce the data. The UrQMD total yield $(\bar{\Lambda} + \bar{\Sigma}^0 + 1.1\bar{\Sigma}^-)/\bar{p}$ ratio (no kinematic cut) is shown in open triangles. The UrQMD total yield $(\bar{\Lambda} + \bar{\Sigma}^0 + 1.1\bar{\Sigma}^-)/\bar{p}$ ratio in $p + p$ collisions at $\sqrt{s} = 4.9$ GeV is indicated by the box drawn at $b = 14$ fm.

Since high mass antibaryon resonances are present at the initial stage, it is important to correct for the feeddown contributions of these resonances to \bar{p} 's, $\bar{\Lambda}$'s, and $\bar{\Sigma}$'s. We find that the initial ratios of $(\bar{\Lambda} + \bar{\Sigma}^0 + 1.1\bar{\Sigma}^-)/\bar{p} \approx 0.46$ and $\bar{\Lambda}/\bar{p} \approx 0.14$ are below unity and are roughly independent of centrality. The initial $\bar{\Lambda}/\bar{p}$ ratio is consistent with that calculated in isospin averaged nucleon-nucleon collisions. The centrality independence can be readily understood because string fragmentation function does not know about the centrality of the collision and there are no other antibaryon production mechanisms in UrQMD that are centrality-dependent (e.g. due to QGP production).

As UrQMD well reproduces the freeze-out values for the $(\bar{\Lambda} + \bar{\Sigma}^0 + 1.1\bar{\Sigma}^-)/\bar{p}$ ratio, it is reasonable to suggest that the data indicates no large ratio of $\bar{\Lambda}/\bar{p}$ at the initial stage, therefore does not imply QGP formation.

The $(\bar{\Lambda} + \bar{\Sigma}^0)/\bar{p}$ ratio has been also measured in heavy ion collisions at the SPS. The data show a decrease of the ratio from central to peripheral collisions [37]. The decrease was also observed in UrQMD where the $\bar{\Lambda}/\bar{p}$ ratio drops rapidly with increasing b from 1.3 to 0.5 [36]. This suggests an interplay between particle production and subsequent annihilation also at the SPS energies. In pe-

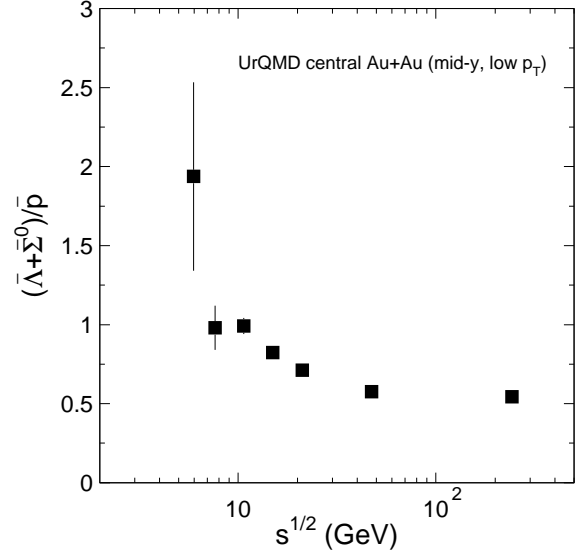


FIG. 4: The excitation function of the $(\bar{\Lambda} + \bar{\Sigma}^0)/\bar{p}$ ratio from UrQMD in the AGS, SPS and RHIC energy range. The UrQMD calculations were done for $|y| < 0.4$ and $p_T < 0.3$ GeV/c in central Au+Au collisions ($b < 1$ fm).

ripheral (large b) collisions the $\bar{\Lambda}$ production is basically the same as in $p + p$ reactions. $\bar{\Lambda}$'s and \bar{p} 's are produced via the fragmentation of color flux tubes (strings). The production of (anti-)strange quarks in the color field is suppressed due to the mass difference between strange and up/down quarks. This results in a suppression of $\bar{\Lambda}$ over \bar{p} by a factor of 2 ($\bar{\Lambda}/\bar{p} \approx 0.3 - 0.5$ in $p + p$).

The $(\bar{\Lambda} + \bar{\Sigma}^0)/\bar{p}$ ratio in high energy heavy-ion collisions at RHIC was measured to be significantly smaller than that at the AGS and SPS energies [38, 39]. This is an experimental demonstration of the importance of the net-baryon density on the $(\bar{\Lambda} + \bar{\Sigma}^0)/\bar{p}$ ratio. At the top RHIC energy, the net-baryon density is small at mid-rapidity [40, 41], resulting in an insignificant effect on the $(\bar{\Lambda} + \bar{\Sigma}^0)/\bar{p}$ ratio. The $(\bar{\Lambda} + \bar{\Sigma}^0)/\bar{p}$ ratio measured at RHIC, therefore, reflects more truly the initial production stage. This also demonstrates that a mere large $(\bar{\Lambda} + \bar{\Sigma}^0)/\bar{p}$ ratio is by no means a signature of the QGP formation, as the QGP formation is much more likely at RHIC than at the AGS. One has to take into account the effect of antibaryon absorption before connecting a large $(\bar{\Lambda} + \bar{\Sigma}^0)/\bar{p}$ ratio to the QGP formation.

In Fig. 4 we show the $(\bar{\Lambda} + \bar{\Sigma}^0)/\bar{p}$ ratio from UrQMD as a function of the collision energy $\sqrt{s_{NN}}$. Here we have kept the same parameters as for the previous AGS analysis for consistency, i.e. a cut on mid-rapidity and low p_T and the same centrality. The ratio is found to decrease with $\sqrt{s_{NN}}$ because of the decreasing net-baryon density with increasing collision energy.

In conclusions, a large $\bar{\Lambda}/\bar{p}$ ratio is observed in central Au+Au collisions at the AGS. A strong increase of the $\bar{\Lambda}/\bar{p}$ ratio from peripheral to central collisions is indicated from the experimental data. The hadronic transport model, UrQMD, can satisfactorily describe the large ratio in central collisions and the centrality dependence of the ratio. According to the model, the experimentally deduced large ratio of $(\bar{\Lambda} + \bar{\Sigma}^0 + 1.1\bar{\Sigma}^-)/\bar{p}$ in the mid-rapidity and low p_T region is mainly due to the strong and different absorption of these antibaryons. The measured large $\bar{\Lambda}/\bar{p}$ ratio in itself is by no means a signature of the QGP formation. An increase of the $\bar{\Lambda}/\bar{p}$ ratio from peripheral to central collisions was also observed at the

SPS, but not as large as that at the AGS. The $\bar{\Lambda}/\bar{p}$ ratio in central heavy-ion collisions was found to steadily decrease with increasing collision energy from the AGS, SPS to RHIC. An excitation function measurement of the $\bar{\Lambda}/\bar{p}$ ratio, especially the energy region from SPS to the top RHIC energy, will be valuable. This is presently undertaken by the beam energy scan at RHIC.

This work is partially supported by the U.S. Department of Energy under Grant DE-FG02-88ER40412 and the RFBR-CNRS grants No 08-02-92496-NTsNIL_A and No 10-02-93111-NTsNIL_A. We thank Lawrence Berkeley National Laboratory where this work was initiated.

-
- [1] J. Rafelski and B. Müller, Phys. Rev. Lett. **48**, 1066 (1982).
 - [2] J. Rafelski, Phys. Rep. **88**, 331 (1982).
 - [3] R. Koch, B. Müller, and J. Rafelski, Phys. Rep. **142**, 167 (1986).
 - [4] L. Ahle *et al.* (E802 Collaboration), Phys. Rev. C **60**, 044904 (1999).
 - [5] L. Ahle *et al.* (E866 and E917 Collaborations), Phys. Lett. **B476**, 1 (2000).
 - [6] S.V. Afanasiev *et al.* (NA49 Collaboration), Phys. Rev. C **66**, 054902 (2002).
 - [7] H. Bøggild *et al.* (NA44 Collaboration), Phys. Rev. C **59**, 328 (1999).
 - [8] C. Adler *et al.* (STAR Collaboration), Phys. Lett. B **595**, 143 (2004).
 - [9] F. Wang *et al.*, Phys. Rev. C **61**, 064904 (2000).
 - [10] L. Ahle *et al.* (E802 Collaboration), Phys. Rev. C **57**, R466 (1998).
 - [11] H. Appelshäuser *et al.* (NA49 Collaboration), Phys. Rev. Lett. **82**, 2471 (1999).
 - [12] F. Wang and N. Xu, Phys. Rev. C **61**, 021904(R) (2000).
 - [13] K.S. Lee, M.J. Rhoades-Brown, and U. Heinz, Phys. Rev. C **37**, 1452 (1988).
 - [14] C.M. Ko, M. Asakawa, and P. Levai, Phys. Rev. C **46**, 1072 (1992).
 - [15] T.A. Armstrong *et al.* (E864 Collaboration), Phys. Rev. Lett. **79**, 3351 (1997).
 - [16] T.A. Armstrong *et al.* (E864 Collaboration), Phys. Rev. C **59**, 2699 (1999).
 - [17] D. Beavis *et al.* (E878 Collaboration), Phys. Rev. Lett. **75**, 3633 (1995).
 - [18] M.J. Bennett *et al.* (E878 Collaboration), Phys. Rev. C, **56**, 1521 (1997).
 - [19] V. Blobel *et al.*, Nucl. Phys. **B69**, 454 (1974).
 - [20] A.M. Rossi *et al.*, Nucl. Phys. **B84**, 269 (1975).
 - [21] B.B. Back *et al.* (E917 Collaboration), Phys. Rev. Lett. **87**, 242301 (2001).
 - [22] S.A. Bass *et al.*, Prog. Part. Nucl. Phys. **41**, 225 (1998).
 - [23] L.V. Bravina *et al.*, Phys. Lett. **B434**, 379 (1998) and Phys. Rev. C **60**, 024904 (1999).
 - [24] S.A. Bass *et al.*, Phys. Rev. Lett. **81**, 4092 (1998).
 - [25] M. Bleicher *et al.*, Phys. Lett. **B447**, 227 (1999).
 - [26] S. Soff *et al.*, Phys. Lett. **B471**, 89 (1999).
 - [27] C. Spieles *et al.*, Eur. Phys. J. C **5**, 349 (1998).
 - [28] C. Ernst *et al.*, nucl-th/9907118.
 - [29] C. Spieles, Phys. Rev. C **60**, 054901 (1999).
 - [30] M. Bleicher *et al.*, Phys. Lett. **B435**, 9 (1998).
 - [31] M. Bleicher *et al.*, Nucl. Phys. **A638**, 391 (1998).
 - [32] R.D. Field and R.P. Feynman, Nucl. Phys. **B136**, 1 (1978).
 - [33] M. Bleicher *et al.*, J. Phys. G: Nucl. Part. Phys. **25**, 1859 (1999).
 - [34] Particle Data Group, Phys. Rev. D **54** (1996).
 - [35] L. Ahle *et al.* (E802 Collaboration), Phys. Rev. Lett. **81**, 2650 (1998).
 - [36] M. Bleicher *et al.*, Phys. Rev. C **59**, 1844 (1999).
 - [37] C. Alt *et al.* (NA49 Collaboration), Phys. Rev. C **73**, 044910 (2006).
 - [38] C. Adler *et al.* (STAR Collaboration), Phys. Rev. Lett. **89**, 092301 (2002).
 - [39] K. Adcox *et al.* (PHENIX Collaboration), Phys. Rev. Lett. **89**, 092302 (2002).
 - [40] B.I. Abelev *et al.* (STAR Collaboration), Phys. Rev. C **79**, 034909 (2009).
 - [41] J. Adams *et al.* (STAR Collaboration), Phys. Rev. Lett. **92**, 112301 (2004).