



This is the accepted manuscript made available via CHORUS. The article has been published as:

Unitary-projective entanglement dynamics

Amos Chan, Rahul M. Nandkishore, Michael Pretko, and Graeme Smith

Phys. Rev. B **99**, 224307 — Published 24 June 2019

DOI: 10.1103/PhysRevB.99.224307

Unitary-projective entanglement dynamics

Amos Chan, Rahul M. Nandkishore, Michael Pretko, and Graeme Smith, Theoretical Physics, Oxford University, 1 Keble Road, Oxford OX1 3NP, United Kingdom Department of Physics and Center for Theory of Quantum Matter,

University of Colorado, Boulder, CO 80309

3 JILA, University of Colorado/NIST, Boulder, CO 80309

(Dated: June 10, 2019)

Starting from a state of low quantum entanglement, local unitary time evolution increases the entanglement of a quantum many-body system. In contrast, local projective measurements disentangle degrees of freedom and decrease entanglement. We study the interplay of these competing tendencies by considering time evolution combining both unitary and projective dynamics. We begin by constructing a toy model of Bell pair dynamics which demonstrates that measurements can keep a system in a state of low (i.e. area law) entanglement, in contrast with the volume law entanglement produced by generic pure unitary time evolution. While the simplest Bell pair model has area law entanglement for any measurement rate, as seen in certain non-interacting systems, we show that more generic models of entanglement can feature an area-to-volume law transition at a critical value of the measurement rate, in agreement with recent numerical investigations. As a concrete example of these ideas, we analytically investigate Clifford evolution in qubit systems which can exhibit an entanglement transition. We are able to identify stabilizer size distributions characterizing the area law, volume law and critical 'fixed points.' We also discuss a Floquet random unitary circuit, where the answers depend on the order of limits - one order of limits yields area law entanglement for any non-zero measurement rate, whereas a different order of limits allows for an area law - volume law transition. Finally, we provide a rigorous argument that a system subjected to projective measurements can only exhibit a volume law entanglement entropy if it also features a subleading correction term, which provides a universal signature of projective dynamics in the high-entanglement phase.

Note: The results presented here supersede those of all previous versions of this manuscript, which contained some erroneous claims.

CONTENTS

I. Introduction 1 II. Toy Models for Entanglement Dynamics 3 3 A. Bell Pair Model B. Cluster Model 5 III. Clifford Evolution in One Dimension 6 A. Stabilizer Size Distribution 7 B. Quasiparticle Picture and Hydrodynamics 8 9 IV. Floquet Random Unitary Circuit 9 A. Large-q Analysis B. Heuristics for Finite-q11 V. Constraints on Volume-Law Phases 12 A. Constraining strong volume laws 12 B. Logarithmic corrections and phase 14 transitions VI. Conclusions 14 15 Acknowledgments A. Evaluation of $\langle q^{(1-\alpha)S_{\alpha}(t)} \rangle$ in Section IV 15 1. Second Renyi Entropy 15 2. Higher Renyi Entropies 17

B. Multiplicity of Diagrams for Quantum Purity for Small t in Section IV 17

References 18

I. INTRODUCTION

The notion of quantum entanglement is a unifying theme across numerous areas of modern physics, from the study of solid state systems to the study of black holes. In a condensed matter context, entanglement not only provides a window into the study of quantum ground states, but also is an important tool in characterizing the approach to thermal equilibrium (or the lack thereof). For example, the entanglement entropy of a ground state or a many-body localized state usually obeys an area law, $S \sim \ell^{d-1}$, where ℓ is the linear size of the partition. In contrast, the entanglement entropy of a generic thermalizing state at a non-zero temperature is given by a volume law, $S \sim \ell^d$.

While such static entanglement signatures are useful, there is also a great deal of information contained in the dynamics of entanglement. Consider preparing a system in a tensor product state, for example by performing a quantum quench. If the system exhibits many-body localization, then the growth of entanglement will be logarithmic in time, $S \sim \log t$. In contrast, a generic thermalizing system will feature an initially ballistic (i.e. linear)

entanglement growth, eventually approaching a volume law, as expected for a thermal system. Recently, studies have taken place on the growth of quantum entanglement under generic unitary time evolution, demonstrating in detail the linear growth of mean entanglement entropy, as well as determining the form of fluctuations around the mean. Subsequent analyses have studied both entanglement growth and spreading of local operators under random unitary time evolution, both with and without conservation laws. Similar work has also been done in the context of Floquet and Hamiltonian time evolution. $^{8-16}$

But while unitary dynamics generically leads to the growth of entanglement, there is another more drastic type of time evolution which can decrease the entanglement of a quantum system. Under certain conditions, such as interaction with a macroscopic classical object, a quantum mechanical system can rapidly evolve into an eigenstate of a specific operator, such that the resulting time evolution appears to be a non-unitary projection. Such a process is referred to as a projective measurement. When the system is projected into an eigenstate of a local operator, the corresponding local degree of freedom is disentangled from the rest of the system, resulting in a decrease in overall entanglement. In this way, projective measurements can remove some of the entanglement created by more generic unitary time evolution.

Since unitary time evolution and projective measurements have opposite effects on entanglement, it is natural to ask how a physical system behaves when both types of evolution play a prominent role. For example, a system could be subjected to a continuous series of measurements, as can be accomplished with superconducting qubits. 17-19 In such a system with joint unitaryprojective evolution, it is not obvious how the presence of projective measurements modifies the behavior of a purely unitary system. It seems clear that measurement should decrease the steady-state entanglement entropy of the system. But by how much? A priori, one possibility is that measurements might simply decrease the coefficient of the resulting volume law entanglement entropy. In contrast, recent numerical investigations have indicated that a sufficient amount of measurements can limit entanglement entropy to area law scaling, behavior which is normally associated with ground states or many-body localized eigenstates. For example, simulations of free fermion systems subject to continuous monitoring has indicated that an arbitrarily low rate of measurement is sufficient to keep the system in a state of low entanglement.²⁰ A hydrodynamic explanation for this behavior was also advanced.

More recently, multiple groups have investigated more generic unitary-projective time evolution, implemented in the language of quantum circuits.^{21–23} Specifically, one can consider time evolution via a circuit consisting of alternating layers of unitary and projective operators, as depicted in Figure 1. If every site were measured during

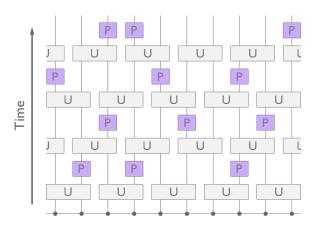


FIG. 1. Unitary-projective time evolution can be modeled via a quantum circuit consisting of alternating layers of unitary and projective operators acting on a set of local degrees of freedom. The grey rectangles represent local unitary operators which generate entanglement between adjacent degrees of freedom, while the purple squares represent local projective measurements which remove entanglement from the system.

each projective step, then the system would be continually reset to a tensor product state and no entanglement would ever be built up. The more interesting scenario is when the local measurements are sparse. Consider projective evolution in which each site has probability fto be measured at each time step. Equivalently, a randomly distributed fraction f of the sites are measured at every step. As $f \to 1$, with every site being constantly measured, it is clear that the effects of projection dominate those of the unitary time evolution, and no significant entanglement should build up. But for $f \ll 1$, there are far more unitary than projective operators in the circuit, indicating that the unitary evolution should proceed largely unaffected by projection, driving the system towards volume law entanglement entropy. Consistent with this expectation, two independent groups have confirmed that such a model exhibits a transition from a high-entanglement volume-law phase at low f to a lowentanglement area-law phase at f close to $1.\overset{\circ}{2}^{1-23}$

In this work, we analytically investigate several models in which the effects of measurements on entanglement can be explicitly studied. We begin in Section II by constructing toy models for entanglement dynamics under unitary-projective evolution. We first consider a simple model of Bell pair dynamics which illustrates how measurements can limit entanglement entropy to area law scaling. The model is simple enough to allow an exact calculation of the dynamics of entanglement entropy. Nevertheless, it captures a crucial piece of physics which determines the interplay between the two types of dynamics: local unitary evolution primarily creates shortrange entanglement, while projective measurements can destroy entanglement on any length scale. The result is that the system is dominated by small Bell pairs, leading to an area law for entanglement entropy. By continually removing long-range entanglement from the system, projective measurements are able to keep the entire system in a state of unusually low entanglement. We also investigate the dynamics of entanglement, finding an overshoot phenomenon, whereby at intermediate times entanglement entropy exceeds its steady state value.

For the simple Bell pair model, area law behavior holds for any finite measurement rate f, as seen in the context of free fermion systems. However, we show that modifications to this model to include more realistic entanglement patterns results in an area-to-volume phase transition at a finite critical measurement rate, consistent with numerics on unitary-projective quantum circuit evolution. Specifically, we construct a model in which clusters of spins are all mutually entangled with each other, instead of the simple two-body entanglement of the Bell pair model. We determine a differential equation governing the size of such clusters, which we find has exponentially decaying solutions (indicating area-law entanglement entropy) only for a critically large measurement rate. For lower measurement rates, the size of such clusters will keep increasing until a volume-law entanglement entropy is reached. This model thereby exhibits a concrete example of an area-to-volume law phase transition.

With these toy models in hand, we move on to test our intuition in more concrete situations with analytically tractable dynamics. First, in Section III, we consider Clifford evolution in a qubit system, in which the unitary layers of the dynamics have random operators drawn only from the set of Clifford gates. While this is not a universal set of gates, Clifford evolution allows for a convenient description of entanglement spreading in terms of an effective hydrodynamics. We show that random Clifford evolution exhibits an area-to-volume law transition at a finite critical measurement rate. This transition can be characterized in terms of the size of stabilizer generators, which are relatively small for high measurement rates, then jump to the size of the system at low measurement rates. We derive a differential equation governing the stabilizer size distribution. This differential equation predicts the existence of both areaand volume-law phases, as well as a critical point with a logarithmic area-law violation. We also propose a hydrodynamic description for entanglement growth within the area-law phase.

In Section IV, we investigate another type of analytically tractable model in the form of Floquet random unitary circuits^{8–10} with large on-site Hilbert space dimension. In this circuit, the Renyi- α entropies for $\alpha \geq 2$ can be mapped to an emergent statistical mechanics problem, which amount to enumerating minimal-length domain wall diagrams. The longer the lengths of the domain walls in these diagrams are, the higher the averaged entanglement entropy of these circuits will be. In the regime at infinite q and finite but arbitrarily large L, an area-law saturation of higher Renyi entropies results from the fact that projective measurements can provide effectively L "free" segments of domain walls, along which no amount of entanglement entropy is as-

sociated. This indicates an area-law phase for any finite measurement rate, consistent with the Bell pair model. However, the conclusions are sensitive to the order of limits, and a different order of limits may allow for an area-to-volume law transition at a finite critical measurement rate.

In Section V, we present certain general arguments constraining the form of entanglement entropy in the presence of measurements. We find that, while an area law entanglement entropy can exist without any special extra structure, a volume law entanglement entropy can only exist in the presence of a subleading correction. While the results in this section are all for Von Neumann entropy, Renyi entropies S_n with n>1 are all upper bounded by Von Neumann entropy, so these results serve as useful upper bounds on all higher Renyi entropies.

Finally, in Section VI, we summarize our results and outline certain future directions of investigation opened by our work.

Note: A previous version of this manuscript made the erroneous claim that area-law entanglement entropy was generically present for any nonzero measurement rate. This is true in some models (which constitute a particular universality class) but is not true for all models. This mistake has been corrected in the more detailed analysis of the present version, the results of which supersede all previous versions.

II. TOY MODELS FOR ENTANGLEMENT DYNAMICS

A. Bell Pair Model

In order to build intuition for unitary-projective dynamics, it is useful to construct a toy model which captures some of the important physical features. To this end, we first focus on a particularly simple form of entanglement. We consider states which can be fully described in terms of Bell pairs, i.e. maximally entangled two qubit states, such as a spin singlet. In other words, we study a system of qubits in which each qubit is either maximally entangled with another qubit or is completely disentangled from the system (see Figure 2). For such a system, we can easily obtain the entanglement entropy by counting the number of Bell pairs which are cut by a given partition. While such Bell pair configurations are a restricted class of states, this model will provide important intuition as to how measurements can restrict entanglement entropy to area law scaling. All Renyi entropies are equal for this model.

To build unitary-projective dynamics into the toy model, we must consider the effects of both types of operators on Bell pairs. We first consider applying a layer of local unitary operators, as in Figure 1. Such a layer of operators will result in entanglement between neighboring qubits which were previously disentangled

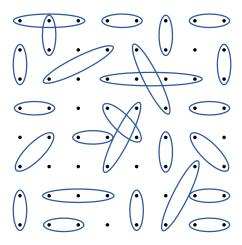


FIG. 2. We study a qubit system in which each qubit either forms a maximally entangled Bell pair with another qubit (represented by an oval) or is completely disentangled from the rest of the system.

from the rest of the system. Consistent with the restrictions of our toy model, we take this entanglement to be maximal. In other words, local unitary operators can generate Bell pairs between previously unentangled neighboring qubits. When a unitary operator acts on a qubit which was already in a Bell pair, it can move one end of the Bell pair to an adjacent site, which may cause the Bell pair to grow or shrink in size. Bell pairs can move through one another. Starting from a state with mostly small Bell pairs (i.e. a state of low entanglement), generic local unitary time evolution will cause Bell pairs to increase in size, leading to the growth of entanglement for generic spatial partitions.

While local unitary operations tend to increase entanglement, via creating small Bell pairs which subsequently grow in size, the projective portion of the time evolution has a radically different effect. Performing a projective measurement on a qubit has the effect of disentangling it from the rest of the system. If that qubit happened to be in a Bell pair with another qubit, that Bell pair is destroyed by the measurement. Notably, this mechanism for Bell pair destruction is equally effective for Bell pairs of any size, since a local measurement on either qubit is sufficient to destroy a Bell pair, regardless of the distance to the other qubit. The model thereby captures the expected interplay between unitary and projective dynamics: creation of short-range entanglement (and its subsequent growth) by unitary operators, coupled with removal of entanglement at all length scales by projective measurements.

Combining these two types of physical processes, we can now very easily write down a set of equations governing the time evolution of the distribution P(x) on the spatial size x of Bell pairs. This will allow us to describe the entanglement of the system in terms of classical differential equations for P(x), with all the quantum mechanical aspects abstracted into the Bell pair descrip-

tion of the wavefunction. At each time step, the local unitaries cause a given Bell pair to either grow (with probability p_g), shrink (with probability p_s), or remain the same size (with probability $(1-p_g-p_s)$). We also take a fraction $0 < \tilde{f} < 1$ of the Bell pairs to be destroyed, *i.e.* be reset to zero size, where $\tilde{f} = 2f - f^2$ is the probability of the Bell pair being measured on at least one of its two sites. Away from x = 0, the time evolution equation for P(x) takes the form:

$$\partial_t P(x) = -P(x) + (1 - \tilde{f}) \left(p_s P(x+1) + p_g P(x-1) + (1 - p_g - p_s) P(x) \right)$$
(1)

where the time step (defined by one layer of unitaries and one layer of projectors) is taken to be 1. The probabilities p_g and p_s will not depend on the rate of external measurement, and therefore have no \tilde{f} dependence. We also neglect any nonlinearities of this equation, such that the probabilities can be taken to be independent of P(x). The probabilities can, however, generically depend on the size x. We can now take the continuum limit of the above time evolution equation to obtain:

$$\partial_t P = -(1 - \tilde{f})\gamma \partial_x P - \tilde{f}P \tag{2}$$

where $\gamma=p_g-p_s$ is the difference in probabilities for growing and shrinking of a Bell pair. The first term on the right, which is the only term present at f=0 (i.e. pure unitary evolution), would lead to uni-directional propagation of waves in the distribution, with the direction of propagation depending on the sign of γ . However, the second term on the right, arising from the projective measurements, causes the distribution to decay, preventing entanglement from propagating very far from x=0. To have a steady state solution, with $\partial_t P(x)=0$, the distribution must satisfy:

$$\partial_x P = -\frac{\tilde{f}}{\gamma(1-\tilde{f})}P\tag{3}$$

If we take γ to be approximately independent of x, then we immediately obtain:

$$P(x) \sim e^{-\lambda x} \tag{4}$$

where $\lambda = \tilde{f}/\gamma(1-\tilde{f})$. Note that we have not needed to make use of the details of what happens to the distribution at x=0, *i.e.* the details of Bell pair creation at small scales, which only serves to determine the behavior near the origin.

We see that the steady state solution of the joint unitary-projective time evolution is dominated by small Bell pairs, such that the system is mostly short-range entangled. This makes intuitive sense, in that long-range entanglement is being constantly removed from the system by projective measurements, while the entanglement

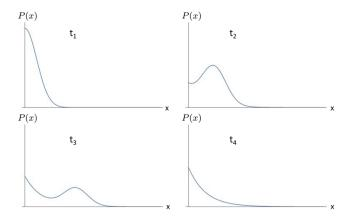


FIG. 3. A schematic representation of P(x) at various times for an initial tensor product state. The evolution is characterized by a ballistically propagating but decaying peak, as well as the development of an exponential distribution near x = 0.

resulting from local unitary evolution is only being created on short scales. We can directly calculate the typical entanglement entropy of the system. For example, consider a one-dimensional system, which we partition into two half-lines. A qubit at a distance x from the cut will contribute one bit $(i.e. \ln 2)$ to the entanglement entropy if it is a member of a Bell pair of size at least x, and if that Bell pair extends in the direction of the cut. Summing contributions from all qubits on one side of the partition, we obtain:

$$S \sim \int_0^\infty dx \int_x^\infty dx' P(x') \sim \text{constant}$$
 (5)

The entanglement entropy is a constant, *i.e.* independent of the system size L, since the exponentially decaying distribution P(x) yields a convergent integral. Since the entanglement entropy is constant, we conclude that the asymptotic state of the unitary-projective evolution obeys an area law, as opposed to the $S \sim L$ behavior of a volume law state. In higher dimensions, we will have the same sort of exponential convergence of the entropy integrals, except with a factor of area arising from integrating over the entire partition. In this way, our Bell pair toy model gives rise to an area law for entanglement entropy in any dimension.

In addition to the steady state, it is also easy to obtain the full time evolution of the Bell pair distribution. The generic solution to Equation 2 takes the form:

$$P(x,t) = e^{-\lambda x}g(x - vt) \tag{6}$$

where $\lambda = \tilde{f}/\gamma(1-\tilde{f})$ and $v = \gamma(1-\tilde{f})$, while the function g is an arbitrary function of x-vt. (This form holds only away from x=0, near which the behavior will be modified in a complicated way in order to preserve the overall normalization of P(x,t). Note also that we should demand that g grow no faster than exponentially, such that P remains normalizable.) The resulting time evolution

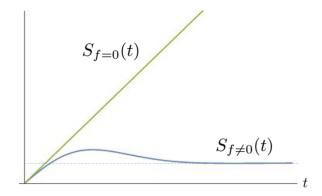


FIG. 4. For a nonzero projection probability f, the entanglement entropy of an initial tensor product state asymptotes to an area law (after an initial overshoot), in contrast with the unitary (f=0) system, in which entanglement continues to grow towards a volume law state. For $f \neq 0$, the initial growth is linear, but with a slope less than that of the pure unitary system.

takes the form of waves which propagate at velocity v, while decaying via the exponential factor $e^{-\lambda x}$. For example, let us consider an initial tensor product state, such that all the weight of P(x,t=0) is concentrated at x=0 and the entanglement entropy is zero. As time evolves, the peak at x=0 propagates to the right at speed v, just as in the case of pure unitary evolution. For short times $(t \ll 1/\lambda v)$, the entanglement entropy will therefore grow linearly, $S \sim v_E t$, with an effective entanglement velocity given by:

$$v_E = \gamma (1 - \tilde{f}) \tag{7}$$

We see that the initial entanglement velocity of this unitary-projective system is smaller than that of a pure unitary system by a factor of (1-f). As time evolves, however, the slowdown of entanglement growth becomes more severe, as the weight in the propagating peak decays exponentially and is transferred back to the origin, as depicted in Figure 3. (In a more generic dynamical model, the peak would begin to broaden as time evolves, though this is unimportant for present purposes.) The contribution to the entanglement entropy from the decaying ballistic peak behaves as $S_{\rm ballistic} \sim t e^{-\lambda v t}$, which has a maximum value around $t_{\rm max} \sim 1/\lambda v$, after which the entanglement entropy decreases to its area law saturation value, set by the exponential distribution near the origin. The schematic behavior of the entanglement entropy as a function of time is depicted in Figure 4.

B. Cluster Model

In the previous subsection, we encountered a toy model for entanglement dynamics under unitaryprojective time evolution which featured area-law entanglement entropy for any nonzero measurement rate. However, the persistence of the area-law down to arbitrarily low measurement rates may be an artifact of the restricted nature of the Bell pair toy model, which captures only a limited set of entanglement patterns. In this subsection, we generalize the previous model to account for slightly more general types of entanglement. Specifically, we allow for larger clusters of mutually entangled spins, instead of the simple two-body entanglement of the Bell pair model. We find that this generalized model features an area-to-volume law transition at a nonzero critical measurement rate. Thus, while the Bell pair model provides a good description of the novel area-law phase, it is not sufficiently powerful to describe the details of the area-to-volume law phase transition.

To construct a more general model of entanglement than the simple Bell pair model, we allow each spin to be entangled with any number of other spins, as opposed to being entangled with only a single other spin. However, starting from a product state, entanglement will still be built up locally. At short times, a given spin will only be significantly entangled with some local cluster of spins. We work in one dimension for simplicity, labeling the size of a cluster of entangled spins as x. Note that a Bell pair of size x is one special example of a cluster of size x, in which only the two end spins are entangled. More generally, however, all spins within a given cluster will be entangled with each other. As in the Bell pair model, we can describe the system by a probability distribution of the size of clusters, P(x).

As with Bell pairs, local unitary evolution will tend to increase typical size of clusters, which grow in a local fashion, spreading ballistically. Also, as before, measurements will tend to decrease the size of clusters. However, whereas measurement on a Bell pair automatically decreases its size from x to 0, measurement on a terminal spin of an entangled cluster can drop the size of the cluster to anywhere between 0 and x. (Note that measurement on the interior of the cluster cannot decrease its size.) For a measurement on a terminal spin to drop the size of a cluster from x to x', all spins between x and x'must be disentangled from the rest of the cluster. The probability of having all spins between x and x' disentangled from the rest of the cluster decays rapidly, as an exponential function of x - x'. As such, we can very simply modify the differential equation governing P(x)as follows:

$$\partial_t P = -(1 - \tilde{f})\gamma \partial_x P - \tilde{f}P + \tilde{f} \int_x^\infty dx' P(x') e^{-\mu(x'-x)}$$
(8)

for some parameter μ , where the final term represents the growth of P(x) due to clusters of size x' dropping to size x.

With this new toy differential equation in hand, we consider its implications for entanglement. Let us first assume, as before, that the steady state distribution is exponentially decaying, $P(x) \sim e^{-\lambda x}$. Plugging in this

ansatz, Equation 8 implies that we must have:

$$\lambda(1-\tilde{f})\gamma - \tilde{f} + \frac{\tilde{f}}{\lambda + \mu} = 0 \tag{9}$$

As $\mu \to \infty$, this reduces to the results of the previously studied Bell pair model, with $\lambda = \tilde{f}/\gamma(1-\tilde{f})$, which is real and positive for any value of \tilde{f} . However, as μ decreases, this equation will eventually cease to have real solutions. Through straightforward algebra, it can be checked that there are only real solutions for λ when the measurement rate satisfies $\tilde{f} > \tilde{f}_c$, where the critical measurement rate is:

$$\tilde{f}_c = \frac{\gamma \mu^2}{2 - 2\sqrt{1 - \mu} - \mu + \gamma \mu^2} \tag{10}$$

For $\tilde{f} > \tilde{f}_c$, we will therefore have only short-range entanglement, resulting in an area law for entanglement entropy. For $\tilde{f} < \tilde{f}_c$, however, an exponential cannot be a steady state solution, but rather will feature a growing entanglement. Similarly, it is easy to show that no power-law decay can provide a steady state solution when $\tilde{f} > \tilde{f}_c$. In this regime, therefore, P(x) will run off towards being close to uniform, thereby resulting in a maximally entangled volume law state. This toy model thus demonstrates that area law behavior need not persist down to arbitrarily low measurement rates, as in the Bell pair model. More generically, a system may exhibit an area-to-volume law transition at a finite critical measurement rate.

We note that the ability of measurements to keep a many-body system in a state of low entanglement is highly reminiscent of the quantum Zeno effect encountered in single-particle physics, as noted in Reference 21. The quantum Zeno effect²⁴ refers to the ability of repeated measurements to keep a particle effectively frozen in some initial state. In the conventional quantum Zeno effect, for a finite rate of measurement, the particle can eventually escape from its initial state via quantum tunneling, albeit at a very long timescale. In the present many-body analysis, there is no indication of any finitetime escape from the "Zeno" area law phase. This is possibly a consequence of the escape time becoming infinite in the thermodynamic limit of many particles. Further analysis of a possible finite-time breakdown of the arealaw phase in finite-size systems is beyond the scope of the present manuscript, but remains an interesting topic of future investigation.

III. CLIFFORD EVOLUTION IN ONE DIMENSION

While the toy models in the previous section are useful for building intuition, it is important to have more concrete models with analytically tractable dynamics in which we can observe the same physics. We now test our intuition in a model of a one-dimensional system evolving

via an almost-random set of unitary gates. Specifically, we consider the unitary operators of the time evolution to be randomly drawn from the set of Clifford gates, a form of dynamics referred to as Clifford evolution. While this is not a universal set of gates, Clifford evolution in one dimension provides certain convenient technical simplifications while still capturing most of the qualitative features of truly random unitary evolution. It also has the virtue that all Renyi entropies behave the same way.

Clifford evolution relies on a simple action of Clifford gates on states labeled in terms of stabilizers, i.e. operators O_i which leave the state invariant, such that $O_i|\psi\rangle \sim |\psi\rangle$. For a one-dimensional system with L sites, L such stabilizers will be necessary to fully label the state. For example, if $|\psi\rangle$ is a tensor product state, then all O_i will be local operators, acting non-identically only on a single site. For an entangled state, the stabilizer operators extend over multiple sites, with the size of stabilizers increasing as the state becomes more entangled. The value of Clifford evolution lies in its simple action on Pauli operators, mapping each Pauli to a product of other Pauli operators. If we begin from a tensor product state labeled by a Pauli stabilizer on each site, then the resulting time evolution is simply described in terms of L Pauli strings. For a given stabilizer state, the entanglement across a cut between A and B is determined as follows. The stabilizer group S for a state on AB can be generated by three subgroups: S_A and S_B consist of stabiilzer elements with support on only A or B, respectively, while S_{AB} contains stabilizers acting on both A and B and accounts for correlations between the systems. A set of generators for S is called minimal if it contains the minimal number of generators acting on both A and B, and the total number of such generators is $|S_{AB}|$ (the size of the minimal generating set of the nonlocal group S_{AB}). The entanglement between A and B is then $|S_{AB}|/2$ (see Ref. 25 for details).

A. Stabilizer Size Distribution

We now consider entanglement growth in a system subject to Clifford evolution, starting from a direct product state, such that all stabilizers are of size 1. Suppose a random Clifford circuit is run on this system for some time O(w), so that the typical weight of a minimal stabilizer generator is $\approx w$. We call its stabilizer group S. The stabilizer generators of S will have support that is spatially localized to a region of width $\sim w$, and their supports will be distributed uniformly in space. What is the effect of a single measurement at site i? Suppose we measure at a fixed site i. Let the probability of a weight w stabilizer be P_w . We want to understand the effect of measurements on the distribution of stabilizers weights. The total number of stabilizers of weight w is $n_w = LP_w$. Typically, these stabilizers are uniformly spread out in the system, and the number of stabilizers of weight w intersecting site i is the density of stabilizers of weight w, multiplied by the weight w, i.e. $n_w w/L = P_w w$. The total number of stabilizers of weight less than w that intersect i is $\sum_{w'=1}^{w} P_{w'} w'$.

Given a stabilizer whose weight intersects site i, the probability that such stabilizer commutes with Z_i is around 1/2. Therefore, the probability that w is the lowest size of stabilizers that anti-commute with the measurement Pauli operator Z_i is:

$$Prob_{lowest}(w) = \frac{1}{2\sum_{w'=1}^{w} P'_{w}w'}$$
 (11)

The measurement update amounts to throwing out the stabilizer with the lowest possible size which anticommutes with Z_i , and multiplying all the other stabilizers commuting with Z_i by the stabilizer we throw away.

Now we want to determine the steady-state distribution of stabilizers subject to unitary-projective evolution. Accounting for the weight-dependent probability of a nontrivial stabilizer being removed by a measurement, we can easily write down a differential equation describing the time evolution of P_w , just as in the Bell pair model. In the continuum limit, the evolution of $P_w(t)$ will be described by:

$$\partial_t P_w(t) = -(1 - \tilde{f})\gamma \partial_w P_w(t) - \tilde{f} P_w(t) \tag{12}$$

where the effective measurement rate \tilde{f} is given by:

$$\tilde{f} = \frac{f}{\exp\left[\int_0^w P_{w'}(t)w'dw'\right]} \tag{13}$$

The steady state solution requires:

$$\partial_w P_w^{(s)} = \frac{-\tilde{f} P_w^{(s)}}{(1 - \tilde{f})\gamma} \tag{14}$$

One simple ansatz for the large w behavior is an exponential distribution $P(w) = \lambda e^{-\lambda w}$ which leads to an area law. Plugging this into Equation 13, we find that the effective measurement rate is given by:

$$\tilde{f} = \frac{f}{\exp(1/\lambda)} \tag{15}$$

where we have dropped a term in the denominator which is exponentially small at large w. Plugging this effective rate into Eq. 14 gives the condition:

$$\lambda = \frac{fe^{-1/\lambda}}{\gamma(1 - fe^{-1/\lambda})}\tag{16}$$

This equation only has solutions for large f, with the critical value f_c given by:

$$f_c = \frac{\lambda^2 e^{1/\lambda}}{\lambda^2 - \lambda + \gamma^{-1}} \tag{17}$$

At smaller f, there is no exponentially decaying solution to the exponential. Instead, let us examine the

large-w ansatz $P_w^{(s)} = Cw^{-2}$. Plugging this form for P_w into Eq. 14, we have:

$$-2Cw^{-3} = \frac{-\gamma'Cw^{-2}}{\exp(C\log(w/a) + a^2)} = -Ce^{-a^2}\gamma'a^Cw^{-(2+C)}$$
(18)

where a is a short-distance cutoff representing the scale at which power-law decay sets in. Note that we have set $(1-\tilde{f})\approx 1$ at large w, since the effective measurement rate now decays as a function of w. It can be easily checked that this form for P_w is a solution to the differential equation when C=1 and $\gamma'a=2$. For this solution, the entanglement entropy behaves as

$$S = \int_0^\infty dw \int_w^\infty dw' P_{w'}^{(s)} \sim \log L \tag{19}$$

which is a log violation of the area law. However, it is easy to see that this log violation represents only a critical point of the Clifford dynamics. If we had chosen $P_w \sim w^{-n}$ for n > 2, then it is easy to check that the Equation 12 implies that the distribution decays until it reaches a short-ranged exponential, corresponding to area-law entanglement entropy. In contrast, if we had tried $P_w \sim w^{-n}$ for n < 2, then the differential equation implies that the distribution will keep increasing until it is almost uniform, corresponding to volume-law entanglement entropy. We therefore see that Clifford dynamics in one dimension possesses two fixed points, corresponding to area-law and volume-law phases, as well as a transition between them at a critical measurement rate f_c . These results are consistent with both our cluster model and also recent numerical work on Clifford circuits. Finally, a distribution of the form $P(\omega) \sim \frac{1}{L}[1 + B \exp(-\omega^2/L)]$ provides an asymptotic 'high entanglement' solution to the steady state equation in the regime $\sqrt{L} < \omega < L$, and provides a partial characterization of the 'volume law' phase. Note that this form of distribution generically produces an entropy equal to an volume law with an additive logarithmic correction.

B. Quasiparticle Picture and Hydrodynamics

The effects of measurement in the context of Clifford evolution can also be understood using a representation in terms of a set of fictitious "particles," as developed in Reference 1, which also allows a slightly more refined analysis. We briefly recap the central idea behind the particle representation of Clifford evolution, referring the reader to Reference 1 for further details.

For many purposes, it is sufficient to only keep track of the endpoints of the stabilizer, which encode information about the length of the Pauli strings. To this level of detail, we can represent a state by a set of fictitious "particles" representing the stabilizer endpoints, as depicted in Figure 5, where blue circles represent right endpoints and white circles represent left endpoints. It



FIG. 5. Clifford evolution can be represented in terms of a set of fictitious particles (blue circles) representing the endpoints of stabilizers. The system contains as many particles as sites, and no more than two particles can occupy any site. A tensor product state corresponds to a state with uniform density, while a maximally entangled state corresponds to all particles shifted to one side. Figure adapted from Reference 1.

can be shown that, due to a gauge freedom in choosing the stabilizers labeling the state, the total number of endpoints (left plus right) on a site can be chosen to be exactly two. It is then sufficient to only keep track of the right endpoints (blue circles), while the left endpoints can be regarded simply as "holes." Within this representation, a tensor product state corresponds to a uniform density of particles, since each site is the left and right endpoint of a local (on-site) stabilizer. Entanglement is then represented as a deviation from this uniform density. Indeed, as discussed in Reference 1, the entanglement entropy associated with a partition at location x is given by:

$$S(x) = \sum_{i>x} (\rho_i - 1) \tag{20}$$

In other words, the entanglement entropy is given by the excess particle number on one side of the partition. As the system evolves under random unitary time evolution, the tendency is for stabilizers to grow, which amounts to particles (i.e. right endpoints of stabilizers) to drift to the right. As shown in Reference 1, unitary evolution causes the particles to undergo biased diffusion, such that the density evolves as:

$$\partial_t \rho = \nu \partial_x^2 \rho + \frac{\Lambda}{2} \partial_x ((\rho - 1)^2) - \partial_x \eta$$
 (21)

where ν and λ are constants, and η is a random variable representing noise. Eventually, pure unitary evolution would take the system to a maximally entangled state, in which all particles are as far to the right as possible, as seen in Figure 5.

However, this flow of particles to the right is interrupted in the presence of projective dynamics. The effect of local measurements is to disentangle spins from the rest of the system, which corresponds to the destruction of stabilizers (*i.e.* resetting them to length 1). We can easily account for the removal of nontrivial stabilizers in the diffusion equation by adding a decay term on deviations from the mean density:

$$\partial_t \rho' = \nu \partial_x^2 \rho' + \Lambda \rho' \partial_x \rho' - \tilde{\lambda}_\rho \rho' - \partial_x \eta \tag{22}$$

where $\rho' = \rho - 1$. Based upon the discussion from the previous subsection, the decay constant $\tilde{\lambda}_{\rho}$ should depend on the quasiparticle distribution ρ , which in turn is set by the stabilizer distribution. However, let us focus

our attention for now to the area-law phase, for which we assume that the stabilizer distribution is short-ranged, such that the exponential factor in Equation 11 is negligible. Then we can safely take $\tilde{\lambda}_{\rho} \sim f$ to be a constant. The differential equation for ρ' now takes the form of a non-linear diffusion equation, where the diffusing density can decay with constant probability. It is exponentially unlikely that significant density will diffuse very far to the right of the cut, as expected for the area law phase.

We now propose a hydrodynamic description for entanglement under unitary-projective dynamics within the low-entanglement area-law phase. We begin with the observation from Reference 1 that under random unitary time evolution, the entropy on a given site S(x) evolves according to

$$\partial_t S = D\partial_x^2 S + 1 - (\partial_x S)^2 + \eta \tag{23}$$

where η is a noise term. We now wish to also account for the effects of projective measurements. When a site is measured, it becomes disentangled with the rest of the system, such that there is no difference in entanglement between the partitions to the immediate left and right of that site. In other words, measurement sets the value of $\partial_x S$ to zero on that site. The projective portion of the evolution then acts as a decay term on the evolution of $\partial_x S$, which does not have a natural local form in terms of S. We therefore take a derivative of Equation 23 and add an appropriate decay term to yield:

$$\partial_t S' = D\partial_x^2 S' - 2S'\partial_x S' - fS' + \partial_x \eta \tag{24}$$

where we have defined $S' = \partial_x S$. We see that S' obeys the same diffusion equation as the particle density in the case of Clifford evolution (see Equation 22), which also served as the derivative of entropy. We conjecture that this hydrodynamic equation should be valid not just for Clifford-projective dynamics, but for the area-law phase of all models of unitary-projective dynamics in this universality class.

IV. FLOQUET RANDOM UNITARY CIRCUIT

We now move from Clifford circuits to a fully random circuit model introduced in Ref. 8. Specifically, we consider a 1-dimensional L-site Floquet (time-periodic) unitary circuits generated by Haar-distributed random unitaries, where the quantum states at each site span a q-dimensional Hilbert space. We will be taking a large q limit, corresponding to an infinite-dimensional local Hilbert space.

Our set-up for the unitary-projective time evolution is as follows. The unitary dynamics of the system is modelled by a Floquet circuit. A non-unitary measurement layer is applied after every p layers of the unitary circuit. Each time we apply a measurement layer, we randomly draw f fraction of sites to perform projective measurements. We make use of developments⁸ allowing exact

calculation of the ensemble average of exponential of the Renyi- α entropies for $\alpha \geq 2$ with unitary-projective time evolution in the large-q limit using diagrammatic techniques. Remarkably, the diagrammatic approach provides a mapping from ensemble averages of observables to emergent classical statistical mechanics problems.

When working with Floquet random circuits, it is important to be mindful of the order of limits, since there are three separate limits being taken: the thermodynamic limit $L \to \infty$, the long time limit $t \to \infty$, and the limit of large onsite Hilbert space dimension $q \to \infty$. The appropriate order of limits depends of course on the problem we are trying to solve - and the physics is highly sensitive to the order of limits. For example, when the $L \to \infty$ limit is taken before the $t \to \infty$ limit, then one obtains the analysis of 22. In this order of limits, the authors of 22 obtain (at least for Renyi-0 entropy) a phase transition between a low measurement volume law phase and a high measurement area law phase. In contrast, the analysis we present is in the opposite order of limits, when $t \to \infty$ before $L \to \infty$. We show that if the limit $q \to \infty$ is also taken before $L \to \infty$ then there is an area law saturation of entanglement entropy for any non-vanishing fraction f, and no volume law phase. In contrast, if the limit $L \to \infty$ is taken before the limit of large q, then we can only argue for area law saturation at sufficiently large f, and cannot exclude the possibility of an area-volume law transition at a critical f.

A. Large-q Analysis

First, we review the model and the results of half-system bipartite entanglement spreading without projective measurements. The Floquet random unitary circuit (FRUC) is defined by a $q^L \times q^L$ Floquet operator $W = W_2 \cdot W_1$, where $W_1 = U_{1,2} \otimes U_{3,4} \otimes \dots U_{L-1,L}$ and $W_2 = \mathbf{1}_q \otimes U_{2,3} \otimes U_{4,5} \otimes \dots \mathbf{1}_q$. Each $U_{i,i+1}$ is a $q^2 \times q^2$ unitary matrix acting on sites i and i+1. In Reference 8, $\langle q^{-S_{\alpha}(t)} \rangle$ is written as a 1/q-perturbative series in the large-q limit, and is mapped to an emergent statistical mechanical problem, which, for $\alpha = 2$, amounts to generating all minimal-length domain wall (DW) diagrams in Fig. 6. The solution gives

$$\lim_{q \to \infty} \langle q^{(1-\alpha)S_{\alpha}(t)} \rangle \sim \begin{cases} 2^t q^{(1-\alpha)t} & t \le L/2 \\ 2 q^{(1-\alpha)L/2} & t > L/2 \end{cases}, \quad (25)$$

which suggests a linear growth of $S_{\alpha}(t < L/2) \sim t$ before the saturation time, and a volume-law saturation $S_{\alpha}(t > L/2) \sim L/2$ after the saturation time.

For the sake of simplicity, we will assume $\alpha=2$ for the following derivations, but the proofs can be straightforwardly extended to general Renyi index α . Now, we investigate the behaviour of entanglement entropy growth with unitary-projective time evolution at a time smaller than the saturation time. It is instructive to consider the effect of performing a single projection operator $\mathcal{P}(c,i) = \sqrt{q} |c,i\rangle \langle c,i|$ onto color state c at site i and

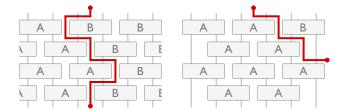


FIG. 6. Left: An example of minimal-length DW diagrams for $\langle q^{-S_2(t)} \rangle$ at large q at a time smaller than the saturation time $t_{\rm sat} = L/2$, which can be generated as follows⁸: Draw a DW beginning at the position of bipartition from the top to the bottom; Turn the DW to the left or the right for a distance of lattice spacing when the DW encounters a 2-gate; Repeat until the DW reaches the bottom of the diagram. In general, there are 2^t of such diagrams, and each diagram is translated into an algebraic term as $q^{-h} = q^{-t}$ in the 1/q-perturbative expansion of $\langle q^{-S_2(t)} \rangle$, where h is the number of horizontal wall segments along the DW. This implies that $S_2(t < L/2) \sim t$. Right: One of the two minimal-length DW diagrams at a time larger than $t_{\rm sat}$. These two diagrams have DW directed solely to the left or the right, and each contributes a factor of $q^{-L/2}$. This implies that $S_2(t > L/2) \sim L/2$.

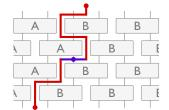
time $t_{\mathcal{P}}$. In App. A, we prove that the relevant diagrams are the minimal-length DW diagrams whose DW passes through the space-time point i and $t_{\mathcal{P}}$ (Fig. 7 left), because this segment of DW does not give rise to a factor of q^{-1} (i.e. this DW segment is "free"), which makes this diagram more dominant in the 1/q-perturbative series. The algebraic factor associated to such diagrams is q^{-t+1} . Generally, for a finite period p, fraction f, and time t smaller than $t_{\rm sat}$ (to be specified below), the leading diagrams of $\langle q^{-S_2(t)} \rangle$ contain DW that passes through the location of a projection measurement every p unitary layers, and the order is $q^{-t+t//p}$ (Fig. 7 right), where // is the floor division. An expression for the multiplicity of such leading order DW diagrams can be written in terms of a transfer matrix (acting on a Hilbert space labelled by the DW position) as described in App. B.

At a time sufficiently large, the minimal-length DW diagrams are the ones with DW ending on the side of the diagrams. Without measurements, there are two leading diagrams where the DW-s are solely directed to the left or the right (Fig 6 right). With measurements, minimal-length DW diagrams are the ones with DW passing through a certain number of projection operators to reach the side of the diagrams. We prove in App. A the following equation.

$$\lim_{q \to \infty} \langle q^{(1-\alpha)S_{\alpha}(t)} \rangle$$

$$= \begin{cases}
\beta q^{(1-\alpha)(t-t//p)} & t \le ps \\
\gamma q^{(1-\alpha)[(p-1)(s-1)+t \pmod{p}]} & t > ps
\end{cases}, (26)$$

where s = ceil(1/2f), $\text{ceil}(\cdot)$ is the ceiling function, and where β and γ are independent of q and dependent of q. On the LHS, we have implicitly averaged over the



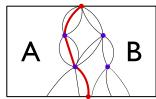


FIG. 7. Left: An example of DW diagrams for $\langle q^{-S_2(t)} \rangle$ at large q and $t \leq t_{\rm sat}$ with a single measurement at i and time $t_{\mathcal{P}}$ (represented by the symbols in purple). These diagrams are a subset of the diagrams in Fig. 6 containing those with DW passing through point i and $t_{\mathcal{P}}$. Each of such diagrams is algebraically translated to q^{-h+P} , where P is the number of projection operators along the DW. Right: A simplified illustration of the set of minimal-length DW diagrams before saturation time with multiple layers of projective measurements. A leading order diagram (in red) belongs to the set of "path-integral" diagrams that scatter off the projective measurements: the DW begins from the top centre of the diagram, walks along one of the minimal-distance paths (in black), and pass through one of the measurements (purple dots) on every measurement layer until it reaches the bottom edge of the diagram.

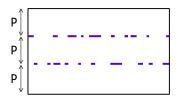
positions of projection operators in a given measurement layer.

The intuition behind the result is can be explained using Fig. 8. At large t, the leading "staircase" diagrams are the ones with the DW reaching the side of the diagrams in the shortest distance, utilizing the "free" segments of walls provided by the projective measurements (purple segments in Fig. 8). The area-law saturation originates from the fact that the DW in these leading staircase diagrams pass through L free DW segments. Take f = 1/4 as an example, there exists a realization of projection measurements such that the DW can reach the side using 2 measurement layers each of which provides L/4 "free" DW segments (Fig. 8 right). So the orders of such diagrams are at least $q^{-2(p-1)}$. In general, it takes ceil(1/2f) number of "stairs" (and hence periods) to reach either side of the diagram. This explains Eq. 26.

The combinatoric factor arising from requiring a staircase configuration of projection measurement locations implies that the coefficient γ is suppressed in L as f^L , but independent in q (to be discussed further in Sec. IVB). Taking \log_q on both side of Eq. 26, and taking the limit $q \to \infty$ for fixed but arbitrarily large L, we have for large t > ps,

$$\lim_{q \to \infty} S_{\alpha} \le (p-1)\operatorname{ceil}\left(\frac{1}{2f}\right), \tag{27}$$

which means that the Renyi- α entropy for $\alpha \geq 2$ saturates according to the area law for finite p and non-vanishing f in the limit $q \to \infty$ at any finite but arbitrarily large L. This is one of the first analytical calculations that demonstrate an area law saturation of entan-



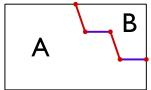


FIG. 8. Left: The simplified diagrammatic representation of a realization of projective measurements before ensemble-averaging, where the locations of projective measurements (purple) are scattered randomly along the measurement layers. Right: The minimal-length diagrams are staircase DW diagrams, which requires specific realizations of projection measurements. The DW connects the side of the diagram after $\operatorname{ceil}(1/2f)$ number of periods. Therefore, the order is at least $q^{-(p-1)\operatorname{ceil}(1/2f)}$. The right diagram is drawn for f=1/4.

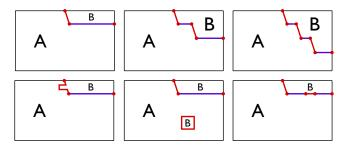


FIG. 9. Top: The illustration of 1-, 2- and 3- staircase diagrams for $\langle q^{-S_2(t)} \rangle$ from the left to the right. The orders of the diagrams are $q^{-(p-1)k}$ where k is the number of staircase. The positions of where the staircases begin give rise to the multiplicity of the k-staircase diagram, which is proportional to $L^{k-1}/(k-1)!$. Bottom: Other variants of staircase diagrams which one may expect to contribute to the area law saturation of S_2 , but for each of these diagrams, one can identify another "non-Gaussian" diagram⁸ that will lead to cancellations. These diagrams is *not* explicitly considered in Eq. 28.

glement entropy in Floquet random quantum circuit under unitary-projective dynamics, which remarkably occurs even with an infinite local Hilbert space dimension.

Some questions naturally follow from this analysis. First, how does the result extend to finite q? And what happens when we take the limit of large q, but after we take the thermodynamic limit $L \to \infty$? To address these questions, we provide a heuristic argument to show that there are exponential many staircases diagrams in Sec. IV B, and it is plausible for the area-law saturation to survive at least for large enough f, even when we take the limit of large q after we take the thermodynamic limit.

B. Heuristics for Finite-q

We provide a heuristic argument for an exponential number of staircase diagrams, so that it is plausible for the area-law saturation of S_{α} for $\alpha \geq 2$ to at least survive for large enough f, when the limit $L \to \infty$ is taken before the limit of large q. For the sake of simplicity, we consider an alternative set-up where there is a probability f for each site in a measurement layer to be projectively measured. Again, we explain the derivation explicitly for $\alpha = 2$, but the argument holds for general $\alpha \geq 2$.

The origin of area law saturation S_2 can be related to DW diagrams that fulfil two criteria: (i) These diagrams have DW starting from the top centre of the diagram and ending on the side of the diagrams (otherwise the order of the diagrams decrease in time for p > 1). (ii) These diagrams have DW passing through at least L projective measurements (otherwise the diagram would have an order that scales in L). The diagrams that satisfy these criteria are the staircase diagrams (e.g. Fig. 8 right). We call a staircase diagram with k number of staircases a k-staircase diagrams. The 1/q-perturbative series of $\langle q^{-S_2(t)} \rangle$ can be written in terms of the contribution of the k-staircase diagrams (Fig. 9 top) as

$$\langle q^{-S_2(t)} \rangle \sim f^L \sum_{k=1}^L c_k \left[q^{-(p-1)} \right]^k + \dots$$
 (28)

$$\sim \exp[L(\log f + q^{-(p-1)})] \left[q^{-(p-1)}\right] + \dots$$
 (29)

where $c_k = \int_0^L dl_1 \int_0^{l_1} dl_2 \cdots \int_0^{l_{k-2}} dl_{k-1} = L^{k-1}/(k-1)!$ is the multiplicity of the k-staircase diagram. As an example, the multiplicity of a 2-staircase diagram is of order L because while the first staircase (counting from the top) always begin in the top center of the digram, the second staircase can begin anywhere between the center and the far right of the diagram (Fig. 9 top middle). The dots denote all other contributions to $\langle q^{-S_2(t)} \rangle$. For general $\alpha \geq 2$, the above equation becomes

$$\langle q^{(1-\alpha)S_{\alpha}(t)}\rangle$$

$$\sim \exp[L(\log f + q^{(1-\alpha)(p-1)})] \left[q^{(1-\alpha)(p-1)}\right] + \dots (30)$$

For the volume-law phase to breakdown, f has to be larger than

$$f^* = e^{-q^{(1-\alpha)(p-1)}}. (31)$$

Note that this argument is not completely rigorous, because we have not systematically looked at all sub-leading terms in the 1/q-perturbative series of $\langle q^{(1-\alpha)S_{\alpha}(t)}\rangle$. In particular, there can in principle be diagrams that are algebraically translated in negative terms which lead to cancellation with other positive terms (these are called "non-Gaussian" diagrams in Ref. 8). To summarise, we have found an exponential numbers

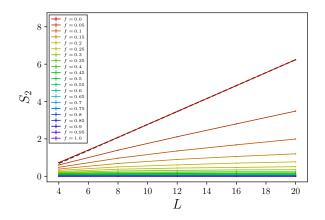


FIG. 10. S_2 at large time (t = 200) against L for different values of f for the Floquet random circuit. The dashed line is the prediction of S_2 at f = 0 from [8].

of staircase diagrams and argued that it is plausible for a breakdown of volume-law saturation of S_{α} at least for large enough f, even when the limit $L \to \infty$ is taken before the limit of large q.

Lastly, we numerically simulate the second Renyi entropy at large time (t=200) for system sizes L=4,8,12,16,20 for the FRUC at q=2 and p=1. For f=0, the numerical result matches the prediction provided in [8]. From the heuristics and Eq. (31), we suspect that the volume-law phase fails to persist for $f>f^*=0.36$, which is compatible with the numerics. We emphasize that the heuristics above only provide an argument of the breakdown of the volume-law phase at large enough f. For a more detailed analysis of the transition in terms of the zeroth Renyi entropy in the random unitary circuits, see [22].

V. CONSTRAINTS ON VOLUME-LAW PHASES

In this section, we present general arguments which highly constrain the form of von Neumann entanglement entropy in systems time-evolving via local unitaries and projectors, assuming a local Hilbert space of finite dimension. We find that a volume law entanglement entropy is not stable in the presence of measurements unless there is a subleading correction, which should serve as an important signature of measurement physics within the volume law phase. Insofar as Von Neumann entropy upper bounds Renyi entropies of higher index (e.g. S_2), this argument also provides upper bounds on the scaling of higher Renyi entropies. Throughout this section, 'entropy' refers to Von Neumann entropy, unless specified otherwise.

We consider a situation where, in alternating time steps, either nearest-neighbor unitaries or projective measurements are applied to each site with probability f. The basic observation is that for any region A, the rate of entropy increase is only proportional to the size of the boundary $|\partial A|$, while the rate of entropy decrease on A due to measurement can generically be proportional to the total entropy of A. The only way for these rates to balance would be for A to satisfy an area law. In contrast, a stable volume law phase requires a state in which measurements are much less effective at removing entanglement. We show that this requirement implies the existence of a subleading term in the entanglement entropy.

A. Constraining strong volume laws

In this subsection, we exclude the possibility of volume law von Neumann entropy without a subleading correction. First, we show that any bipartite unitary acting on $D \times D$ dimensions can increase the entanglement entropy between the two parties by no more than $2 \log D$. To see this, imagine such a unitary $U: ab \to a'b'$ with $d_a = d_{a'} = d_b = d_{b'} = D$ applied to a state $|\psi\rangle_{AaBb}$, where Alice holds systems Aa and Bob holds Bb. Then, the increase in entanglement achieved by applying U to ab is

$$\Delta S_{\text{uni}} = S(Aa')_{\rho_{Aa'}^f} - S(Aa)_{\rho_{Aa'}^i}$$
 (32)

$$= S(a'|A)_{\rho^f} - S(a|A)_{\rho^i}$$
 (33)

$$\leq S(a') + S(a) \leq 2\log D. \tag{34}$$

Here we have used the notation of conditional entropy S(A|B) = S(AB) - S(B). We have also used the subadditivity of entropy, $S(AB) \leq S(A) + S(B)$, and the Araki-Lieb inequality: $S(A|B) \geq -S(A)$ (Ref. 26). This is actually a simplified derivation of a bound found in 27, which studies the general problem of entanglement generation via bipartite unitaries.

Next, assuming $A = A_1...A_n$ is composed of subsystems, we derive an upper bound on the entropy change caused by measuring a constant fraction f of those subsystems. Letting T be the collection of subsystems that are not measured, and M_{T^c} be the classical outcomes of the measurement on the complement, T^c , we see that the average entanglement-entropy change by measurement is given by

$$\Delta S_{\text{meas}} = \sum_{T} p_T S(A_T | M_{T_c}) - S(A_1 ... A_n)$$
 (35)

$$\leq \sum_{T} p_T S(A_T) - S(A_1 ... A_n).$$
 (36)

We can use these two observations to conclude that small-scale volume-law-like scaling must saturate to an area law for sufficiently large sizes in any spatial dimension d. For the sake of contradiction, suppose our A consists of n contiguous spins $A_1...A_n$, and that the en-

tropy of the system A scales as

$$S(A_1...A_n) = \gamma n + g(n) \tag{37}$$

$$= \gamma |A| + q(|A|), \tag{38}$$

where g(|A|) = o(|A|) is a correction term. Our goal is to upper bound

$$\Delta S_{\text{meas}} \le -\gamma f|A| + o(|A|). \tag{39}$$

To this end, we apply Eq. 35, but we must handle a slight subtlety. While Eq. 37 posits only the asymptotic behavior of entropies of contiguous sets of spins, the right-hand side of Eq. 35 involves entropies of noncontiguous spins. To see how this works, fix T_c (the spins being measured) and label the contiguous systems between successive points in T_c , V_1 , ..., V_k . The typical size of V_i will be $\approx 1/f$ and there will be $k \approx fn$ such contiguous sets.

We give two arguments. In the first argument, we assume a stronger requirement on our correction term, demanding g(n) = o(1). Given this, fixing a particular V_i , letting A_L denote a large number of spins to the left of V_i and A_R a large number to the right, strong subadditivity of entropy implies that

$$S(V_i) \le S(A_L V_i) + S(V_i A_R) - S(A_L V_i A_R).$$
 (40)

Applying the assumed scaling, this becomes

$$S(V_i) \le \gamma(|A_L| + |V_i|) + \gamma(|V_i| + |A_R|)$$
 (41)

$$-\gamma(|A_L| + |V_i| + |A_R|) + o(1) \tag{42}$$

$$\to \gamma |V_i|. \tag{43}$$

As a result, we find that

$$\sum_{T} p_T S(A_T) = \sum_{T} p_T S(V_1 V_k)$$
 (44)

$$\leq \sum_{T} p_T \sum_{i} S(V_i) \tag{45}$$

$$\leq \sum_{T} p_{T} \gamma |V_{i}| \tag{46}$$

$$= (1 - f)\gamma n. \tag{47}$$

Substitution into Eq.35 then yields Eq.39 as desired.

In the second argument, we allow a more relaxed scaling, where we do not require that the correction term $g(n) \sim o(1)$, but only require that the deviations around area law are independent and random (with mean zero) for different sets and over different realizations of T. In this case we find

$$\sum_{T} p_T S(A_T) = \sum_{T} p_T S(V_1 V_k)$$
(48)

$$\leq \sum_{T} p_T \sum_{i} S(V_i) \tag{49}$$

$$= \sum_{T} p_T \sum_{i} (\gamma |V_i| + g(V_i)) \tag{50}$$

$$= (1 - f)\gamma n + \sum_{T} p_{T} \sum_{i} (g(V_{i}))$$
 (51)

$$= (1 - f)\gamma n + O(\sqrt{n}). \tag{52}$$

In both cases, we find

$$\sum_{T} p_T S(A_T) \le (1 - f)\gamma n + O(\sqrt{n}), \tag{53}$$

so that the entropy change due to measurement satisfies

$$\Delta S_{\text{meas}} = \leq \sum_{T} p_T S(A_T) - S(A_1 ... A_n) \qquad (54)$$

$$\leq (1 - f)\gamma n - \gamma n + o(n) \tag{55}$$

$$= -f\gamma n + o(n). \tag{56}$$

The change in entanglement entropy caused by one round of local unitaries satisfies

$$\Delta S_{\text{uni}} \le 2l \log q \le 2|\partial A| \log q,$$
 (57)

where l is the number of $q \times q$ unitaries that straddle the boundary between A and B, which is equal to the length of the boundary of A. Combining this with the change in the entanglement entropy due to measurement gives us

$$\Delta S_{\text{tot}} = \Delta S_{\text{meas}} + \Delta S_{\text{uni}} \tag{58}$$

$$\leq -f\gamma |A| + 2|\partial A|\log q + o(|A|). \tag{59}$$

Note that for sufficiently large n=|A|, this becomes negative since $|\partial A|$ scales more slowly than |A|. As a result, a stable entropy of form Eq. (37) cannot be achieved. In particular, if we hope for volume law scaling of the form $S(A)=\gamma |A|$, we find positive entropy growth rate can only be sustained for

$$2|A|^{\frac{d-1}{d}}\log q \ge \gamma f|A|,\tag{60}$$

which requires

$$|A| \le \left(\frac{2\log q}{\gamma f}\right)^d. \tag{61}$$

Alternatively, volume law entanglement must break down around a saturation entropy

$$S_{max} \approx \gamma \left(\frac{2\log q}{\gamma f}\right)^d.$$
 (62)

We can also show that a strong volume-law behavior is impossible in 1D with a simpler argument. Given a set A, the local-unitary steps will tend to increase the entanglement entropy of A, while the projective measurements will tend to decrease it. Our goal is to identify the size at which these competing forces balance out. To understand the rate of entropy reduction due to measurements, we make some assumptions about the structure of the state on A. In particular, we consider a situation where the entanglement entropy of A is nearly maximal (the state is nearly maximally mixed) and see how large an A is consistent with this. In a sense, we are asking how big can A be and be consisent with a very strong notion

of volume law. Suppose A has |A| spins. Then, after one step of measurements, a fraction f|A| spins will be measured, and the resulting entropy will be $(1-f)|A|\log q$, which is an entropy change of $\Delta S_{meas} = -f|A|\log q$. When a layer of local unitaries is applied, only two of the unitaries will straddle the edges of A (one at each end). The unitary step will therefore increase the entanglement entropy of A by $\Delta S_{\rm uni} \leq 4\log q$. So, after one unitary step and one measurement step, the change in entanglement entropy is

$$\Delta S_{\text{tot}} = \Delta S_{\text{meas}} + \Delta S_{\text{uni}} \tag{63}$$

$$\leq 4\log q - f|A|\log q. \tag{64}$$

We therefore find $\Delta S_{\rm tot} \leq 0$ for $4 \leq f|A|$. This suggests that for $|A| \leq 4/f$, unitary-projective dynamics will increase the entanglement entropy of A, but that it will saturate around $|A| \approx 4/f$. This simple argument holds only for near-maximally mixed states on A.

B. Logarithmic corrections and phase transitions

Now we argue that our general argument does allow for logarithmic corrections to area laws, and also for phase transitions between area law phases with and without logarithmic corrections. The argument is simple: suppose the entropy scales as

$$S(A_1...A_n) = \gamma |\partial A| \log |n| \tag{65}$$

An argument analogous to that presented in the previous subsection gives

$$\Delta S_{meas} \le \gamma |\partial A| \log(1 - f) \tag{66}$$

$$\Delta S_{tot} \le 2|\partial A|\log q - \gamma|\partial A|\log(1-f)$$
 (67)

For $f < f_c = 1 - q^{2/\gamma}$ the upper bound on ΔS is positive, such that entropy growth of the form Eq.65 can be sustained indefinitely, leading to a log L correction to area law behavior. For $f > f_c$, $\Delta S_{tot} < 0$, and the scaling Eq.65 cannot be sustained, allowing only for a true area law.

VI. CONCLUSIONS

In this work, we have investigated the entanglement dynamics of a system featuring a combination of unitary and projective time evolution, which have competing effects on quantum entanglement. We have argued that the effects of projection can keep the system in a state of low entanglement, featuring an area law for entanglement entropy, in contrast with the volume-law entanglement entropy resulting from generic pure unitary time evolution. We have constructed several toy models which capture the important features of unitary-projective evolution, such as the growth of short-range entanglement

due to unitary evolution and the removal of entanglement at any scale by projective measurements. In the simplest model, described in the language of Bell pairs, an area-law phase persists down to arbitrarily low measurement rates. We have also shown that, starting from a product state, entanglement can often overshoot its late-time value prior to saturating to the area law. We then constructed a generalized cluster model which features an area-to-volume law transition at a finite critical measurement rate. We have tested this intuition in various concrete yet analytically tractable realizations of unitary-projective evolution. Specifically, we have studied Clifford evolution in one dimensional qubit systems, and a Floquet random unitary circuit in one dimension. In all cases, we find a stable area law phases. In some models, the area law phase persists to arbitrarily weak but non-zero measurement rates, whereas in others it gives way at a critical measurement rate to a low measurement volume law phase. We have further demonstrated that in the low measurement volume law phase there must be a subleading correction to the volume law (i.e. a strong volume law is impossible at any non-zero measurement rate).

We thus conclude that projective measurements can generically restrict systems to area law entanglement, at least for a sufficiently high measurement rate. This implies - counter-intuitively - that measurement of a quantum system can *inhibit* thermalization through local unitary time evolution, and help keep the system in a low entanglement state. This seems to be rather good news for efforts to store and manipulate quantum information.

The results of this manuscript are now consistent with numerical work by Li, Chen, and Fisher^{21,23}, and by Skinner, Ruhman, and Nahum²². In Li, Chen, and Fisher, numerical data on unitary-projective evolution in systems of size up to L=500 was reported, and a phase transition was observed between a high measurement phase in which entanglement entropy reached a volume law. Meanwhile, Skinner, Ruhman and Nahum reported numerics on system sizes up to L=24, and observed an analogous area-to-volume law transition.

Our work paves the way for future investigations into unitary-projective dynamics. There is much that remains unknown about the new measurement-driven area-law phase, as well as the area-to-volume law transition. The transition appears to have an important relationship with certain statistical mechanics models, such as percolation²², though the extent to which all properties of the transition can be understood in this language remains unclear. Regarding the new measurementdriven area-law phase itself, to what extent can the system be understood as an athermal 'localized' phase? Also, since area-law entanglement entropy is more commonly associated with quantum ground states, can the measurement-driven phase host unusual sorts of quantum orders, such as seen in the context of localization protected order?²⁸ There are many interesting questions remaining to be answered in this exciting new field.

ACKNOWLEDGMENTS

We acknowledge inspiration for this project from a talk²⁹ given by Matthew Fisher at the PCTS conference on "Statistical Mechanics out of Equilibrium" in May 2018, which was funded partially by the Foundational Questions Institute (fqxi.org; grant no. FQXi-RFP-1617) through their fund at the Silicon Valley Community Foundation. We are also grateful to Yaodong Li for pointing out a crucial error in an earlier version of this manuscript. We acknowledge useful discussions with Yang-Zhi Chou, Mario Collura, Andrea De Luca, Yaodong Li, Xiao Chen, Matthew Fisher, Brian Skinner, Jonathan Ruhman, and Adam Nahum. This work was supported by NSF Grant 1734006 (GS,MP), by EPSRC Grant No. EP/N01930X/1 (AC), by a Simons Investigator Award to Leo Radzihovsky (MP), by the Foundational Questions Institute (fqxi.org; grant no. FQXi-RFP-1617) through their fund at the Silicon Valley Community Foundation (MP,RN), and by the Alfred P. Sloan foundation through a Sloan Research Fellowship (RN). Some of this work was carried out during the Boulder Summer School for Condensed Matter Physics, which is supported by NSF grant DMR-13001648. R.N. is also grateful to the KITP, which is supported by the National Science Foundation under Grant No. NSF PHY-1748958, and the program 'The Dynamics of Quantum Information', where part of this work was completed.

Appendix A: Evaluation of $\langle q^{(1-\alpha)S_{\alpha}(t)} \rangle$ in Section IV

1. Second Renyi Entropy

In this section, we prove Eq. 26 for $\alpha=2$ for the model described in Sec. IV A. The case of $\alpha>2$ is discussed in App. A 2. We take for granted what is proven in Sec. IV C, App. B 2 and E in Ref. 8. We begin by reviewing the emergent statistical mechanical problem described in Sec. IV.C. in Ref. 8 without projective measurements.

 $\langle q^{-S_2(t)} \rangle$ can be expressed as a 1/q-perturbative series in the large-q limit, which can in turn be mapped to a partition function of the following ensemble at zero temperature. (This mapping is exact only in the largeq limit.) The ensemble consists of configurations (diagrammatically represented in Fig. 11 L) whose state variables live in blocks and take values from the set $\{a,b,a_1,a_2,b_1,b_2,x\}$ (Fig. 14 in Ref. 8). Between every pair of vertically-neighbouring blocks d_1 and d_2 , there is a local Boltzmann weight $C^{H}(d_1, d_2)$ (explicitly derived and written in Table 1 in Ref. 8) which is diagrammatically represented as the horizontal boundary (with a width of lattice spacing) between the two blocks (Fig. 11 C top). Without projective measurements, the weight is unity if and only if $d_1 = d_2$, so it is useful to distinguish the boundaries between domains of blocks of different values, which we call domain walls (DW). The associated global Boltzmann weight of diagram G (which we also refer to as the *order* of G) is the product of all local Boltzmann weights of walls $w = (d_1, d_2)$ between neighbouring blocks d_1 and d_2 ,

$$\mathcal{O}(G) = \prod_{\text{walls}} \mathcal{C}^{H}(w) . \tag{A1}$$

In the limit $q \to \infty$, the partition function is dominated by diagrams with the largest Boltzmann weight or the highest order. It is proven⁸ that the leading order diagrams are minimal-length DW diagrams with DW separating domains of A-blocks and B-blocks (Fig. 6).

The presence of projection operators effectively provides locations where DW can form without lowering the order of a diagram. In other words, DW-s that pass through projection operators are "free". To be precise, we state, in Table A1, the local Boltzmann weight function $\mathcal{C}^{H}_{proj}(\cdot,\cdot)$ for two vertically-neighbouring blocks that sandwich a projection measurement in-between. This function is derived using the same method introduced in Ref. 8 and two examples are provided in Fig. 11 C bottom. Importantly, $\mathcal{C}^{H}_{\mathrm{proj}}(\cdot,\cdot)$ differs $\mathcal{C}^{H}(\cdot,\cdot)$ in the following way: aside from the diagonal entries of the table, there is a single entry, namely (a, b), in the table of $\mathcal{C}^{H}_{\mathrm{proj}}(\cdot,\cdot)$ that gives a Boltzmann weight of unity. This implies that the projection operators effectively provide locations at which DW can form without reducing the overall order of the diagram. We will use this observation to show that $S_2(t)$ saturates to an area law in late time in the large-q limit.

We proceed in the proof with three steps: (i) We analyse the diagrams row-by-row, and show an upper bound in the order for each row of walls (which is defined by two neighbouring rows of blocks). (ii) We identify the leading order diagrams by invoking the "sink-source" arguments⁸, and by showing that these diagrams saturate the bounds found in (i). (iii) We show that all diagrams with the highest order are algebraically translated into positive factors (so there can be no cancellation between these contributions).

We label each row of blocks as in the far left of Fig. 11 L, and a row of walls by the label of the row of blocks above. For step (i), consider 3 types of rows of walls: (a) Even rows of walls without projection operators along the rows (e.g. row 2 in Fig. 11 L); (b) Odd rows of walls which cannot have any projection operators (row 3 in Fig. 11 L); (c) Even rows of walls with projection operators (row 4 in Fig. 11 L).

The following upper bounds in the order of rows of type (a) and (b) are proved in Ref. 8 using Table 1 in the reference. For case (a), if there are two types of blocks, a and b, on the top row of blocks, the upper bound of the order of the row of walls is q^{-1} , given rise by a single factor of $\mathcal{C}^{\mathrm{H}}(a,b)$ (while all the other local Boltzmann weights are $\mathcal{C}^{\mathrm{H}}(a,a) = \mathcal{C}^{\mathrm{H}}(b,b) = 1$, see Fig. 11 R (a)). Note that if there is only a single type of blocks, say b, along the top row of blocks, then the upper bound of unity is always saturated by choosing the bottom row of blocks identical to the top one, i.e. also b. For case (b),

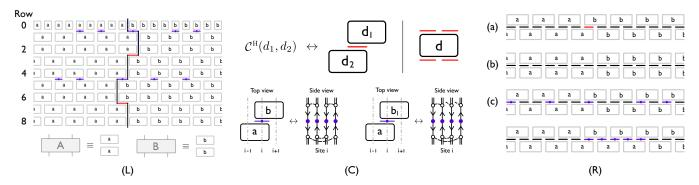


FIG. 11. (L) top: The block representation of a leading order DW diagram for $\langle q^{-S_2(t)} \rangle$ for the Floquet model specified in Sec. IV A in the large-q limit in early time t. The far left column labels the rows of blocks. The configuration of the top row of blocks is fixed by the boundary condition of the trace structure of the observable $\langle q^{-S_2(t)} \rangle$ (see Ref. 8 for details). We compute $\langle q^{-S_2(t)} \rangle$ by evaluating the partition function of the following ensemble. Each realization in the ensemble has state variables living in each block and local Boltzmann weights between two vertically-neighbouring blocks. Only non-trivial Boltzmann weights (the ones smaller than unity) are drawn in red. The locations of projective measurements are drawn in purple. (L) bottom: A dictionary between the simplified diagrammatic representations in the main text and the ones in the appendices. (C) top left: The diagrammatic representation of the local Boltzmann weight (in red) between two vertically-neighbouring blocks d_1 and d_2 . (C) top right: A block (not at the edges of a diagram) has four local Boltzmann weight with its neighbouring blocks. (C) bottom: This figure illustrates the derivation of Table I. Ref. 8 is required to understand the figures. (C) bottom left: The LHS is the top view of two vertically-neighbouring block with time axis vertical and space axis horizontal. The RHS is the side view of the block in terms of loops on site i with time axis vertical and space axis pointing out of the page. The purple dots represent the projective operators. We have $C_{\text{proj}}^{\text{H}}(a,b) = 1$, because as long as the top and bottom blocks have local contractions, this region of the diagram has saturated its highest possible order. (C) bottom right: The loop on site i with purple dots is of length at least 3 due to the non-local contraction. This implies that the existence of this loop reduces the overall order of the diagram by q^{-1} from the highest possible order, since the 3-loop could have been sp

(R): Examples of leading order configurations of different types of row of walls. (a) An even row of walls without projection operators along the rows. (b) An odd row of walls (which cannot have any projection operators). (c) Even rows of walls with projection operators. (c) bottom: If multiple projection operators are located next to each other in space, there can be a leading order configuration in which a DW between domains a and b horizontally extends over a number of sites.

regardless of the number of block types in the top row of blocks, one can always find a configuration of row of walls with order unity, by choosing the bottom row of blocks identical to the top row of blocks (Fig. 11 R (b)). For case (c), the upper bound of order is unity even if there are two types of blocks, say a and b, on the top row of blocks (c.f. case (a)), because the DW between domains of block a and b can occur at the position of the projective measurement. Furthermore, depending on the realization of positions of projection operators, a leading row of walls can be an extended segments of horizontal DW (Fig. 11 R (c) bottom). This concludes step (i).

To find candidates of leading order diagrams , we invoke the "sink-source" argument introduced in Ref. 8: Suppose we assign an orientation to a wall (e.g. if there are only domains a and b in the diagram, we can choose a DW to be directed forward if domain a is on its left and b on its right.) A source is a point in the diagram from which a outwardly-directed DW has to originate. For example, the center top of the Fig. 11 L has a source, because regardless of whether the block immediately below is of type a or b, a DW has to be generated. A sink is similarly defined. Importantly, a DW originated from a source must end at a sink. Due to this argument, for $\langle q^{-S_2(t)} \rangle$, there must be a DW coming from

| ω | a | b | a_1 | a_2 | b_1 | b_2 | x |
|------------------|---|---|------------|------------|---|------------|--------------|
| a | 1 | 1 | $q^{-1/2}$ | $q^{-1/2}$ | $q^{-2/3}$ | $q^{-2/3}$ | q^{-1} |
| b | | 1 | $q^{-2/3}$ | $q^{-2/3}$ | $q^{-1/2}$ | $q^{-1/2}$ | q^{-1} |
| a_1 | | | 1 | q^{-1} | 3/4 | 3/4 | 1/2 |
| a_2 | | | | 1 | $\begin{vmatrix} q \\ q^{-3/4} \end{vmatrix}$ | $q^{-3/4}$ | $q^{-1/2}$ |
| b_1 | | | | | 1 | q^{-1} | $ q^{-1/2} $ |
| b_2 | | | | | | 1 | $q^{-1/2}$ |
| \boldsymbol{x} | | | | | | | $\bar{1}$ |

TABLE I. Upper bounds for the local Boltzmann weight $\mathcal{C}^{\mathrm{H}}_{\mathrm{proj}}(\cdot,\cdot)$ associated with the boundaries between two vertically-neighbouring blocks that sandwich a projective measurement in-between. The matrix is symmetric and so only the upper triangle is written explicitly. The upper bounds are saturated by all Boltzmann weights that appear in the leading order diagrams of $\langle q^{-S_2(t)} \rangle$ in the large-q limit. Note in particular that $\mathcal{C}^{\mathrm{H}}_{\mathrm{proj}}(a,b)=1$, while $\mathcal{C}^{\mathrm{H}}(a,b)=q^{-1}$ in Ref. 8

the center top of Fig. 11 L and ending either (1) along the bottom edge of the diagram (Fig. 7 right), or (2) on the side of the diagram (Fig. 8 right). Since the order of a diagram decreases as the DW length increases, the minimal-length DW diagrams of types (1) and (2) are candidates for leading order diagrams.

Now we identify the highest order diagrams of types (1) and (2). For type (1), there exists a minimal-length DW diagram (as illustrated in Fig. 7 and Fig. 11 L) that saturates the highest order q^{-1} on every row of walls: Every even row of walls without measurements saturates the highest order q^{-1} (as in (a) in Fig. 11 R), and every odd row and even row with measurement saturate the highest order of unity (as in (b) and (c) in Fig. 11 R). Therefore, the highest order diagram of type (1) has an order $q^{-t+t//p}$, where t//p is the number of measurement layer the DW passes through.

For type (2), recall that we are averaging over a separate ensemble of measurements over their positions in Eq. 26 (the other average is over the Haar ensemble). In this average, there are realizations of the circuit that have projective measurements forming a stair-case configuration as in Fig. 8 right (the purple lines). These realizations are suppressed in L as f^L but nevertheless are the dominant contributions in the limit $q \to \infty$ for fixed but arbitrarily large L (the limit $L \to \infty$ is discussed in Sec. IVB). The minimal-length DW for such configuration reaches the side of the diagram with at most ceil(1/2f) numbers of period. Diagrams of this type are leading order diagrams because each of them saturates the highest order bound for each row that form the staircase (in a similar way to the case of type (1) above). To find the order of the leading diagrams, we count the number of even rows of wall without projective operators. and obtain the exponent in the second case of Eq. 26.

At early time, type (1) diagrams provide the leading order diagrams because type (2) diagrams do not exist due to insufficient number of staircases. At sufficiently late time, type (2) diagrams dominates because the order of diagrams of type (2) does not scale in t. In Ref. 8, it is proven that the *only* leading order diagrams are of types (1) and (2) in early and late time respectively (the appearance of projective measurements only trivially change the proof of this statement in Ref. 8). The time of the regime-change between (1) and (2) is determined by the time when s = ceil(1/2f) number of staircases can form. This gives $t^* = ps$. This concludes step (ii).

Finally, we check (iii) to ensure the leading diagrams do not translate into algebraic terms that cancel each other out. To this end, note that the leading order diagrams of type (1) and (2) always have odd rows of walls of type (b) in Fig. 11 R. Such diagrams are called "Gaussian"⁸, and are algebraically translated into positive contributions to $\langle q^{-S_2(t)} \rangle$. We have therefore proved Eq. 26.

2. Higher Renyi Entropies

For $\alpha > 2$, while it is difficult to compute the multiplicity of leading order diagrams for $\langle q^{-S_2(t)} \rangle$ before saturation time, the order of the leading order diagrams (which is our main interest) are known⁸. The proofs for $\alpha \geq 2$ can be straightforwardly extended from the proof for $\alpha = 2$ as follows: In step (i) of App. A1, the upper bound for rows of type (a) for general α is $q^{(1-\alpha)}$ instead of q^{-1} . In step (ii), the leading diagram candidates remain the same, except that they saturate the new upper bound in order on every odd rows of walls without projective measurements. Step (iii) is identical, and therefore, Eq. 26 follows.

Appendix B: Multiplicity of Diagrams for Quantum Purity for Small t in Section IV

In this section, we use a transfer matrix to write an expression for the multiplicity of diagrams of $\langle q^{-S_2(t)} \rangle$ at $t \leq ps$ for a fixed realization of the positions of projective measurements. The vertical segments of a DW live on the bonds between neighbouring sites. If we label the bond between site x and x + 1 as the x-th bond (for open boundary condition, we label the bond on the left of site 1 as 0, and the one on the right of site L as L), then a basis for the Hilbert space of DW is $|x\rangle$, where x= $0, 1, \ldots, L$. In the absence of projective measurements, the multiplicity of all possible minimal-length diagrams of $\langle q^{-S_2(t)} \rangle$ can be generated by a transfer matrix that maps $|x\rangle$ to $|x-1\rangle$ and $|x+1\rangle$ with a weight of unity at each time step. In the presence of measurements, a projection operator at site i can map $|i-1\rangle$ to $|i\rangle$, and $|i\rangle$ to $|i-1\rangle$. If there is only a single projective measurement $\mathcal{P}(i)$ at site i and time $t_{\mathcal{P}}$, we can write the multiplicity as

$$\langle q^{-S_2(t)} \rangle = \sum_{x_f=0}^{L} \langle x_f | T^{t-t_{\mathcal{P}}} \mathcal{P}(i) T^{t_{\mathcal{P}}} | L/2 \rangle q^{-t+1} \quad \text{(B1)}$$

where T is the L+1 by L+1 transfer matrix given by

$$T = \begin{bmatrix} 0 & 1 & & \\ 1 & 0 & 1 & & \\ & 1 & 0 & \cdots & \\ & & \cdots & \cdots \end{bmatrix}, \quad \mathcal{P}(i) = |i\rangle \langle i - 1| + |i - 1\rangle \langle i| .$$
(B2)

This approach is generalizable to a diagram with multiple projective measurements. However, complication arises when there are multiple projective measurements at neighbouring sites on the same measurement layer. For instance, if there are measurements at both sites i and i+1, then there will be additional terms like $|i+1\rangle\langle i-1|$, which shifts the DW by two lattice spacings.

A. Nahum, J. Ruhman, S. Vijay, and J. Haah, Quantum entanglement growth under random unitary dynamics. Phys. Rev. X 7, 031016 (2017), arXiv:1608.06950

A. Nahum, S. Vijay, and J. Haah, Operator spreading in random unitary circuits. Phys. Rev. X 8, 021014 (2018), arXiv:1705.08975v2

- ³ V. Khemani, A. Vishwanath, and D. A. Huse, Operator spreading and the emergence of dissipation in unitary dynamics with conservation laws. arXiv:1710.09835v2
- ⁴ C. von Keyserlingk, T. Rakovsky, F. Pollman, and S. Sondhi, Operator hydrodynamics, OTOCs, and entanglement growth in systems without conservation laws. Phys. Rev. X 8, 021013 (2018)
- ⁵ T. Rakovsky, F. Pollman, and C. W. von Keyserlingk, Diffusive hydrodynamics of out-of-time-ordered correlators with charge conservation. arXiv:1710.09827v3 (2017)
- ⁶ S. Pai, M. Pretko, and R. M. Nandkishore, *Localization in fractonic random circuits*. arXiv:1807.09776 (2018)
- ⁷ L. Banchi, D. Burgarth, and M. J. Kastoryano, *Driven quantum dynamics: Will it blend?* Phys. Rev. X 7, 041015 (2017), arXiv:1704.03041v3
- ⁸ A. Chan, A. De Luca, and J. T. Chalker, Solution of a minimal model for many-body quantum chaos. Phys. Rev. X 8, 041019 (2018)
- ⁹ A. Chan, A. De Luca, and J. T. Chalker, Spectral statistics in spatially extended chaotic quantum many-body systems. Phys. Rev. Lett. 121, 060601 (2018)
- A. Chan, A. De Luca, and J. T. Chalker, Eigenstate Correlations, Thermalization and the Butterfly Effect. arXiv:1810.11014 (2018)
- ¹¹ C. Jonay, D. A. Huse, and A. Nahum, Coarsegrained dynamics of operators and state entanglement. arXiv:1803.00089 (2018)
- ¹² A. Nahum, J. Ruhman, and D. A. Huse, Dynamics of entanglement and transport in 1d systems with quenched randomness. Phys. Rev. B 98, 035118 (2018), arXiv:1705.10364
- ¹³ T. Prosen, Time evolution of a quantum many-body system: Transition from integrability to ergodicity in the thermodynamic limit. Phys. Rev. Lett. 80, 1808 (1998), arXiv:cond-mat/9707180
- ¹⁴ T. Prosen, Ergodic properties of a generic nonintegrable quantum many-body system in the thermodynamic limit. Phys. Rev. E 60, 3949 (1999), arXiv:cond-mat/9808150v2
- P. Kos, M. Ljubotina, and T. Prosen, Many-body quantum chaos: Analytic connection to random matrix theory.

- Phys. Rev. X 8, 021062 (2018), arXiv:1712.02665v3
- ¹⁶ C. Sünderhauf, D. Pérez-Garcia, D. A. Huse, N. Schuch, and J. Ignacio Cirac, Localisation with random time-periodic quantum circuits. arXiv:1805.08487 (2018)
- ¹⁷ R. Vijay et al., Stabilizing Rabi oscillations in a superconducting qubit using quantum feedback. Nature 490, 77 (2012), arXiv:1205.5591
- ¹⁸ N. Katz et al., Coherent state evolution in a superconducting qubit from partial-collapse measurement. Science 312, 1498 (2006)
- P. Campagne-Ibarcq et al., Observing quantum state diffusion by heterodyne detection of fluorescence. Phys. Rev. X 6, 011002 (2016), arXiv:1511.01415
- ²⁰ X. Cao, A. Tilloy, and A. De Luca, Entanglement and transport in a free fermion chain under continuous monitoring. arXiv:1804.04638v2 (2018)
- Y. Li, X. Chen, and M.P.A. Fisher, Quantum Zeno Effect and the Many-body Entanglement Transition. Phys. Rev. B 98, 205136 (2018), arXiv: 1808.06134
- ²² B. Skinner, J. Ruhman, and A. Nahum, Measurement-Induced Phase Transitions in the Dynamics of Entanglement. arXiv:1808.05953 (2018)
- Y. Li, X. Chen, and M.P.A. Fisher, Measurementdriven entanglement transition in hybrid quantum circuits. arXiv:1901.08092 (2019)
- ²⁴ B. Misra and E. C. G. Sudarshan, The Zeno's paradox in quantum theory. Journal of Mathematical Physics 18, 756 (1977)
- D. Fattal, T.S. Cubitt, Y. Yamamoto, S. Bravyi and I. L. Chuang, Entanglement in the stabilizer formalism. arXiv: 0406168 (2004)
- ²⁶ H. Araki and and E. H. Lieb, Entropy inequalities, Comm. Math. Phys. 18, 2, 160–170
- ²⁷ C. H. Bennett and A. W. Harrow and D. W. Leung and J. A. Smolin, On the capacities of bipartite Hamiltonians and unitary gates IEEE Transactions on Information Theory 49, 8, 1895-1911, arXiv:quant-ph/0205057
- ²⁸ D. A. Huse, R. Nandkishore, V. Oganesyan, A. Pal, and S. L. Sondhi, *Localization protected quantum order*. Phys. Rev. B 88, 014206 (2013), arXiv:1304.1158
- ²⁹ M. P. A. Fisher, Are we quantum computers? PCTS Conference on "Statistical Mechanics out of Equilibrium," May 1, 2018