

This is the accepted manuscript made available via CHORUS. The article has been published as:

Influence of uniaxial single-ion anisotropy on the magnetic and thermal properties of Heisenberg antiferromagnets within unified molecular field theory

David C. Johnston

Phys. Rev. B **95**, 094421 — Published 17 March 2017

DOI: [10.1103/PhysRevB.95.094421](https://doi.org/10.1103/PhysRevB.95.094421)

Influence of uniaxial single-ion anisotropy on the magnetic and thermal properties of Heisenberg antiferromagnets within unified molecular field theory

David C. Johnston

Ames Laboratory and Department of Physics and Astronomy, Iowa State University, Ames, Iowa 50011

(Dated: February 22, 2017)

The influence of uniaxial single-ion anisotropy $-DS_z^2$ on the magnetic and thermal properties of Heisenberg antiferromagnets (AFMs) is investigated. The uniaxial anisotropy is treated exactly and the Heisenberg interactions are treated within unified molecular field theory (MFT) [Phys. Rev. B **91**, 064427 (2015)], where thermodynamic variables are expressed in terms of directly measurable parameters. The properties of collinear AFMs with ordering along the z axis ($D > 0$) in applied field $H_z = 0$ are calculated versus D and temperature T , including the ordered moment μ , the Néel temperature T_N , the magnetic entropy, internal energy, heat capacity and the anisotropic magnetic susceptibilities χ_{\parallel} and χ_{\perp} in the paramagnetic (PM) and AFM states. The high-field average magnetization per spin $\mu_z(H_z, D, T)$ is found, and the critical field $H_c(D, T)$ is derived at which the second-order AFM to PM phase transition occurs. The magnetic properties of the spin-flop (SF) phase are calculated, including the zero-field properties $T_N(D)$ and $\mu(D, T)$. The high-field $\mu_z(H_z, D, T)$ is determined, together with the associated spin-flop field $H_{SF}(D, T)$ at which a second-order SF to PM phase transition occurs. The free energies of the AFM, SF and PM phases are derived from which $H_z - T$ phase diagrams are constructed. For $f_J = -1$ and -0.75 , where $f_J = \theta_{pJ}/T_{NJ}$ and θ_{pJ} and T_{NJ} are the Weiss temperature in the Curie-Weiss law and the Néel temperature due to exchange interactions alone, respectively, phase diagrams in the $H_z - T$ plane similar to previous results are obtained. However, for $f_J = 0$ we find a topologically different phase diagram where a spin-flop bubble with PM and AFM boundaries occurs at finite H_z and T . Also calculated are properties arising from a perpendicular magnetic field, including the perpendicular susceptibility $\chi_{\perp}(D, T)$, the associated effective torque at low fields arising from the $-DS_z^2$ term in the Hamiltonian, the high-field perpendicular magnetization μ_{\perp} and the perpendicular critical field $H_{c\perp}$ at which the second-order AFM to PM phase transition occurs. In addition to the above results for $D > 0$, the $T_N(D)$ and ordered moment $\mu(T, D)$ for collinear AFM ordering along the x axis with $D < 0$ are determined. In order to compare the properties of the above spin systems with those of noninteracting systems with $-DS_z^2$ uniaxial anisotropy with either sign of D , Supplementary Information is provided in which results for the thermal and magnetic properties of such noninteracting spin systems are given.

I. INTRODUCTION

The presence of anisotropy in a spin system that otherwise has isotropic Heisenberg exchange interactions can significantly affect the thermal and magnetic properties of the system. The origin of the anisotropy can take various forms [1–3]. The ubiquitous magnetic dipole interaction between spins is well known. A comprehensive study of the resulting anisotropic properties of spin systems with Heisenberg interactions within molecular field theory (MFT) recently appeared [4]. Another potential source of anisotropy is anisotropy in the exchange interactions in spin space, leading, e.g., to the XY, Ising and intermediate XXZ models. The anisotropy in the magnetic susceptibility χ of noninteraction spin systems arising from single-ion magnetocrystalline anisotropy is also well known [5, 6], although a comprehensive study of the magnetic and thermal behaviors of these systems is lacking.

A MFT study of the influence of single-ion anisotropy on χ of Heisenberg spin systems was carried out in 1951 [7] using the same MFT as for calculations in 1941 of the anisotropic χ below the antiferromagnetic (AFM) ordering temperature T_{NJ} for Heisenberg spin interactions [8]. These MFT predictions are highly constrained by the re-

quirement that in the absence of the uniaxial anisotropy, the ratio $f_J = \theta_{pJ}/T_{NJ}$ of the Weiss temperature θ_{pJ} in the high-temperature Curie-Weiss law and T_{NJ} is equal to -1 , which is rarely if ever observed in practice. Here we distinguish between the Weiss temperature θ_p and Néel temperature T_N obtained in the presence of both uniaxial anisotropy and Heisenberg interactions from the above designations θ_{pJ} and T_{NJ} resulting from exchange interactions alone. Spin-wave theory has been applied to systems with single-ion anisotropy and Heisenberg interactions and the theory predicts that the anisotropy gives rise to energy gaps in the spin-wave spectra [9] in addition to modifying the spin wave branches. Spin-wave calculations have also been useful in predicting the χ and magnetic heat capacity C_{mag} of AFMs at temperatures T below their T_N [9, 10]. The influence of uniaxial single-ion anisotropy on T_N of Heisenberg spin systems was studied using Green function techniques, and was found for spins with spin angular momentum quantum number $S = 1$ on a simple-cubic lattice to be significantly stronger than inferred from MFT for small anisotropy parameters [11]. Subsequent Green function treatments for $S = 1$ showed that MFT accurately predicts T_N for large values of the single-ion anisotropy [12, 13].

In this paper we greatly extend previous work by car-

rying out a comprehensive investigation of the influence of uniaxial single-ion DS_z^2 anisotropy on the thermal and magnetic properties of local-moment Heisenberg AFMs. The anisotropy is treated exactly and the Heisenberg interactions by MFT. We obtain expressions for arbitrary values of f_J and for both positive and negative anisotropy parameters D of arbitrary magnitude. Many plots of the properties are provided including phase diagrams in the field-temperature plane. We confirm that the presence of ferromagnetic interactions in addition to the required AFM ones can result in first-order AFM to paramagnetic (PM) phase transitions for fields aligned along the AFM easy axis with $D > 0$ [14]. We also calculate the magnetic properties of systems with $D < 0$ where in-plane AFM ordering occurs.

The unified MFT used in our calculations to treat the Heisenberg interactions was recently presented for local-moment AFMs containing identical crystallographically-equivalent spins with Heisenberg interactions that does not use the concept of magnetic sublattices [15–17]. Instead, the magnetic and thermal properties are calculated simply from the interactions of a representative spin with its neighbors. Another significant advantage of this MFT is that it is formulated in terms of physically measurable quantities. These include the spin S of the local moment, f_J , T_N , $\chi(T_N)$ and θ_p in the Curie-Weiss law.

The Curie-Weiss law in the PM state at temperatures $T \geq T_N$ is written for a representative spin as

$$\chi = \frac{C_1}{T - \theta_p}, \quad (1a)$$

where

$$C_1 = \frac{g^2 S(S+1) \mu_B^2}{3k_B} \quad (1b)$$

is the single-spin Curie constant, g is the spectroscopic splitting factor (g factor), μ_B is the Bohr magneton and k_B is Boltzmann's constant. For simplicity it is assumed in this paper that the g -factor is isotropic as appropriate for s -state magnetic ions for which $g \approx 2$. For moments that are aligned along a principal axis α , g can be replaced by a variable g_α in the respective equations, where g_α is obtained theoretically and/or from experimental measurements.

The Hamiltonian associated with a representative spin i is taken to be

$$\mathcal{H} = \mathbf{S} \cdot \sum_j J_{ij} \mathbf{S}_j + g\mu_B \mathbf{S} \cdot \mathbf{H} - DS_z^2, \quad (2)$$

where the first term is the sum of the Heisenberg exchange interactions between spin i with spin operator \mathbf{S} and its neighbors \mathbf{S}_j with which it interacts with strength J_{ij} , a positive (negative) J_{ij} corresponds to AFM (ferromagnetic FM) interactions, and \mathbf{S} is in units of \hbar where \hbar is Planck's constant divided by 2π . The second term in Eq. (2) is the Zeeman interaction $-\vec{\mu}_i \cdot \mathbf{H}$ of the magnetic

moment operator $\vec{\mu}_i$ with the applied field \mathbf{H} , where this operator is written in terms of \mathbf{S} as

$$\vec{\mu}_i = -g\mu_B \mathbf{S} \quad (3)$$

and the negative sign originates from the negative charge on the electron which is usually taken to be a plus sign in the literature. The third term in Hamiltonian (2) is the uniaxial single-ion anisotropy with respect to the uniaxial z axis. The negative sign preceding this term is conventional and results in collinear AFM ordering along the z -axis for $D > 0$. The present paper is devoted to studying the influence of this term on the thermal and magnetic properties of Heisenberg spin systems.

The theory needed for the calculations of the thermal and magnetic properties with the Heisenberg interactions treated by the unified MFT is given in Sec. II. This section includes the general expression for the exchange field expressed in terms of the MFT variables in Refs. [15, 16], the magnetic moment operators needed to calculate the thermal-average moments, expressions for the Néel and Weiss temperatures due to Heisenberg exchange interactions by themselves, treatment of the special case of two-sublattice AFM structures, the definitions of the dimensionless magnetic susceptibilities, the expressions used to calculate the magnetic entropy, internal energy, Helmholtz free energy and heat capacity within the context of MFT, and the second-order perturbation theory for both integer and half-integer spins that is used to provide formulas for the perpendicular susceptibilities of various spin configurations. The parallel susceptibility χ_{\parallel} is defined as the magnetic susceptibility parallel to the easy axis of a collinear AFM taken to be the z -axis for $D > 0$, and the perpendicular susceptibility χ_{\perp} measured with the applied field perpendicular to the easy axis, taken to be the x axis.

The remainder of the paper presents applications of the theory in Sec. II to the influences of the quantum uniaxial anisotropy on the thermal and magnetic properties of various Heisenberg spin configurations within the unified MFT, mostly for $D > 0$. Many plots of the predicted properties versus T and/or \mathbf{H} are provided. The $\chi_{\parallel}(D, T)$ and $\chi_{\perp}(D, T)$ behaviors are obtained for the paramagnetic (PM) state in Sec. III for both integer and half-integer spins, where second-order perturbation theory is used to derive $\chi_{\perp}(D, T)$. The ordered moment in $H = 0$ versus temperature, the Néel temperature versus D and the thermal properties of collinear AFMs with $D > 0$ are studied versus T and D in Sec. IV.

The properties of collinear AFMs with $D > 0$ in parallel fields are obtained in Sec. V, including calculations of $\chi_{\parallel}(D, T)$ and the parallel magnetization in high fields, together with the associated critical fields (H_c) for transitions from the AFM to the PM state versus T . The staggered magnetization (the AFM order parameter) versus H_z and $D > 0$ is also obtained.

Section VI is devoted to a study of the spin-flop (SF) phase with $D > 0$, where the ordered moments are flopped over from the collinear AFM phase along the

z axis into two sublattices that make equal angles with the z axis. In this section the zero-field Néel temperature and ordered moment of the SF phase versus T and D are calculated, and the magnetization versus high applied H_z field determined. From the latter calculation the spin-flop field $H_{\text{SF}}(D, T)$ for the second-order transition from the SF to the PM phase is found.

In Sec. VII the free energies of the AFM and SF phases versus T and H_z are calculated for representative spin $S = 1$ and $D = 0.5k_B T_{\text{NJ}}$. From a comparison of their free energies, the first-order AFM to SF transition line in the $T - H_z$ plane is found. Then together with the previous calculations of $H_c(D, T)$ of the AFM phase and $H_{\text{SF}}(D, T)$ of the SF phase, exemplary $H_z - T$ phase diagrams are constructed for $S = 1$ and $D = 0.5k_B T_{\text{NJ}}$ with $f_J = -1, -0.75$ and 0 . The phase diagrams for $f_J > -1$ correspond to the introduction of ferromagnetic exchange interactions between the spins. For $f_J = -1$ and -0.75 we obtain phase diagrams of the well-known type. However, for $f_J = 0$ we find a topological change in the phase diagram where the spin-flop phase appears as a bubble in the $H_z - T$ plane at finite H_z and T .

In Sec. VIII the effects of fields H_x applied perpendicular to the easy axis of a collinear AFM with $D > 0$ are discussed. Here we calculate $\chi_{\perp}(D, T)$ using the second-order perturbation theory in Sec. II. Expressions for the Weiss temperature in the Curie-Weiss law (1), the effective torque and the anisotropy constant K_1 associated with the uniaxial anisotropy at low fields are also obtained. The latter expression agrees with a previous result at $T = 0$ obtained using a different approach [18]. We also determine the T dependence of K_1 . The high-field perpendicular magnetization is then calculated and the critical field $H_{c\perp}(D, T)$ for the second-order transition from the canted AFM state to the PM state determined. In contrast to most previous MFT treatments of μ_{\perp} versus H_{\perp} (e.g., [16]), we find that both the ordered moment and μ_{\perp}/H_{\perp} at a given T in the AFM state depend on H_{\perp} when $D > 0$. In Sec. IX collinear AFM ordering along the transverse x axis with $D < 0$ is discussed, where the Néel temperature and ordered moment in the AFM state versus D and T in $H = 0$ are calculated.

A brief summary of the results of this paper is given in Sec. X. In order to compare these results with those for noninteracting spin systems as done in the main text, the thermal and magnetic properties of spin systems with no spin interactions but with uniaxial single-ion anisotropy including plots of these properties versus T and/or H are described in the Supplementary Information [19].

II. THEORY

The expressions in this section involving the unified MFT are either quoted from or derived from those in Refs. [15, 16].

A. Exchange Field and Hamiltonian

The basis states of the Hilbert space used for the Hamiltonian eigenfunctions in this paper for spin S are $|S, S_z\rangle$, with z components of the spin angular momentum $S_z \equiv m_S = -S, -S+1, \dots, S$. Since the expectation value $\langle S_z^2 \rangle = 1/4$ for the two values $m_S = \pm 1/2$ of the spin magnetic quantum number for $S = 1/2$, the DS_z^2 single-ion anisotropy term in Eq. (2) is a constant and hence produces no anisotropy for spins $S = 1/2$.

Within MFT, one approximates the exchange interactions J_{ij} of a given spin i with its neighbors j in Eq. (2) by an effective molecular (or exchange) field

$$\mathbf{H}_{\text{exch } i} = -\frac{1}{g^2 \mu_B^2} \sum_j J_{ij} \vec{\mu}_j, \quad (4a)$$

where $\vec{\mu}_j$ is the thermal-average moment of spin j . A moment $\vec{\mu}$ can arise from exchange interactions, an applied field or both. We will therefore often refer to such thermal-average moments as simply “ordered moments”. The exchange field is treated as if it were an applied field. The component of the exchange field parallel to moment $\vec{\mu}_i$ is

$$H_{\text{exch } i} = \hat{\mu}_i \cdot \mathbf{H}_{\text{exch } i} = \frac{1}{g^2 \mu_B^2} \sum_j J_{ij} \mu_j \cos \alpha_{ji}, \quad (4b)$$

where α_{ji} is the angle between $\vec{\mu}_j$ and $\vec{\mu}_i$ in the ordered and/or field-induced state. In $\mathbf{H} = 0$, due to their crystallographic equivalence all ordered moments have the same magnitude defined as μ_0 , in which case $\alpha_{ji} \equiv \phi_{ji}$. The ϕ_{ji} are given by the assumed magnetic structure in either the AFM or PM state.

Using Eqs. (2) and (3), within MFT the Hamiltonian associated with a representative spin including the \mathbf{H} , \mathbf{H}_{exch} and DS_z^2 terms is

$$\mathcal{H} = -\vec{\mu}_i \cdot \mathbf{B}_i - DS_z^2 = g\mu_B \mathbf{S} \cdot \mathbf{B}_i - DS_z^2, \quad (5a)$$

where

$$\mathbf{B}_i = \mathbf{H}_{\text{exch } i} + \mathbf{H} \quad (5b)$$

is the local magnetic induction at the position of spin i . The \mathbf{B} and \mathbf{H} are normalized here according to

$$\mathbf{b} \equiv \frac{g\mu_B \mathbf{B}}{k_B T_{\text{NJ}}}, \quad \mathbf{h} \equiv \frac{g\mu_B \mathbf{H}}{k_B T_{\text{NJ}}}, \quad (6)$$

where T_{NJ} is the Néel temperature for an assumed magnetic structure in $H = 0$ that would occur due to the exchange interactions alone as derived in Sec. II C below. In terms of these reduced variables, one has

$$\mathbf{b}_i = \mathbf{h}_{\text{exch } i} + \mathbf{h}. \quad (7)$$

All energies are also normalized by $k_B T_{\text{NJ}}$, so the reduced Hamiltonian obtained from Eq. (5a) is

$$\frac{\mathcal{H}}{k_B T_{\text{NJ}}} = \mathbf{S} \cdot \mathbf{b}_i - dS_z^2, \quad (8)$$

where the reduced anisotropy constant d is

$$d \equiv \frac{D}{k_B T_{NJ}}. \quad (9)$$

The $2S + 1$ reduced energy eigenvalues of the Hamiltonian (8) for a given spin S are denoted as

$$\epsilon_n = \frac{E_n}{k_B T_{NJ}} \quad (n = 1, 2, \dots, 2S + 1), \quad (10)$$

where

$$\epsilon_n = \epsilon_n(h_\alpha, d, S) \quad (11)$$

and $\alpha = x$ or z here. Within MFT, the final expressions for the energy eigenvalues are in general temperature dependent due to the temperature dependence of the ordered and/or field-induced moments contained in them that are solved for as described for different cases in subsequent sections.

B. Magnetic Moment Operators and Thermal-Average Components of the Magnetic Moment

In this paper, we consider ordered moments lying either along the z axis as in collinear magnetic ordering along this axis, or in the $x - z$ plane as when a perpendicular field H_x is applied to a collinear AFM structure that is aligned along the z axis in $H = 0$. The $x - z$ plane ordered-moment alignment also applies to the spin-flop phase where in zero field the ordered moments are aligned along the x axis, and tilt towards the z axis in the presence of a field H_z along the z axis. For collinear moment alignments along the z axis, the exchange field $\mathbf{H}_{\text{exch}i}$ seen by a representative spin i is also oriented along the z axis, whereas for both the spin-flop phase and the AFM phase with an easy z axis in a perpendicular $\mathbf{H} = H_x \hat{\mathbf{i}}$, $\mathbf{H}_{\text{exch}i}$ has components along both the x and z axes in general.

In general, the eigenvalues of Hamiltonian (5a) thus contain both x and z components μ_{ix} and μ_{iz} of the central ordered moment $\vec{\mu}_i$ which must both be solved for. We therefore define magnetic moment operators μ_{nx}^{op} and μ_{nz}^{op} in terms of the energy eigenvalues E_n of Hamiltonian (5a) as

$$\mu_{n\alpha}^{\text{op}} = -\frac{\partial E_n}{\partial B_\alpha} \quad (\alpha = x, z), \quad (12)$$

where B_x and B_z are the x and z components of the magnetic induction \mathbf{B} in Eq. (5b), respectively. It is convenient to define dimensionless reduced magnetic moments

$$\bar{\mu} = \frac{\mu}{\mu_{\text{sat}}}, \quad (13a)$$

where the saturation moment μ_{sat} is

$$\mu_{\text{sat}} = gS\mu_B. \quad (13b)$$

In terms of the reduced variables in Eqs. (6), (10) and (13), the magnetic moment operators (12) become

$$\bar{\mu}_{n\alpha}^{\text{op}} = -\frac{1}{S} \frac{\partial \epsilon_n}{\partial b_\alpha}. \quad (14)$$

The thermal-average values $\bar{\mu}_\alpha$ are calculated self-consistently from the conventional expression

$$\bar{\mu}_\alpha = \frac{1}{Z_S} \sum_{n=1}^{2S+1} \bar{\mu}_\alpha^{\text{op}} e^{-\epsilon_n/t} = -\frac{1}{SZ_S} \sum_{n=1}^{2S+1} \frac{\partial \epsilon_n}{\partial b_\alpha} e^{-\epsilon_n/t}, \quad (15a)$$

where the reduced temperature t is

$$t = \frac{T}{T_{NJ}} \quad (15b)$$

and the partition function is

$$Z_S = \sum_{n=1}^{2S+1} e^{-\epsilon_n/t}. \quad (15c)$$

If both $\bar{\mu}_x$ and $\bar{\mu}_z$ are nonzero, then Eq. (15a) becomes two simultaneous equations in these two variables from which the solutions to both $\bar{\mu}_x$ and $\bar{\mu}_z$ are obtained. If all moments and fields are aligned along the z axis, then $\epsilon_n \rightarrow \epsilon(m_S)$ and the above sums over n become sums over the spin magnetic quantum number $m_S = -S$ to S in integer increments.

C. Néel and Weiss Temperatures from Exchange Interactions Only

The AFM transition temperature T_{NJ} in $H = 0$ and the Weiss temperature θ_{pJ} due to exchange interactions between spins of the same magnitude are given by

$$T_{NJ} = -\frac{S(S+1)}{3k_B} \sum_j J_{ij} \cos \phi_{ji}, \quad (16a)$$

$$\theta_{pJ} = -\frac{S(S+1)}{3k_B} \sum_j J_{ij}, \quad (16b)$$

where the sums are over all neighbors j of a given central spin i and the subscript J on the left sides signifies that these quantities arise from exchange interactions only, and ϕ_{ji} is the angle between moments j and i in the AFM structure at $T < T_{NJ}$. The exchange field component in the direction of representative ordered moment $\vec{\mu}_i$ in $H = 0$ is

$$H_{\text{exch}0} = \frac{T_{NJ}}{C_1} \mu_0 = \frac{3k_B T_{NJ}}{g\mu_B(S+1)} \bar{\mu}_0. \quad (17)$$

where the index i has been dropped because the exchange field is the same for each spin since they are assumed to be identical and crystallographically equivalent and the

subscript 0 in $\bar{\mu}_0 \equiv \bar{\mu}_i$ means that it is a zero-field property. The dimensionless reduced fields h and b associated with the field H and B are defined as

$$h = \frac{g\mu_B H}{k_B T_{NJ}}, \quad b = \frac{g\mu_B B}{k_B T_{NJ}}. \quad (18)$$

Thus Eqs. (17) and (18) give the magnitude of the reduced exchange field in the direction of each of the ordered moments in any AFM state with $H = 0$ as

$$h_{\text{exch}0} = \frac{3\bar{\mu}_0}{S+1} \quad (\text{AFM state, } H = 0). \quad (19)$$

D. Two-Sublattice Collinear AFM Structures

Magnetic structures are studied later consisting of equal numbers of spins on two sublattices where all moments $\vec{\mu}_i$ having the same magnitude and direction are on the same (s) sublattice and the equal number of other moments $\vec{\mu}_j$ with a different magnitude and direction are on the different (d) sublattice.

For the special case of a collinear AFM in $H = 0$ where the moments on the two sublattices s and d have the same magnitude but are antiparallel in direction, Eqs. (16) give

$$T_{NJ} = -\frac{S(S+1)}{3k_B} \left(\sum_j^s J_{ij} - \sum_j^d J_{ij} \right), \quad (20a)$$

$$\theta_{pJ} = -\frac{S(S+1)}{3k_B} \left(\sum_j^s J_{ij} + \sum_j^d J_{ij} \right). \quad (20b)$$

Solving Eqs. (20) for the two sums gives

$$\sum_j^s J_{ij} = -\frac{3k_B T_{NJ}(1+f_J)}{2S(S+1)}, \quad (21a)$$

$$\sum_j^d J_{ij} = \frac{3k_B T_{NJ}(1-f_J)}{2S(S+1)}, \quad (21b)$$

where we used the definition

$$f_J = \frac{\theta_{pJ}}{T_{NJ}}. \quad (21c)$$

Equations (21) allow replacement of the respective sums wherever they occur by the more physically relevant parameters T_{NJ} and θ_{pJ} . One has $-\infty < f_J < 1$ for AFMs and $f_J = 1$ for FMs.

From Eq. (4a), the exchange field seen by central moment $\vec{\mu}_i$ in $H = 0$ in a two-sublattice AFM is given in general by

$$\mathbf{H}_{\text{exchi}} = -\frac{1}{g^2\mu_B^2} \left(\vec{\mu}_i \sum_j^s J_{ij} + \vec{\mu}_j \sum_j^d J_{ij} \right). \quad (22a)$$

Then Eqs. (21) give

$$\mathbf{H}_{\text{exchi}} = \frac{3k_B T_{NJ}}{2g^2\mu_B^2 S(S+1)} [\vec{\mu}_i(1+f_J) - \vec{\mu}_j(1-f_J)]. \quad (22b)$$

Using Eqs. (18), the reduced exchange field seen by $\vec{\mu}_i$ is obtained from Eq. (22b) as

$$\begin{aligned} \mathbf{h}_{\text{exchi}} &= \frac{3}{2g\mu_B S(S+1)} [\vec{\mu}_i(1+f_J) - \vec{\mu}_j(1-f_J)] \\ &= \frac{3}{2(S+1)} [\vec{\mu}_i(1+f_J) - \vec{\mu}_j(1-f_J)] \end{aligned} \quad (22c)$$

For collinear AFM ordering along a principal axis in $H = 0$, one has $\vec{\mu}_j = -\vec{\mu}_i$, yielding Eq. (19), whereas in the paramagnetic (PM) state with $\vec{\mu}_j = \vec{\mu}_i$, Eq. (22c) yields

$$\mathbf{h}_{\text{exchi}} = \frac{3f_J \vec{\mu}_i}{S+1} \quad (\text{PM state}). \quad (22d)$$

This may be compared with Eq. (19) where the factor f_J does not appear.

E. Magnetic Susceptibilities

As noted above, we define μ_α as the thermal-average moment per spin induced by an applied field H_α and/or exchange field $H_{\text{exch}\alpha}$ in the α principal-axis direction ($\alpha = z, x$ in this paper). The magnetic susceptibility per spin χ_α for the α direction is rigorously defined for nonferromagnetic materials as

$$\chi_\alpha = \lim_{H_\alpha \rightarrow 0} \frac{\mu_\alpha}{H_\alpha}. \quad (23)$$

For calculations with an infinitesimal H_α applied to a PM or to an AFM-ordered spin system such as in the perturbation-theory calculations outlined in Sec. II G below, one has

$$\chi_\alpha = \frac{\mu_\alpha}{H_\alpha}. \quad (24)$$

We define dimensionless reduced susceptibilities $\bar{\chi}_\alpha$ as

$$\bar{\chi}_\alpha \equiv \frac{\chi_\alpha T_{NJ}}{C_1} = \left(\frac{3}{S+1} \right) \frac{\bar{\mu}_\alpha}{h_\alpha}, \quad (25)$$

where C_1 is the single-spin Curie constant in Eq. (1b) and T_{NJ} is given in Eq. (16a). The second equality is in terms of the more convenient reduced parameters h_α and $\bar{\mu}_\alpha$ defined as in Eqs. (6) and (13a), respectively.

F. Magnetic Entropy, Internal Energy, Helmholtz Free Energy and Heat Capacity

As noted above, when an exchange field is present the eigenenergies of the reduced MFT Hamiltonian (8) are temperature dependent once the temperature-dependent ordered and/or induced moment $\vec{\mu}$ values are determined as described for various situations later. Therefore the standard statistical-mechanical expression $S_{\text{mag}} =$

$-\partial F_{\text{mag}}/\partial T$ to derive the magnetic entropy $S_{\text{mag}}(T)$ from the magnetic Helmholtz free energy $F_{\text{mag}}(T)$ gives incorrect results. However, S_{mag} , F_{mag} and the magnetic internal energy U_{mag} are state functions and can therefore be correctly calculated directly once the temperature dependence of the ordered moments is calculated. Then the magnetic heat capacity $C_{\text{mag}}(T)$ can be derived from them.

After the exchange interactions between a representative spin i and its neighbors are taken into account by approximating them by an effective exchange field within MFT and $\vec{\mu}_i(t)$ is determined, the system can be considered to consist of noninteracting spins. Then $S_{\text{mag}}(t)$ per spin for fixed d and S can be calculated from the Boltzmann expression

$$\frac{S_{\text{mag}}(t)}{k_B} = - \sum_{n=1}^{2S+1} P_n(t) \ln P_n(t), \quad (26a)$$

$$P_n(t) = \frac{1}{Z_S(t)} e^{-\epsilon_n(t)/t}, \quad (26b)$$

$$Z_S(t) = \sum_{n=1}^{2S+1} e^{-\epsilon_n(t)/t}, \quad (26c)$$

where $\epsilon_n(t)$ are the reduced eigenenergies of the reduced Hamiltonian (8) and $P_n(t)$ is the probability that a spin is in eigenstate n at reduced temperature t . The reduced magnetic internal energy u_{mag} per spin is obtained from

$$u_{\text{mag}}(t) \equiv \frac{U_{\text{mag}}(t)}{k_B T_{NJ}} = \frac{1}{Z_S(t)} \sum_{n=1}^{2S+1} \epsilon_n e^{-\epsilon_n(t)/t}. \quad (27)$$

Once numerical values of $S_{\text{mag}}(t)$ or $u_{\text{mag}}(t)$ are calculated, the reduced magnetic heat capacity per mole of spins can be obtained from either

$$\frac{C_{\text{mag}}(t)}{R} = t \frac{d[S_{\text{mag}}(t)/R]}{dt}, \quad (28a)$$

or

$$\frac{C_{\text{mag}}(t)}{R} = \frac{du_{\text{mag}}(t)}{dt} \quad (28b)$$

where R is the molar gas constant. The reduced Helmholtz free energy per spin $f_{\text{mag}}(t)$ is obtained from the above single-spin results from either

$$f_{\text{mag}}(t) \equiv \frac{F_{\text{mag}}(t)}{k_B T_{NJ}} = -t \ln Z_S(t) \quad (29a)$$

or

$$f_{\text{mag}}(t) = u_{\text{mag}}(t) - t[S_{\text{mag}}(t)/k_B]. \quad (29b)$$

G. Generic Perturbation Theory for an Infinitesimal Perpendicular Magnetization

The parallel axis is assumed here to be the z axis and the perpendicular axis is taken to be the x axis. We consider a generic magnetic induction B_x seen by a representative spin that can be comprised of either an exchange

field or an applied field or both and B_z which can arise from exchange interactions. All spins respond identically to B_x because they are identical and crystallographically equivalent by assumption. The Hamiltonian associated with a representative spin is

$$\mathcal{H} = -\vec{\mu} \cdot \mathbf{B} - DS_z^2 = g\mu_B(B_x S_x + B_z S_z) - DS_z^2. \quad (30a)$$

The unperturbed and perturbed parts of the Hamiltonian $\mathcal{H} = \mathcal{H}_0 + \mathcal{H}'$ are respectively

$$\mathcal{H}_0 = g\mu_B B_z S_z - DS_z^2, \quad (30b)$$

$$\mathcal{H}' = g\mu_B B_x S_x = \frac{g\mu_B B_x}{2}(S_+ + S_-), \quad (30c)$$

where S_+ and S_- are raising and lowering operators on the z components of the basis states $|S, S_z\rangle$, which we abbreviate as $|S_z\rangle$ for an assumed value of the spin S . The unperturbed eigenenergies obtained from Eq. (30b) are

$$E_0(m_S) = g\mu_B B_z m_S - Dm_S^2, \quad (31)$$

where m_S is the spin magnetic quantum number. In order to apply the theory given in the following to a specific case, one must first derive the Hamiltonian per spin for that case and from that obtain the expressions for B_x and/or B_z in Eqs. (30).

The perturbation theory for integer and half-integer spins to second order is different in general, because for half-integer spins the matrix elements $\langle \pm \frac{1}{2} | \mathcal{H}' | \mp \frac{1}{2} \rangle$ are nonzero but the unperturbed eigenenergies of the $|\frac{1}{2}\rangle$ and $|- \frac{1}{2}\rangle$ states are the same if B_z in Eq. (31) is zero; hence these two states associated with half-integer spins must then be treated by degenerate perturbation theory. On the other hand, if $B_z > 0$, integer and half-integer spins can be treated using the same formulas. In the following two sections we discuss the perturbation theory for these two cases separately. The generic theory presented here in the context of MFT applies both to noninteracting spins and to spins interacting by arbitrary sets of Heisenberg exchange interactions.

1. Integer Spins with $B_z \geq 0$ and Half-Integer Spins with $B_z > 0$

The nonzero matrix elements of \mathcal{H}' are

$$\langle m_S \pm 1 | \mathcal{H}' | m_S \rangle = \frac{g\mu_B B_x}{2} \sqrt{S(S+1) - m_S(m_S \pm 1)},$$

which are zero if $m_S = \pm S$, respectively. Hence the first-order corrections to the eigenenergies are zero. The eigenenergies of \mathcal{H}' at second order in B_x are

$$E_2(m_S) = -\frac{g^2 \mu_B^2 B_x^2}{2} K(m_S), \quad (32a)$$

$$K(m_S) = \frac{1}{2} \left[\frac{S(S+1) - m_S(m_S+1)}{g\mu_B B_z - D(2m_S+1)} - \frac{S(S+1) - m_S(m_S-1)}{g\mu_B B_z - D(2m_S-1)} \right]. \quad (32b)$$

The magnetic moment operators $\mu_x^{\text{op}}(m_S)$ associated with these eigenenergies are obtained using Eq. (12) as

$$\mu_x^{\text{op}}(m_S) = -\frac{\partial E_2(m_S)}{\partial B_x} = g^2 \mu_B^2 B_x K(m_S). \quad (33)$$

Since these $\mu_x^{\text{op}}(m_S)$ operators are proportional to B_x , the associated moments are all induced by this field.

Weighting the magnetic moments according to the Boltzmann distribution yields the thermal-average μ_x to first order in B_x as

$$\mu_x = \frac{1}{Z_S} \sum_{m_S=-S}^S \mu_x^{\text{op}}(m_S) e^{-E(m_S)/k_B T} \quad (34a)$$

$$= \frac{g^2 \mu_B^2 B_x}{Z_S} \sum_{m_S=-S}^S K(m_S) e^{-E_0(m_S)/k_B T},$$

$$Z_S = \sum_{m_S=-S}^S e^{-E_0(m_S)/k_B T}, \quad (34b)$$

where $E_0(m_S)$ is given in Eq. (31). This is more compactly written as

$$\mu_x = g^2 \mu_B^2 B_x F_{x1}, \quad (34c)$$

$$F_{x1} = \frac{1}{Z_S} \sum_{m_S=-S}^S K(m_S) e^{-E_0(m_S)/k_B T}.$$

In terms of the reduced variables introduced in Sec. II that are more appropriate and useful when Heisenberg exchange interactions are present, Eqs. (31), (32b) and (34c) become

$$\epsilon_0(m_S) = b_z m_S - d m_S^2, \quad (35a)$$

$$K(m_S) = \frac{1}{2} \left[\frac{S(S+1) - m_S(m_S+1)}{b_z - d(2m_S+1)} - \frac{S(S+1) - m_S(m_S-1)}{b_z - d(2m_S-1)} \right], \quad (35b)$$

$$\bar{\mu}_x = b_x F_{x1}, \quad (35c)$$

$$F_{x1} = \frac{1}{S Z_S} \sum_{m_S=-S}^S K(m_S) e^{-\epsilon_0(m_S)/t}, \quad (35d)$$

$$Z_S = \sum_{m_S=-S}^S e^{-\epsilon_0(m_S)/t}. \quad (35e)$$

If $b_z = 0$, $K(m_S)$ in Eq. (35b) simplifies to

$$K(m_S) = \frac{S(S+1) + m_S^2}{d(4m_S^2 - 1)} \quad (35f)$$

($b_z = 0$, integer spins only).

The definitions of the above variables are summarized as

$$\epsilon_0 = \frac{E_0}{k_B T_{NJ}} \quad b_\alpha = \frac{g \mu_B B_\alpha}{k_B T_{NJ}}, \quad d = \frac{D}{k_B T_{NJ}}, \quad (36)$$

$$\bar{\mu}_x = \frac{\mu_x}{\mu_{\text{sat}}}, \quad \mu_{\text{sat}} = g S \mu_B, \quad t = \frac{T}{T_{NJ}}.$$

2. Half-Integer Spins with $B_z = 0$

For half-integer spins $S = 3/2, 5/2, \dots$ with $B_z = 0$, we first diagonalize the $m_S = \pm 1/2$ subspace with respect to \mathcal{H}' in Eq. (30c), which yields the symmetric (+) and antisymmetric (−) eigenfunctions

$$|\pm\rangle = \frac{1}{\sqrt{2}} [|1/2\rangle \pm |-1/2\rangle]. \quad (37)$$

The nonzero matrix elements involving these $|\pm\rangle$ states are

$$\langle \pm | S_z^2 | \pm \rangle = \frac{1}{4}, \quad (38)$$

$$\langle \pm | \mathcal{H}' | \pm \rangle = \pm \frac{g \mu_B B_x}{2} \sqrt{S(S+1) + 1/4},$$

$$\langle 3/2 | \mathcal{H}' | \pm \rangle = \frac{g \mu_B B_x}{2\sqrt{2}} \sqrt{S(S+1) - 3/4},$$

$$\langle -3/2 | \mathcal{H}' | \pm \rangle = \pm \frac{g \mu_B B_x}{2\sqrt{2}} \sqrt{S(S+1) - 3/4}.$$

where the first and third sets of matrix elements are twofold degenerate. The eigenenergies of the $|\pm\rangle$ states to second order in B_x are

$$E(\pm) = -\frac{D}{4} \pm \frac{g \mu_B B_x}{2} \sqrt{S(S+1) + 1/4} + \frac{g^2 \mu_B^2 B_x^2}{8} \left[\frac{S(S+1) - 3/4}{D} \right]. \quad (39)$$

The magnetic moment operators for these states are

$$\begin{aligned} \mu_x^{\text{op}}(\pm) &= -\frac{\partial E(\pm)}{\partial B_x} \\ &= \mp \frac{g \mu_B}{2} \sqrt{S(S+1) + 1/4} \\ &\quad - \frac{g^2 \mu_B^2 B_x}{4} \left[\frac{S(S+1) - 3/4}{D} \right]. \end{aligned} \quad (40)$$

The first term corresponds to a permanent magnetic moment and the second to a magnetic moment induced by B_x . The thermal-average moments $\mu_x(\pm)$ of the $|\pm\rangle$ states to first order in B_x are

$$\begin{aligned} \mu_x(\pm) &= \frac{1}{Z_S} \left[\mu_x^{\text{op}}(+) e^{-E(+)/k_B T} + \mu_x^{\text{op}}(-) e^{-E(-)/k_B T} \right] \\ &= g^2 \mu_B^2 B_x F_{x2}, \quad (41) \\ F_{x2} &= \frac{e^{D/4k_B T}}{2Z_S} \left[\frac{S(S+1) + 1/4}{k_B T} - \frac{S(S+1) - 3/4}{D} \right], \end{aligned}$$

where the partition function Z_S is again given by Eq. (34b).

The contributions of the remaining $m_S = \pm 3/2, \pm 5/2, \dots, \pm S$ states to μ_x are the same as those for integer spins, given by Eq. (34c) as

$$\mu_x(m_S \geq 3/2) \equiv g^2 \mu_B^2 B_x F_{x3}, \quad (42)$$

$$F_{x3} = \frac{2}{Z_S} \sum_{m_S=3/2}^S K(m_S) e^{-E_0(m_S)/k_B T},$$

where $K(m_S)$ is given in Eq. (32b) and $E_0(m_S)$ in Eq. (31). Adding the two contributions (41) and (42) gives the total thermal-average x -axis magnetic moment of representative spin i as

$$\begin{aligned}\mu_x &= g^2 \mu_B^2 B_x F_{x4}, \\ F_{x4} &= F_{x2} + F_{x3}.\end{aligned}\quad (43)$$

When Heisenberg exchange interactions are present, the above results in Eqs. (41)–(43) for half-integer spins are better expressed in terms of reduced variables as

$$\bar{\mu}_x = b_x F_{x4}, \quad (44a)$$

$$F_{x4} = F_{x2} + F_{x3}, \quad (44b)$$

$$F_{x2} = \frac{e^{d/4t}}{2SZ_S} \left[\frac{S(S+1) + 1/4}{t} - \frac{S(S+1) - 3/4}{d} \right], \quad (44c)$$

$$F_{x3} = \frac{2}{SZ_S} \sum_{m_S=3/2}^S K(m_S) e^{-\epsilon_0(m_S)/t}, \quad (44d)$$

where $\epsilon_0(m_S)$ and $K(m_S)$ are given in Eqs. (35a) and (35b), respectively, and the variable definitions are summarized in Eqs. (36).

III. MAGNETIC SUSCEPTIBILITY IN THE PARAMAGNETIC STATE WITH $D > 0$

In the PM state the moments induced by a field in a principal axis direction are parallel to each other and to the applied field. The exchange field is also oriented in this direction.

A. Parallel Susceptibility

Here we consider the case $D > 0$ with an infinitesimal field aligned along the uniaxial parallel z -axis direction. According to Eqs. (7) and (22d), the reduced magnetic induction seen by a each spin is given by

$$b_z = \frac{3f_J \bar{\mu}_z}{S+1} + h_z. \quad (45)$$

The reduced Hamiltonian (8) for each spin is diagonal with reduced energy eigenvalues

$$\epsilon(m_S) = \left(\frac{3f_J \bar{\mu}_z}{S+1} + h_z \right) m_S - dm_S^2. \quad (46)$$

The operator $\bar{\mu}_z^{\text{op}}$ is given by Eqs. (14), (45) and (46) as

$$\bar{\mu}_z^{\text{op}} = -\frac{1}{S} \frac{\partial \epsilon(m_S)}{\partial b_z} = -\frac{m_S}{S}. \quad (47)$$

The reduced thermal-average $\bar{\mu}_z$ is then obtained from Eq. (15a) as

$$\bar{\mu}_z = -\frac{1}{SZ_S} \sum_{m_S=-S}^S m_S e^{-\epsilon(m_S)/t}, \quad (48a)$$

$$Z_S = \sum_{m_S=-S}^S e^{-\epsilon(m_S)/t}. \quad (48b)$$

Equations (46)–(48) are valid for arbitrary values of $h_z > 0$, d and $f_J < 1$, but here we only consider infinitesimal h_z and $\bar{\mu}_z$. Using Eqs. (45) and (46), expanding Eqs. (48) to first order in h_z and $\bar{\mu}_z$ and then solving for $\bar{\mu}_z$ gives

$$\bar{\mu}_z = \frac{\left(\frac{S+1}{3}\right) h_z}{\frac{(S+1)t}{3F_z} - f_J}, \quad (49a)$$

$$F_z(d, t) = \frac{1}{SZ_S} \sum_{m_S=-S}^S m_S^2 e^{dm_S^2/t}, \quad (49b)$$

$$Z_S = \sum_{m_S=-S}^S e^{dm_S^2/t}. \quad (49c)$$

The reduced parallel susceptibility is obtained from Eqs. (25) and (49a) as

$$\bar{\chi}_{\parallel} \equiv \frac{\chi_z T_{NJ}}{C_1} = \frac{1}{\frac{(S+1)t}{3F_z} - f_J} \quad (\text{PM state}). \quad (50)$$

In the limit of high t , one obtains a Curie law with $\bar{\chi}_{\parallel} = 1/t$, irrespective of d , S and f_J .

Converting Eq. (49a) to unreduced variables gives

$$\chi_{\parallel} \equiv \frac{\mu_z}{H_z} = \frac{C_1}{\frac{T}{F(d,t)} - \theta_{pJ}}, \quad (51)$$

where C_1 is the single-spin Curie constant in Eq. (1b). If $d = 0$ one obtains

$$\chi_{\parallel} = \frac{C_1}{T - \theta_{pJ}}, \quad (52)$$

which is the Curie-Weiss law for Heisenberg exchange interactions with no uniaxial anisotropy as required. At high temperatures, Eq. (51) yields the Curie-Weiss law

$$\chi_{\parallel} = \frac{C_1}{T - \theta_{p\parallel}} \quad (\text{PM state}), \quad (53a)$$

$$\theta_{p\parallel} = \theta_{pJ} + \theta_{pD\parallel}, \quad (53b)$$

$$\theta_{pD\parallel} = \left(\frac{D}{k_B} \right) \frac{(2S-1)(2S+3)}{15}. \quad (53c)$$

The expression for $\theta_{pD\parallel}$ arising from the single-ion anisotropy is identical to that found in the Supplementary Information [19] in the absence of exchange interactions. Thus the Weiss temperatures from the exchange

and single-ion anisotropies are additive. This is also found to be the case for magnetic dipole interactions combined with exchange interactions [4]. Equation (53c) yields $\theta_{pD\parallel} = 0$ if $S = 1/2$ as required.

Because the χ anisotropy tensor in the PM state arising from single-ion anisotropy is traceless, one can immediately give the expression for the Weiss temperature associated with χ_{\perp} that is measured along an axis perpendicular to the parallel easy (z) axis of a uniaxial collinear AFM. From Eq. (53c) one obtains

$$\theta_{pD\perp} = -\frac{\theta_{pD\parallel}}{2} = -\left(\frac{D}{k_B}\right) \frac{(2S-1)(2S+3)}{30}. \quad (54)$$

This is confirmed by explicit calculations of the PM $\chi_{\perp}(T)$ in the following section.

B. Perpendicular Susceptibility

According to Eqs. (7) and (22d), the reduced magnetic induction seen by each spin is in the x direction and contains both exchange field and applied field parts, given by

$$b_x = \frac{3f_J\bar{\mu}_x}{S+1} + h_x, \quad (55)$$

where $\bar{\mu}_x$ is the reduced thermal-average moment in the x direction.

1. Integer Spins

To solve for χ_{\perp} we use Eqs. (35) and set $b_z = 0$. The expressions in Eqs. (35) appropriate to the present case are

$$\epsilon_0(m_S) = -dm_S^2, \quad (56a)$$

$$K(m_S) = \frac{S(S+1) + m_S^2}{d(4m_S^2 - 1)}, \quad (56b)$$

$$\bar{\mu}_x = b_x F_{x1}, \quad (56c)$$

$$F_{x1} = \frac{1}{SZ_S} \sum_{m_S=-S}^S K(m_S) e^{dm_S^2/t}, \quad (56d)$$

$$Z_S = \sum_{m_S=-S}^S e^{dm_S^2/t}. \quad (56e)$$

(integer spins).

The reduced x -axis moment per spin $\bar{\mu}_x$ is obtained from Eqs. (55) and (56c) as

$$\bar{\mu}_x = b_x F_{x1} = \left(\frac{3f_J\bar{\mu}_x}{S+1} + h_x\right) F_{x1}. \quad (57)$$

Solving for $\bar{\mu}_x$ gives

$$\bar{\mu}_x = \frac{(S+1)h_x/3}{\frac{S+1}{3F_{x1}} - f_J}. \quad (58)$$

Using Eqs. (25) and (58), the normalized perpendicular susceptibility is obtained as

$$\bar{\chi}_{\perp} \equiv \frac{\chi_{\perp} T_{NJ}}{C_1} = \frac{1}{\frac{S+1}{3F_{x1}} - f_J}. \quad (59)$$

In the limit of low temperatures, we obtain

$$\bar{\chi}_{\perp}(t \rightarrow 0) = \left[\frac{d(S+1)(2S-1)}{3} - f_J \right]^{-1}. \quad (60)$$

whereas in the limit of high temperatures a Curie Law is obtained, $\bar{\chi}_{\perp} = 1/t$. Carrying out a Taylor series expansion of Eq. (59) to second order in $1/t$ yields a Curie-Weiss law (1) with Weiss temperature

$$\theta_{p\parallel} = \theta_{pJ} + \theta_{pD\perp}, \quad (61)$$

with $\theta_{pD\perp}$ the same as previously inferred in Eq. (54).

2. Half-Integer Spins

Here we use Eqs. (44) since $b_z = 0$. Utilizing Eq. (55) for b_x , Eqs. (44) yield

$$\bar{\mu}_x = \frac{(S+1)h_x/3}{\frac{S+1}{3F_{x4}} - f_J}. \quad (62)$$

Then Eqs. (25) and (62) give

$$\bar{\chi}_{\perp} = \frac{1}{\frac{S+1}{3F_{x4}} - f_J} \quad (\text{half integer spins}). \quad (63)$$

At high temperatures χ_{\perp} follows the same Curie-Weiss law as integer spins do. For $t \rightarrow 0$ one also obtains the same expression (60) as for integer spins.

Shown in Fig. 1 are the reduced parallel susceptibility $\bar{\chi}_{\parallel}$ for $d = 0$ and the reduced perpendicular susceptibility $\bar{\chi}_{\perp}$ versus reduced temperature t for the listed values of d for spins $S = 1$ and $7/2$ obtained using Eqs. (59) and (63). The value $\bar{\chi}_{\parallel}(t = 0) = 1$ is the same for all d and S . We thus find that $\bar{\chi}_{\parallel}(t)$ is not very sensitive to the value of d (not shown), whereas $\bar{\chi}_{\perp}(t)$ is quite sensitive to it as seen in Fig. 1. One also sees that the $\bar{\chi}_{\perp}$ curves for $S = 7/2$ in Fig. 1(b) are far more sensitive to d than are those for the much smaller spin $S = 1$ in Fig. 1(a). The regions in Fig. 1 at $t \lesssim 1$ are not observed in practice because they are preempted by AFM ordering that occurs at $t \gtrsim 1$ for $d \geq 0$ as discussed in Sec. IV B.

IV. COLLINEAR z -AXIS AFM ORDERING WITH $D > 0$ AND $H = 0$

When the anisotropy constant $D > 0$, z -axis AFM collinear ordering is favored over collinear or coplanar AFM ordering in the xy plane. When the ordered moment $\bar{\mu}_i$ and \mathbf{H} and/or \mathbf{H}_{exch} are all aligned along the

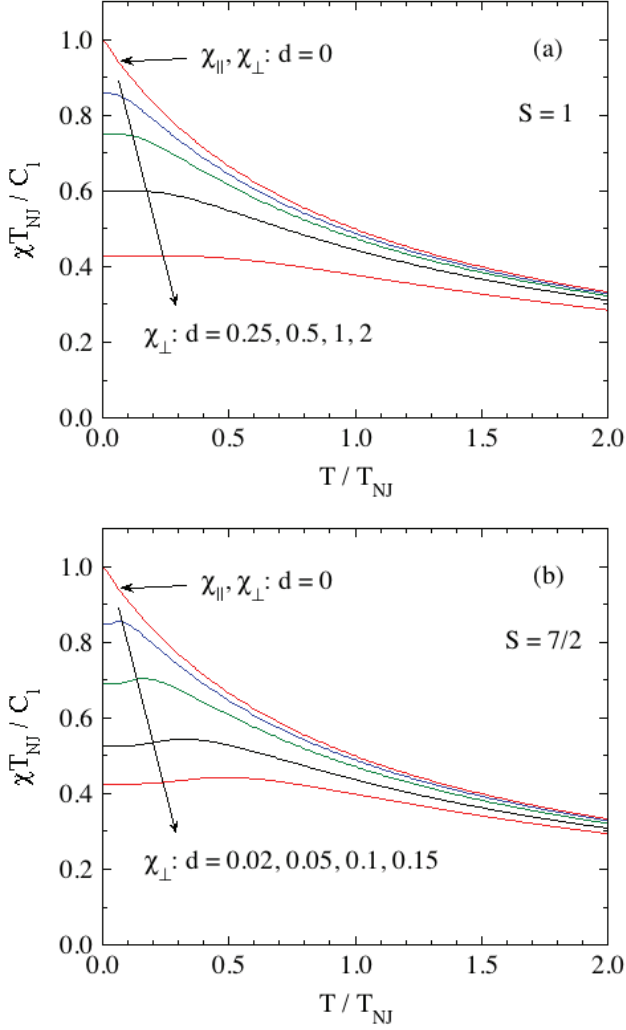


FIG. 1: (Color online) Reduced parallel and perpendicular paramagnetic susceptibilities $\bar{\chi}_{\parallel}$ with $d = 0$ and $\bar{\chi}_{\perp}$ for the listed values of reduced anisotropy constants $d = D/k_B T_{NJ}$ for spins (a) $S = 1$ obtained from Eq. (59) and (b) $S = 7/2$ obtained from Eq. (63).

z axis, the Hamiltonian is diagonal in the basis vectors $|S, S_z\rangle$. When $h = 0$ as assumed in this section the reduced Hamiltonian (8) for representative spin i is

$$\frac{\mathcal{H}}{k_B T_{NJ}} = b_{zi} S_z - d S_z^2. \quad (64)$$

According to Eq. (19) one has

$$b_{iz} = h_{\text{exch}0} = \frac{3\bar{\mu}_0}{S+1}, \quad (65)$$

where we assume that the representative moment i is directed in the $+z$ direction and hence $\bar{\mu}_0 = \bar{\mu}_{iz}$. The reduced eigenenergies obtained from Eq. (64) are thus

$$\epsilon(m_S) = \frac{3\bar{\mu}_0}{S+1} m_S - d m_S^2. \quad (66)$$

A. Ordered Moment

The reduced magnetic moment operator $\bar{\mu}_z^{\text{op}}$ is obtained using Eqs. (14), (65) and (66), which give the same expression as for the PM state in Eq. (47). Using Eqs. (15a) and (47), the reduced thermal-average z -component $\bar{\mu}_{iz} \equiv \bar{\mu}_0$ of moment $\bar{\mu}_i$ is then obtained from

$$\bar{\mu}_0 = -\frac{1}{SZ_S} \sum_{m_S=-S}^S m_S e^{dm_S^2/t} e^{-m_S y}, \quad (67a)$$

where the partition function is

$$Z_S = \sum_{m_S=-S}^S e^{dm_S^2/t} e^{-m_S y}, \quad (67b)$$

the variable y is

$$y \equiv y_0 = \frac{3\bar{\mu}_0}{(S+1)t}, \quad (67c)$$

and the reduced temperature t is defined in Eq. (15b). We define the function

$$G_S(y) = -\frac{1}{SZ_S} \sum_{m_S=-S}^S m_S e^{dm_S^2/t} e^{-m_S y} \quad (68)$$

so Eq. (67a) becomes

$$\bar{\mu}_0 = G_S(y_0), \quad (69)$$

which is analogous to $\bar{\mu}_0 = B_S(y_0)$ for noninteracting spins with $d = 0$ where $B_S(y)$ is the Brillouin function and $y = g\mu_B H/k_B T$.

From Eq. (68) one obtains

$$\begin{aligned} G_S'(y) &\equiv \frac{dG_S(y)}{dy} \\ &= \frac{1}{SZ_S} \left[\sum_{m_S=-S}^S m_S^2 e^{dm_S^2/t} e^{-m_S y} \right] - S G_S^2(y), \end{aligned} \quad (70)$$

which we will need later. For $y \ll 1$, a Taylor series expansion of $G_S(y)$ in Eq. (68) to first order in y gives

$$G_S(y) = y F_z(d, t) \quad (y \ll 1), \quad (71)$$

where $F_z(d, t)$ is defined in Eqs. (49).

Shown in Figs. 2(a) and 2(b) are plots of $\bar{\mu}_0$ versus $t = T/T_{NJ}$ and versus T/T_N , respectively, for $S = 1$ and $d = 0, 1$ and 2 , that were obtained by solving Eq. (69) using the FindRoot utility of Mathematica. A similar variation in the curves with increasing D for $S = 1$ as in Fig. 2(b) computed using MFT was previously reported [20]. Corresponding plots for $S = 7/2$ with $d = 0, 0.1$ and 2 are shown in Figs. 3(a) and 3(b). The Néel temperature T_{NJ} arising from exchange interactions alone is given by Eq. (20a) and the T_N including the influence

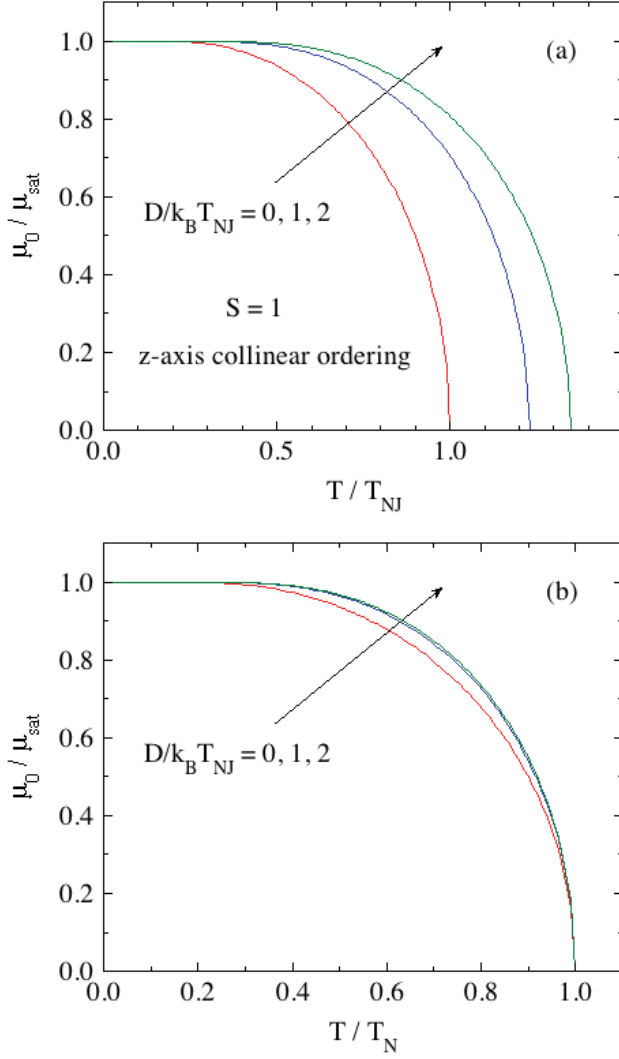


FIG. 2: (Color online) Reduced ordered moment $\bar{\mu}_0 = \mu_0 / \mu_{\text{sat}}$ versus reduced temperatures (a) $t = T/T_{NJ}$ and (b) T/T_N for z -axis collinear ordering in $h_z = 0$ with spins $S = 1$ and reduced anisotropy constants $d = D/k_B T_{NJ} = 0, 1$ and 2 obtained by solving Eq. (69).

of uniaxial anisotropy is calculated in the next section. From Figs. 2(a) and 3(a) one sees that the T_N values (at which $\bar{\mu}_0 \rightarrow 0$) are strongly affected by $d > 0$. From Figs. 2(b) and 3(b), the shapes of the curves are also seen to be significantly affected upon varying d . The low- t limits of $\bar{\mu}_0$ in Figs. 2 and 3 are unity. Green function calculations for $S = 1$ yield $\bar{\mu}_0(d \rightarrow 0) = 0.92$ and indicate that this quantity increases with increasing d [12].

B. Néel Temperature

As t approaches unity from below ($T \rightarrow T_N^-$) one has $y_0 \ll 1$ in Eq. (67c) because $\bar{\mu}_0$ becomes infinitesimally

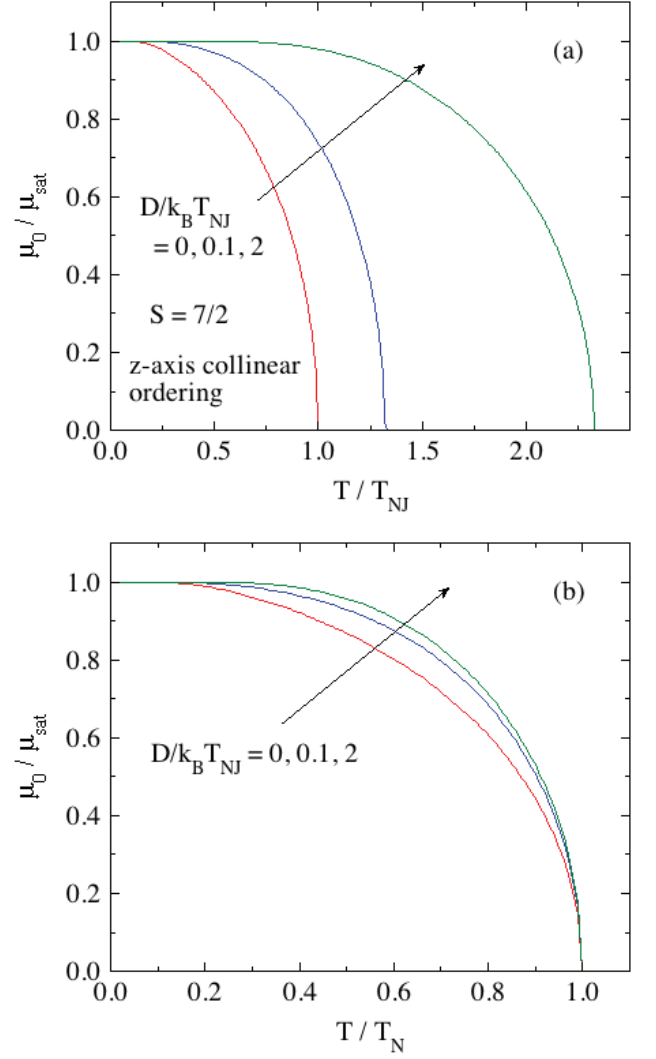


FIG. 3: (Color online) Same as Fig. 2 except that here $S = 7/2$ and $d = 0, 0.1$ and 2 .

small. Then setting

$$t = t_N \equiv \frac{T_N}{T_{NJ}}, \quad (72)$$

Eqs. (67c), (69) and (71) give

$$\bar{\mu}_0 = \frac{\bar{\mu}_0}{t_N} F_z(d, t_N). \quad (73)$$

One solution is that the ordered moment $\bar{\mu}_0$ is zero, which corresponds to $T \geq T_N$. Just below T_N , $\mu_0 > 0$ and one can divide it out. Then one has an expression from which $t_N(d)$ can be calculated, i.e.,

$$t_N = F_z(d, t_N), \quad (74)$$

where $F_z(d, t)$ is defined in Eqs. (49). This is consistent with and is a generalization of Eq. (A.4) in Ref. [18] to include arbitrary exchange interactions between arbitrary

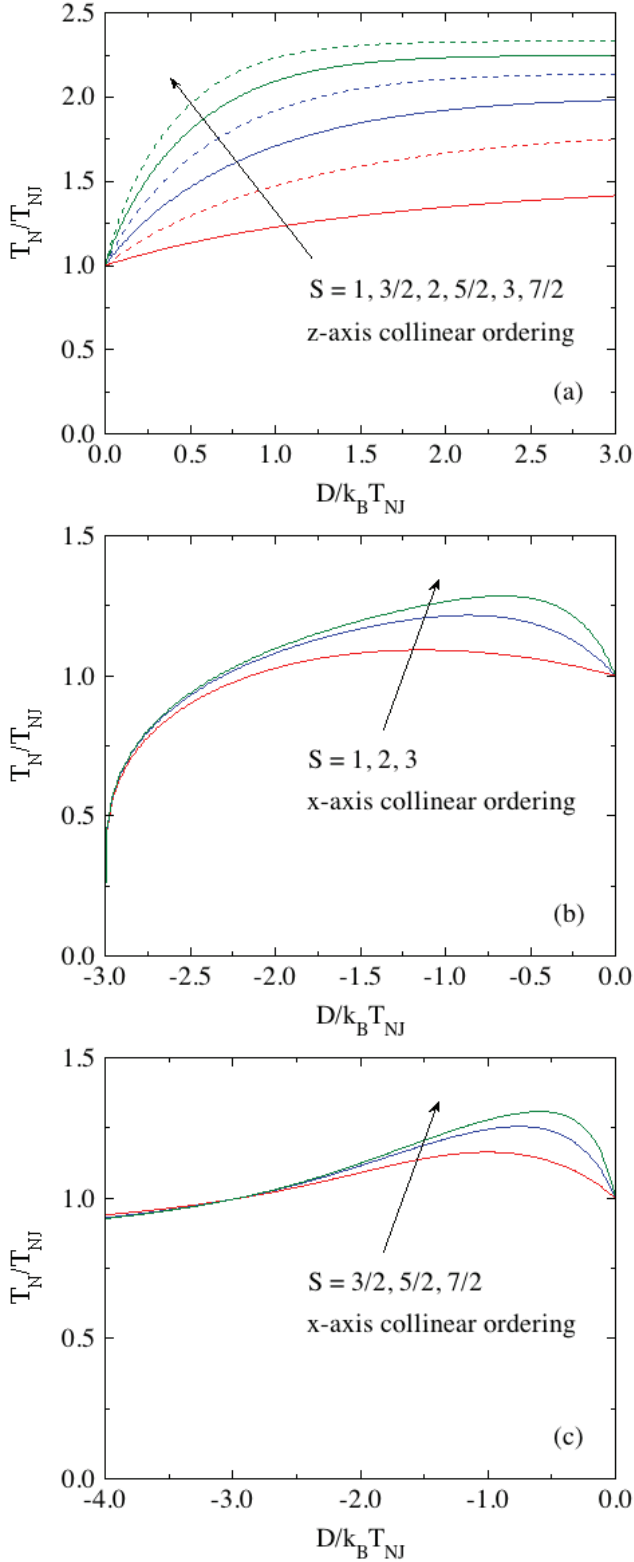


FIG. 4: (Color online) Reduced AFM ordering temperature $t_N = T_N/T_{NJ}$ versus reduced anisotropy parameter $d = D/k_B T_{NJ}$ for collinear ordering (a) along the z -axis calculated using Eq. (74) with $d \geq 0$ and transverse x axis ordering for (b) integer spins and (c) half-integer spins calculated using Eqs. (140) below with $d \leq 0$ for the spin S values listed. In (b), AFM ordering does not occur for $d > 3$. z -axis ordering is favored for $d > 0$ and x -axis ordering for $d < 0$.

neighbors of a given spin, to the extent that these interactions give a classical z -axis collinear AFM structure as the ground-state magnetic structure. One can express $t = T/T_{NJ}$ in terms of T/T_N according to

$$\frac{T}{T_N} = \frac{T}{T_{NJ}} \frac{T_{NJ}}{T_N} = \frac{t}{t_N}, \quad (75)$$

and using Eq. (74) thereby plot quantities versus T/T_N instead of $t = T/T_{NJ}$ if desired as done above in Figs. 2(b) and 3(b).

In general, Eq. (74) must be solved numerically. However, for $d \ll 1$, one obtains

$$t_N = 1 + \frac{d}{15}(2S-1)(2S+3) \quad (d > 0, d \ll 1, \text{ all } S). \quad (76a)$$

Using the above definitions $t_N = T_N/T_{NJ}$ and $d = D/T_{NJ}$, Eq. (76a) gives

$$T_N = T_{NJ} + \frac{D}{15k_B}(2S-1)(2S+3) \quad (d > 0, d \ll 1, \text{ all } S). \quad (76b)$$

A comparison of Eqs. (53) and (76b) shows that for $d \ll 1$, the Néel temperature and Weiss temperature increase by the same amount for a given d and S . For $S = 1/2$, there is no influence of the anisotropy on the Néel temperature (i.e., $T_N = T_{NJ}$, independent of d), as required. For $d = 0$ one obtains $T_N = T_{NJ}$ as also required.

The variations of t_N versus (positive) d for $S = 1$ to $S = 7/2$ obtained using Eq. (74) are shown in Fig. 4(a). One sees that the uniaxial anisotropy enhances t_N above the value $t_N = 1$ in the absence of the anisotropy. However, increasing d indefinitely does not increase t_N indefinitely. In the limit of large d only the $m_S = \pm S$ terms in the sums in Eqs. (49) survive, yielding from Eq. (74) the maximum t_N for a given S given by

$$t_N^{\max}(S) = \frac{3S}{S+1}. \quad (77)$$

Figures 4(b) and 4(c) show the variations in the ordering temperatures for integer and half-integer spins, respectively, versus d for x -axis ordering with $d < 0$ as derived and discussed later in Sec. IX. For large $|d|$, one sees a qualitative difference between $t_N(d)$ for integer and half-integer spins which arises from the nonmagnetic and magnetic nature of the ground states of these spin systems for negative d , respectively.

C. Magnetic Entropy, Internal Energy, Helmholtz Free Energy and Heat Capacity in $H = 0$

The eigenenergies for collinear ordering along the z axis are given above in Eq. (66), where $\bar{\mu}_0(t)$ is determined by solving Eq. (69). Then the magnetic entropy S_{mag} versus t is obtained using Eqs. (26), where here the sums over eigenstates are sums over m_S . The reduced internal

energy u_{mag} and free energy $f_{\text{mag}}(t)$ are determined using Eqs. (27) and (29a), respectively. Shown in Figs. 5 and 6 are plots of the zero-field molar S_{mag}/R , single-spin u_{mag} and single-spin f_{mag} versus reduced temperature t for spins $S = 1$ and $S = 7/2$, respectively. The cusp in each plot occurs at the respective reduced Néel temperature t_N . Except for $d = 0$ for which $t_N = 1$, the entropy continues to increase above t_N due to the uniaxial-anisotropy-induced zero-field splittings of the energy levels.

The molar $C_{\text{mag}}(t)$ behaviors for $H = 0$ and spins $S = 1$ to $7/2$ obtained using Eq. (28a) are plotted for $d = 0, 0.2$ and 1 in Figs. 7(a), 7(b) and 7(c), respectively. With increasing d , the hump in $C_{\text{mag}}(t)$ at $t \sim 1/4$ for the larger S values is progressively suppressed. The corresponding loss of entropy is compensated by an increase of $C_{\text{mag}}(t)$ at $t \lesssim t_N$ for small d . For the largest d value shown, $d = 1$, one sees that a significant amount of the entropy is present above t_N due to the presence of a Schottky anomaly as seen for noninteracting spins in Figs. 34(a) and 35(a) in the Supplementary Information [19] for $S = 1$ and $S = 7/2$, respectively. From Fig. 7, the relative contribution above t_N of the Schottky anomaly increases with increasing d and S .

The dependences of C_{mag} on t for variable d and fixed $S = 1$ and $S = 7/2$ are shown in Figs. 8(a) and 8(b), respectively. Here one sees a strong increase in the influence of a given d on $C_{\text{mag}}(t)$ with increasing S due to the Schottky anomaly contributions. Indeed, for $d = 5$ with $S = 1$ and $d = 1$ for $S = 7/2$, the maxima of the Schottky anomalies are observed at $t > t_N$. Also, due to the increasing influence of d on C_{mag} at $t \gtrsim t_N$, the heat capacity jump at t_N first shows an increase with increasing d , but then shows a decrease at the larger d values for each S because the proportion of magnetic entropy in the Schottky anomaly above t_N progressively increases with increasing d .

V. MAGNETIC FIELDS APPLIED ALONG THE UNIAXIAL EASY AXIS OF COLLINEAR ANTIFERROMAGNETS

A. Magnetic Susceptibility

Here we must distinguish the two sublattices in the collinear AFM state with z -axis alignment because they have different magnitudes in a finite applied field H_z . The ordered moments on the same (s) sublattice have the same value as a representative central spin $\vec{\mu}_i$ on that sublattice which is assumed to point in the $+z$ direction. The moments on the second different (d) sublattice $\vec{\mu}_j$ are pointed antiparallel to $\vec{\mu}_i$ in the $-z$ direction. When a small field dH_z is applied in the $+z$ direction, in general the magnitude μ_i of $\vec{\mu}_i$ increases slightly and that of $\vec{\mu}_j$ decreases by the same amount, so that

$$d\vec{\mu}_j = d\vec{\mu}_i. \quad (78)$$

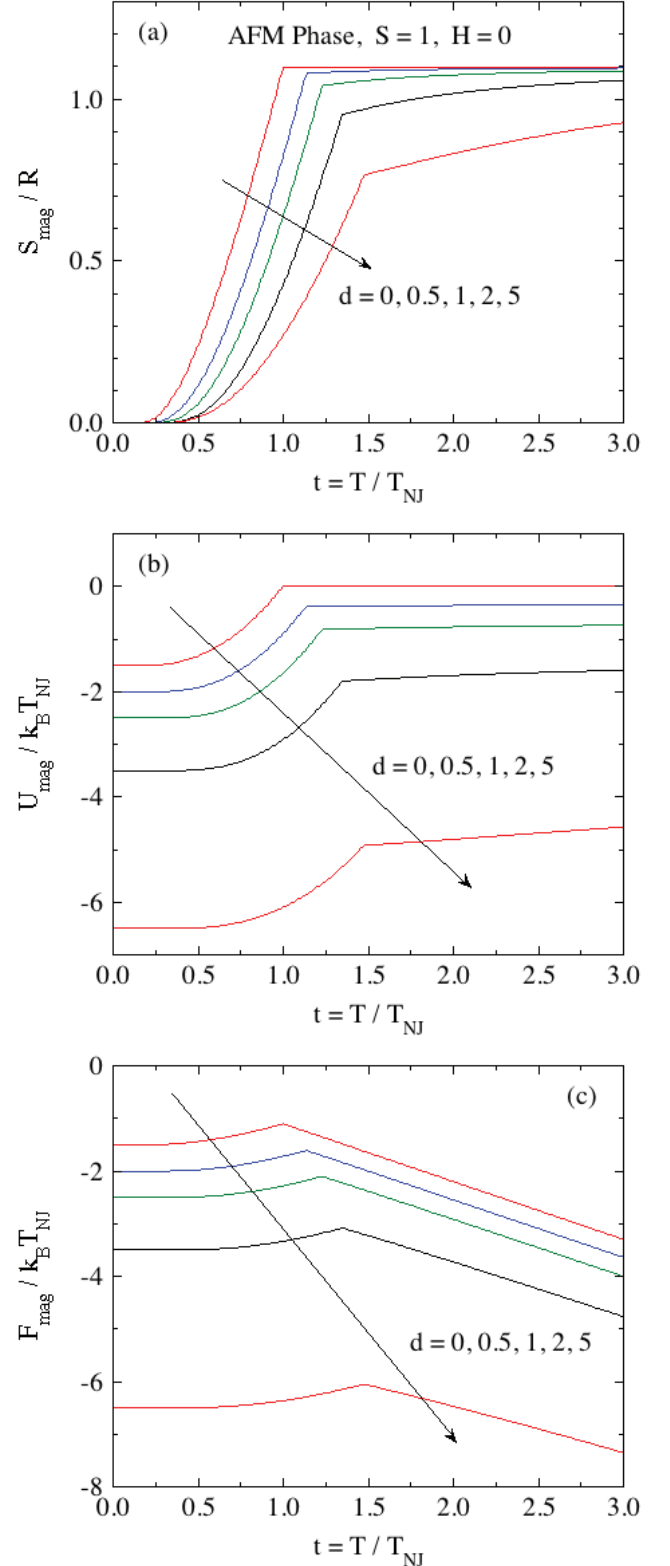


FIG. 5: (Color online) Reduced magnetic (a) molar entropy S_{mag}/R , (b) internal energy per spin $u_{\text{mag}} = U_{\text{mag}}/k_B T_{NJ}$ and (c) free energy per spin $f_{\text{mag}} = F_{\text{mag}}/k_B T_{NJ}$ versus reduced temperature t in the collinear antiferromagnetic phase aligned along the z axis for spins $S = 1$ with the listed values of the reduced anisotropy parameter $d = D/k_B T_{NJ}$, obtained by solving Eqs. (26).

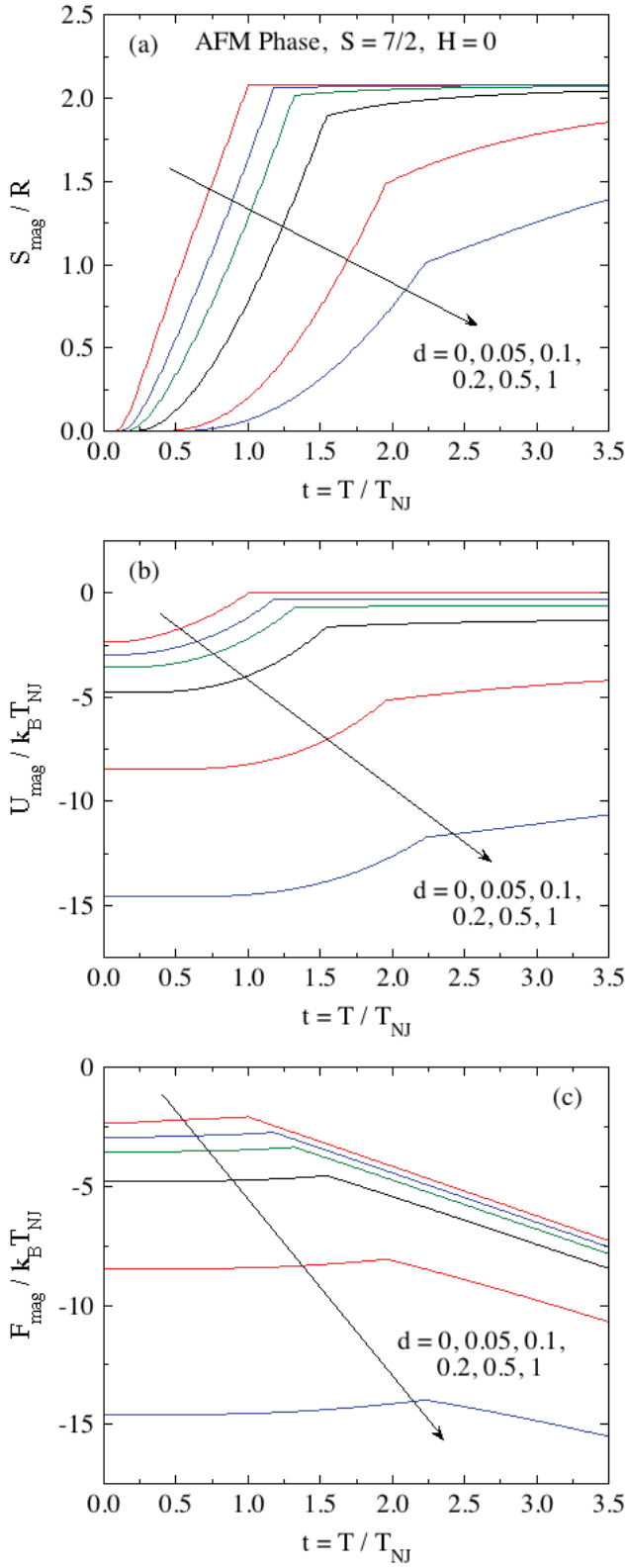


FIG. 6: (Color online) Same as Fig. 5 except that $S = 7/2$ and $d = 0, 0.05, 0.1, 0.2, 0.5$ and 1 .

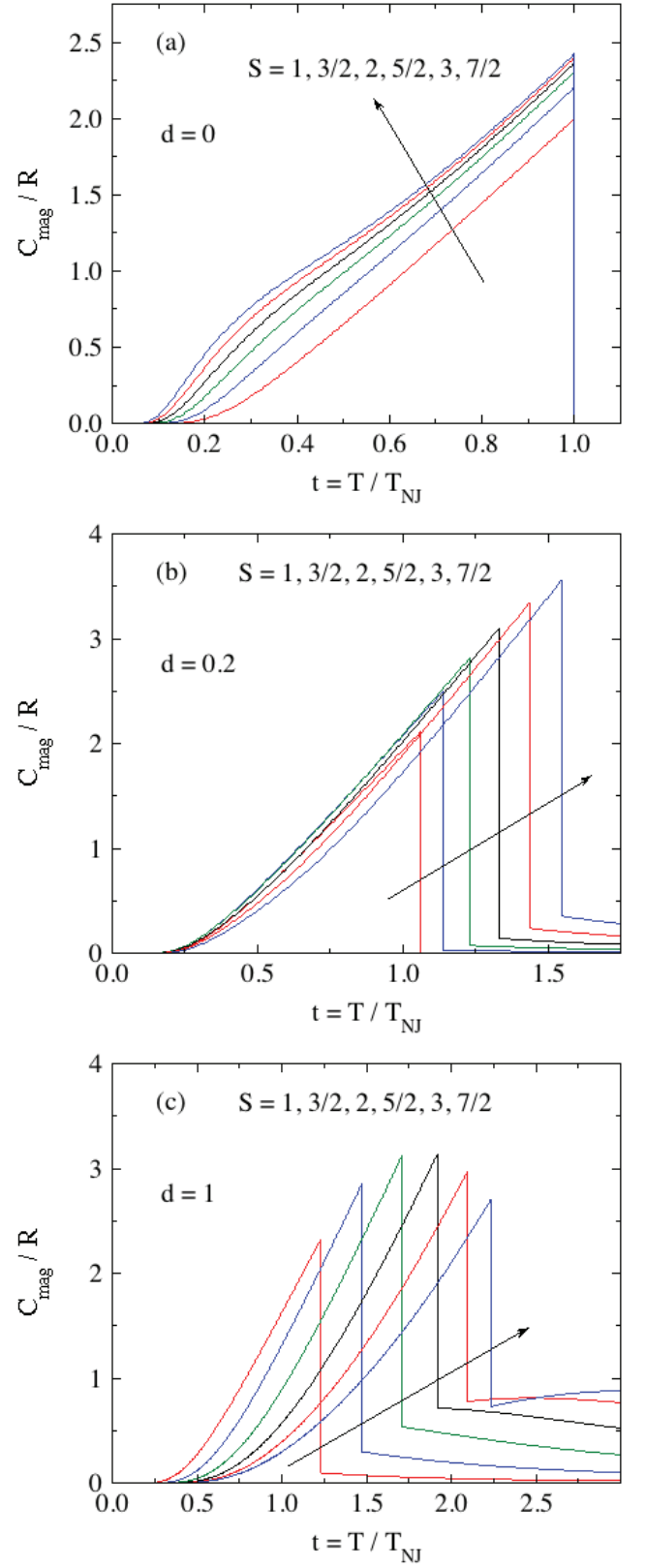


FIG. 7: (Color online) Molar magnetic heat capacity C_{mag}/R versus reduced temperature t in $H = 0$ for spins $S = 1$ to $7/2$ with reduced anisotropy constants $d = D/k_B T_{\text{NJ}}$ of (a) 0 , (b) 0.2 and (c) 1 , calculated using Eq. (28a).

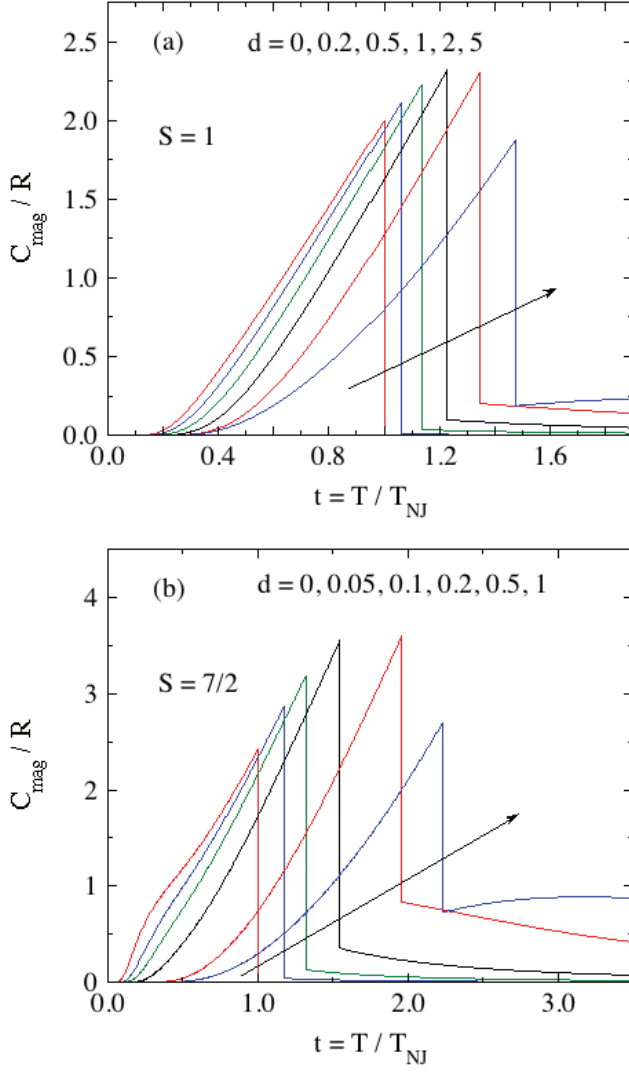


FIG. 8: (Color online) Molar magnetic heat capacity C_{mag}/R versus reduced temperature t for the listed reduced anisotropy parameters d and spins (a) $S = 1$ and (b) $S = 7/2$.

When the spins are aligned along the z axis, the differential of the exchange field seen by $\vec{\mu}_i$ is given by Eq. (22b) as

$$d\mathbf{H}_{\text{exch } i} = \frac{3k_B\theta_{PJ}}{g^2\mu_B^2S(S+1)}d\vec{\mu}_i, \quad (79)$$

where we used Eqs. (21c) and (78). Taking the z components of the vectors and introducing the reduced z -axis moment definition

$$\bar{\mu}_{iz} \equiv \frac{\mu_{iz}}{\mu_{\text{sat}}} = \frac{\mu_{iz}}{gS\mu_B} \quad (80)$$

as in Eqs. (13), Eq. (79) gives

$$dH_{\text{exch } iz} = \frac{3k_B\theta_{PJ}}{g\mu_B(S+1)}d\bar{\mu}_{iz}, \quad (81)$$

which in reduced form is

$$dh_{\text{exch } iz} = \frac{3f_J}{S+1}d\bar{\mu}_{iz}, \quad (82)$$

where the reduced field h_z and the parameter f_J are defined in generic Eq. (18) and in Eq. (21c), respectively.

In the present case, Eq. (69) becomes

$$\bar{\mu}_i = G_S(y) \quad (83)$$

which is used to solve for $\bar{\mu}_i$, where

$$y = \frac{h_z}{t} + \frac{h_{\text{exch } iz}}{t} \quad (84)$$

and the reduced temperature t is defined in Eq. (15b). Using Eq. (82) and (84) one obtains

$$dy = \frac{dh_z}{t} + \frac{3f_J}{(S+1)t}d\bar{\mu}_{iz}. \quad (85)$$

Expanding Eq. (83) in a Taylor series to first order in $d\bar{\mu}_{iz}$ gives

$$d\bar{\mu}_{iz} = G_S'(y_0)dy, \quad (86)$$

where $G_S'(y)$ is given in Eq. (70) and y_0 in Eq. (67c). Inserting Eq. (85) into (86) and solving for $d\bar{\mu}_{iz}$ yields

$$d\bar{\mu}_{iz} = \frac{dh_z(S+1)/3}{\frac{(S+1)t}{3G_S'(y_0)} - f_J}. \quad (87)$$

Using Eq. (25) and (87) one obtains the reduced parallel susceptibility $\bar{\chi}_{\parallel}$ as

$$\bar{\chi}_{\parallel}(t) \equiv \frac{\chi_z(t)T_{NJ}}{C_1} = \frac{1}{\tau^*(t) - f_J}, \quad (88a)$$

where

$$\tau^*(t) = \frac{(S+1)t}{3G_S'(y_0)}, \quad y_0 = \frac{3\bar{\mu}_0}{(S+1)t}, \quad (88b)$$

and $\bar{\mu}_0(t)$ is calculated using Eq. (69).

Equations (88) are analogous to those for collinear AFM ordering from Heisenberg interactions in the absence of uniaxial anisotropy where here $G_S'(y_0)$ replaces the derivative of the Brillouin function $B_S'(y_0)$ in that case [15, 16]. As in Refs. [15, 16] for $d = 0$, we find here for nonzero d

$$\tau^*(T = T_N) = 1, \quad (89)$$

where T_N is the Néel temperature including both exchange interactions and single-ion anisotropy. Then Eqs. (88) and the definition (72) for t_N give

$$\bar{\chi}_{\parallel}(t = t_N) = \frac{1}{1 - f_J} \quad (90a)$$

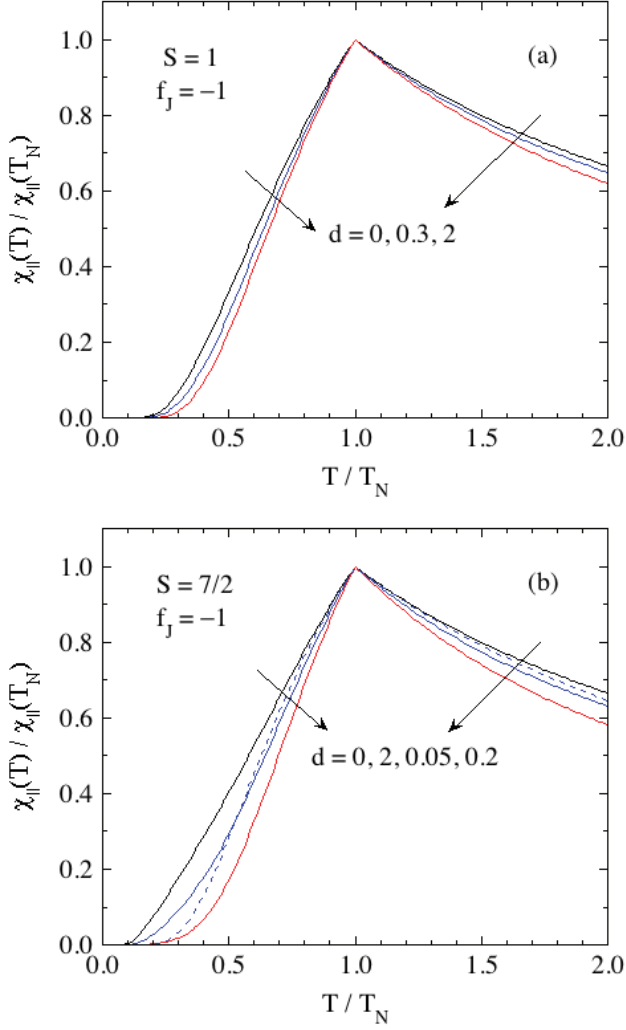


FIG. 9: (Color online) Normalized parallel susceptibility $\chi_{\parallel}(T)/\chi_{\parallel}(T_N)$ versus T/T_N obtained using Eq. (90b) for the parameter $f_J = \theta_{PJ}/T_{NJ} = -1$, the listed reduced anisotropy parameters $d = D/k_B T_{NJ}$ and spins (a) $S = 1$ and (b) $S = 7/2$.

and

$$\frac{\chi_{\parallel}(t)}{\chi_{\parallel}(t = t_N)} = \frac{1 - f_J}{\tau^*(t) - f_J}. \quad (90b)$$

Shown in Fig. 9 are plots of the normalized parallel susceptibility $\bar{\chi}_{\parallel}$ for spins 1 and 7/2 versus T/T_N (not versus $t = T/T_{NJ}$) for the listed values of d . One sees that these data are more strongly influenced by changes in d for $S = 7/2$ compared with similar changes for $S = 1$. Figure 10 shows how $\chi_{\parallel}(T)/\chi_{\parallel}(T_N)$ versus T/T_N depends on $f_J = \theta_{PJ}/T_{NJ}$ for $d = 0$ and $d = 1/2$. These two figures show that $\chi_{\parallel}(T)/\chi_{\parallel}(T_N)$ versus T/T_N depends rather strongly for $T < T_N$ on f_J compared with the dependences on S and d .

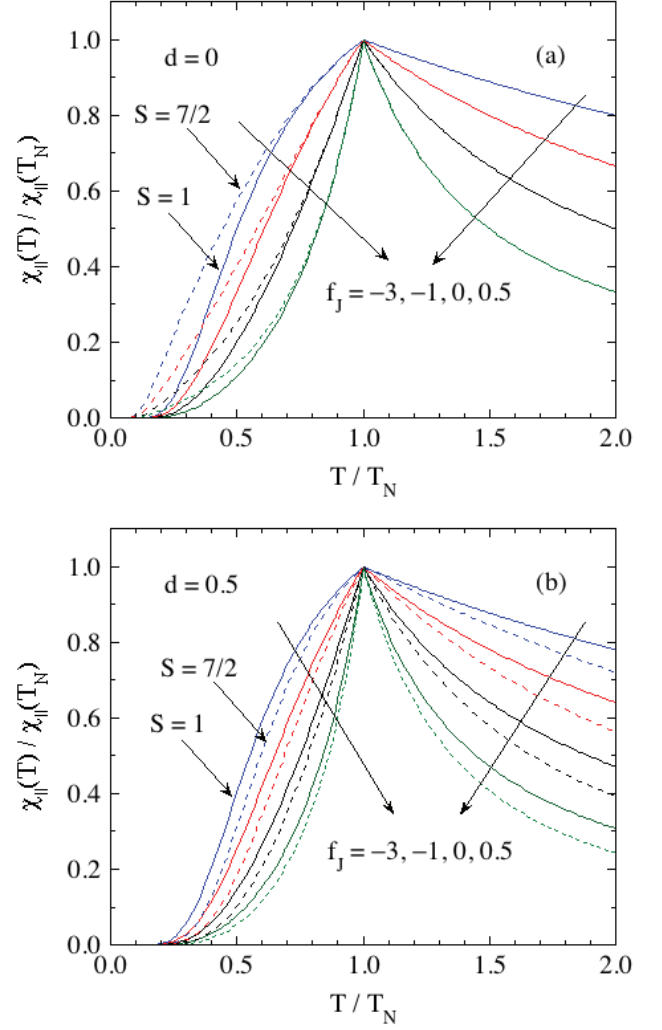


FIG. 10: (Color online) Normalized parallel susceptibility $\chi_{\parallel}(T)/\chi_{\parallel}(T_N)$ versus T/T_N obtained using Eq. (90b) for the listed values of f_J and spins $S = 1$ (solid curves) and $S = 7/2$ (dashed curves) for (a) $d = 0$ and (b) $d = 0.5$.

B. Magnetization in a High Parallel Field

In a finite H_z applied along the easy z collinear AFM ordering axis, one must again define two sublattices 1 and 2 because the magnitudes of the ordered moments are not in general the same on the two sublattices. In $H = 0$, sublattice 1 is defined to have $\mu_{1z} > 0$ and sublattice 2 then has $\mu_{2z} < 0$ with equal moment magnitudes.

Using Eq. (22b), the reduced exchange fields seen by spins on sublattices 1 and 2 are respectively

$$h_{\text{exch}1z} = \frac{3}{2(S+1)} [\bar{\mu}_{1z}(1 + f_J) - \bar{\mu}_{2z}(1 - f_J)], \quad (91)$$

$$h_{\text{exch}2z} = \frac{3}{2(S+1)} [-\bar{\mu}_{1z}(1 - f_J) + \bar{\mu}_{2z}(1 + f_J)].$$

Thus there are now two simultaneous equations of the

form of Eq. (83), i.e.,

$$\bar{\mu}_{1z} = G_S(y_1), \quad \bar{\mu}_{2z} = G_S(y_2), \quad (92a)$$

where

$$y_1 = \frac{h_z}{t} + \frac{3}{2(S+1)t} [\bar{\mu}_{1z}(1+f_J) - \bar{\mu}_{2z}(1-f_J)], \quad (92b)$$

$$y_2 = \frac{h_z}{t} + \frac{3}{2(S+1)t} [-\bar{\mu}_{1z}(1-f_J) + \bar{\mu}_{2z}(1+f_J)].$$

By numerically solving these two simultaneous equations, one obtains $\bar{\mu}_{1z}$ and $\bar{\mu}_{2z}$ as functions of t , h_z , f_J and d . We solved Eqs. (92) iteratively. Setting the initial value $\bar{\mu}_{1z} \sim 1$, $\bar{\mu}_{2z}$ was calculated. Then taking this value of $\bar{\mu}_{2z}$, $\bar{\mu}_{1z}$ was calculated. This cycle was iterated until the difference between each of $\bar{\mu}_{1z}$ and $\bar{\mu}_{2z}$ and their respective subsequent iterations was within 10^{-10} .

We find that if $f_J = -1$, which coincides with Van Vleck's value when calculating $\chi_{\parallel}(t)$ in the AFM state with $J_{ij} = J$ and only nearest-neighbor interactions on a bipartite spin lattice [8], then solutions to $\bar{\mu}_{1z}$ and $\bar{\mu}_{2z}$ have no first-order transitions versus h_z at fixed t , irrespective of the positive value of d . According to Eqs. (92b), the criterion that $f_J = -1$ for second-order transitions is equivalent to requiring that y_1 is only a function of $\bar{\mu}_{2z}$ and conversely that y_2 is only a function of $\bar{\mu}_{1z}$. Shown in Figs. 11(a) and 11(b) are plots for $S = 1$ and $S = 7/2$, respectively, of the field dependences with $d = 0.5$ of $\bar{\mu}_{1z}$, $\bar{\mu}_{2z}$, the staggered ordered moment $\bar{\mu}^{\dagger} = (\bar{\mu}_{1z} - \bar{\mu}_{2z})/2$ which is the AFM order parameter, and the average $\bar{\mu}_z = (\bar{\mu}_{1z} + \bar{\mu}_{2z})/2$ which is the quantity obtained from uniform magnetization measurements along the z axis. For $T \rightarrow 0$, one sees from Fig. 11 that $\bar{\mu}_{1z} = 1$, $\bar{\mu}_{2z} = -1$, $\bar{\mu}^{\dagger} = 1$ and $\bar{\mu}_z = 0$, all as expected. For the two representative temperatures shown for each spin, $\bar{\mu}_{1z} > 0$ for all h_z , whereas $\bar{\mu}_{2z}$ continuously increases with increasing field from its initial value of -1 to become positive, eventually meeting up with $\bar{\mu}_{1z}$ at the reduced critical field h_c which is the second-order transition field from the AFM state to the PM state. With increasing t the transition from the AFM state to the PM state with increasing h_z becomes less and less visible in plots of $\bar{\mu}_z$ versus h_z .

Plots of h_c versus t for several values of d for spins $S = 1$ and $S = 7/2$ are shown in Figs. 12(a) and 12(b), respectively. The data for each spin show that h_c increases with increasing t from a spin-dependent finite $h_c(t = 0)$ to a broad maximum at a temperature that increases with increasing d . The curves in Fig. 12 form the boundary between the low-field AFM and the high-field and/or high-temperature PM phases in the $H_z - T$ plane for a given d value. With increasing d , for $h_z = 0$ the system remains in the AFM state to increasing temperatures $t = T/T_{NJ}$ because t_N increases with increasing d as shown above in Fig. 4(a). These observations do not take into account the competition with the spin-flop phase discussed in Secs. VI and VII below.

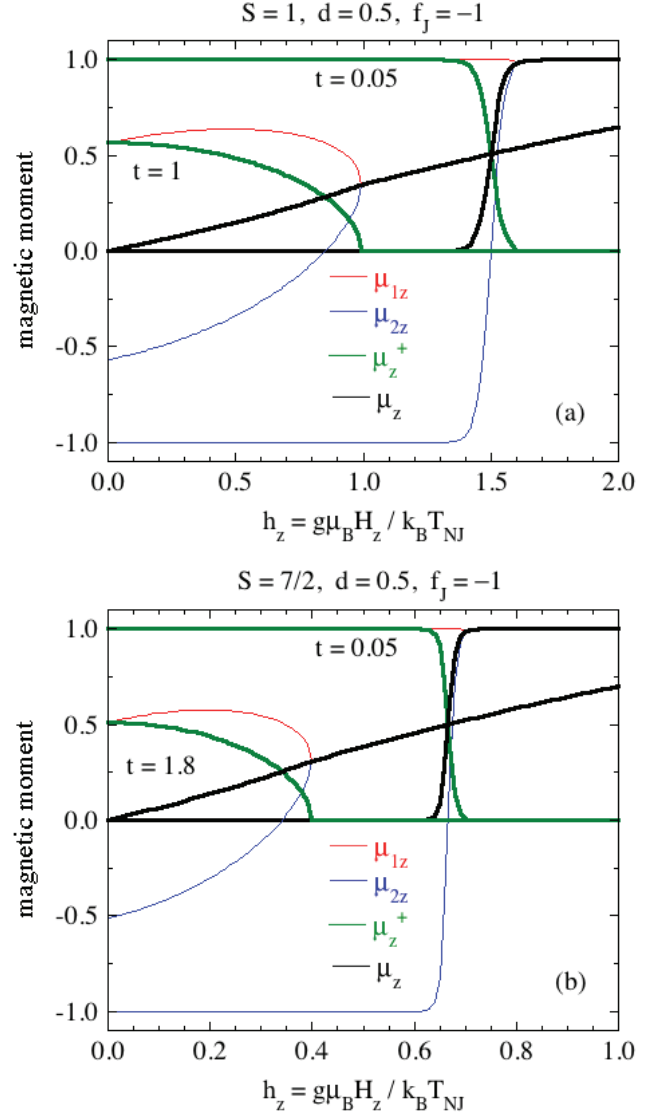


FIG. 11: (Color online) Reduced z -axis magnetic moments $\bar{\mu}_{1z}$ and $\bar{\mu}_{2z}$ versus reduced magnetic field $h_z = g\mu_B H_z / k_B T_{NJ}$ for z -axis collinear AFM ordering for anisotropy parameter $d = D/k_B T_{NJ} = 0$ for spins (a) $S = 1$ and (b) $S = 7/2$. Also plotted versus h_z are the reduced staggered moment $\bar{\mu}_z^{\dagger} = (\bar{\mu}_{1z} - \bar{\mu}_{2z})/2$ (the AFM order parameter) and the average moment $\bar{\mu}_z = (\bar{\mu}_{1z} + \bar{\mu}_{2z})/2$. Note the different scales on the abscissas in (a) and (b).

When $f_J = \theta_{PJ}/T_{NJ}$ is in the range $-1 < f_J < 1$ where the value $f_J = 1$ corresponds to a ferromagnet, plots such as shown in Fig. 11 for $f_J = -1$ show first-order transitions versus field. Such f_J values result from one or more ferromagnetic Heisenberg interactions J_{ij} between the central spin i and its neighbors j in addition to the AFM interactions necessary to yield collinear AFM ordering. Shown in Fig. 13 are plots of the staggered moment μ_z^{\dagger} versus reduced field h_z at various reduced temperatures t for spin $S = 1$ with reduced anisotropy parameter $d = 0.5$ and $f_J = -0.5, -0.25$ and 0 . One sees

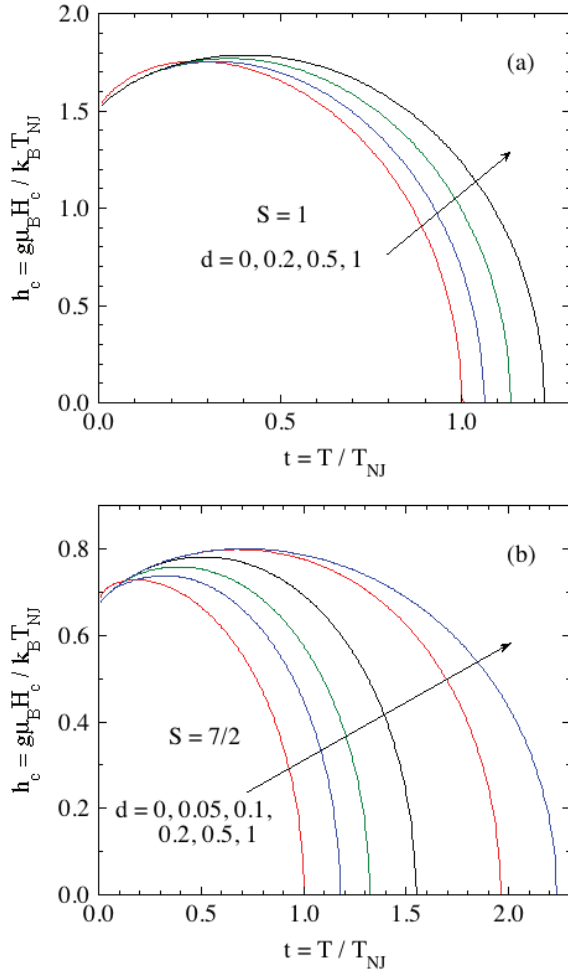


FIG. 12: (Color online) Reduced z-axis critical fields h_c for z-axis collinear AFM ordering versus reduced temperature t for the listed values of the anisotropy parameter $d = D/k_B T_{NJ}$ for spins (a) $S = 1$ and (b) $S = 7/2$.

that as f_J increases algebraically above -1 , first-order transitions occur for an increasing range of temperature.

The reduced critical field h_c representing the transition from the AFM to the PM phase is plotted versus reduced temperature t for $S = 1$, $d = 0.5$ and five f_J values in the range $-1 \leq f_J \leq 0$ in Fig. 14. The first- and second-order regions of each transition curve with $f_J = -0.75, -0.5, -0.25$ and 0 are separated by a tricritical point as shown. As discussed above, the curve for $f_J = -1$ represents second-order transitions only. The tricritical point is seen to move to higher temperatures with increasing values of f_J .

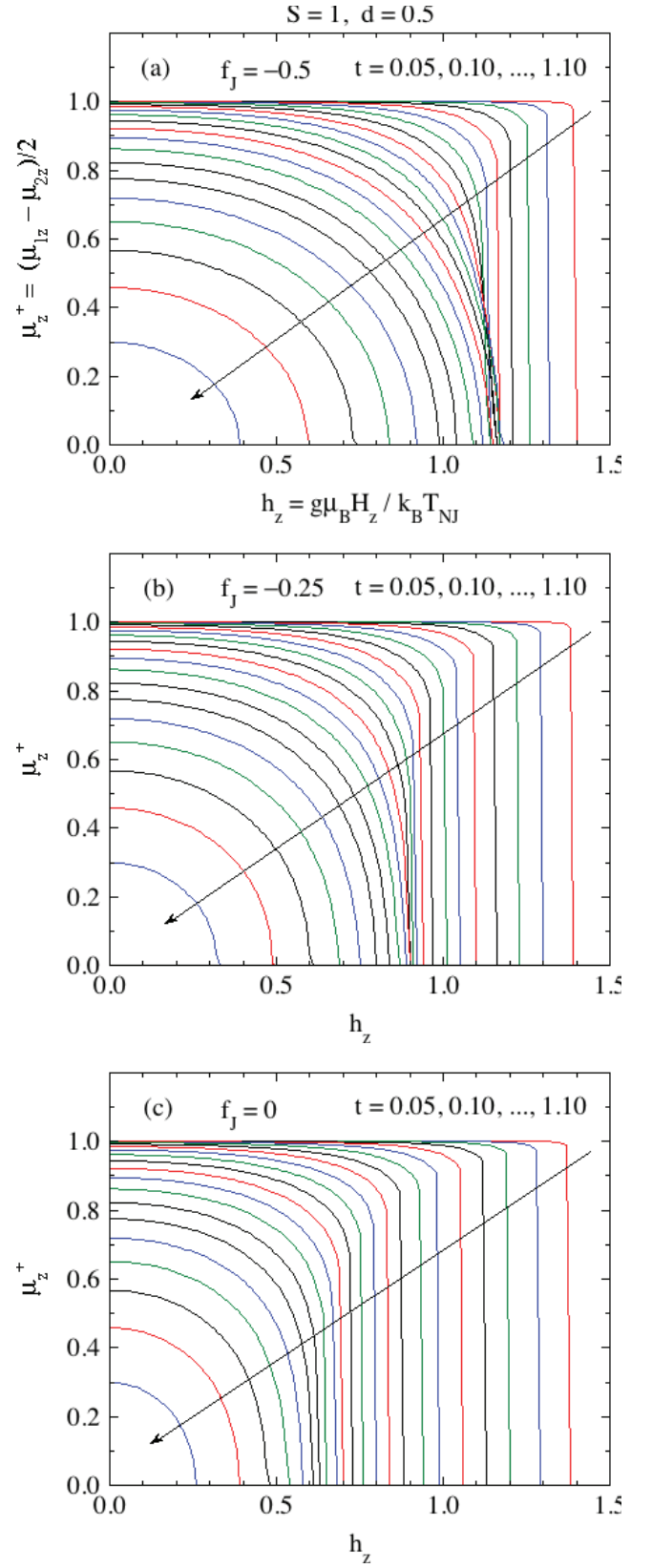


FIG. 13: (Color online) Staggered z-axis moment μ_z^+ (AFM order parameter) versus reduced field h_z for the listed values of reduced temperature t for spins $S = 1$ with reduced anisotropy parameter $d = 0.5$ and parameter $f_J = \theta_{PJ}/T_{NJ}$ given by (a) $f_J = -0.5$, (b) $f_J = -0.5$, and (c) $f_J = -0.5$.

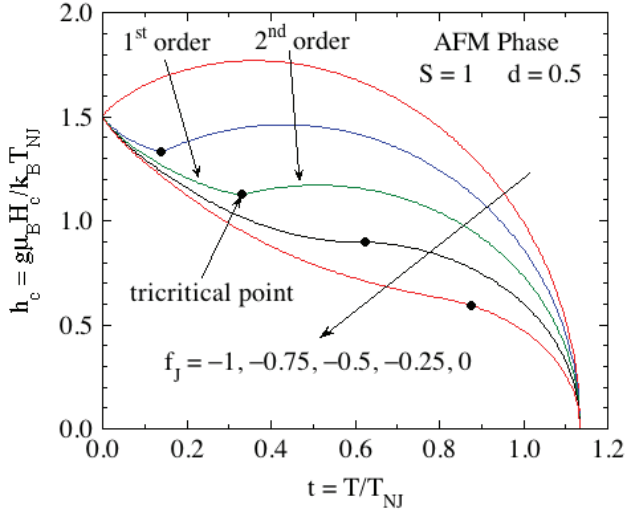


FIG. 14: (Color online) Reduced critical field h_c separating the antiferromagnetic phase from the paramagnetic phase versus reduced temperature t for spin $S = 1$ with reduced anisotropy parameter $d = 0.5$ for several values of the parameter $f_J = \theta_{pJ}/T_{NJ}$ as shown. For $f_J = -1$ the critical field curve corresponds to second-order transitions only on crossing the curve and is duplicated from Fig. 12(a) for $d = 0.5$. For $f_J > -1$ the transition is second-order at high temperatures and first order at low temperatures, where the two regions are separated by a tricritical point for each such f_J as shown by the filled black circles.

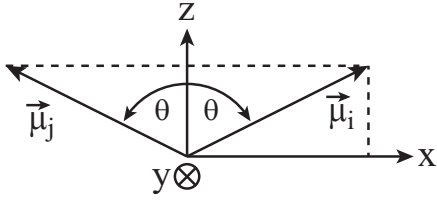


FIG. 15: (Color online) Geometry of two representative ordered moments $\vec{\mu}_i$ and $\vec{\mu}_j$ on the two sublattices in the spin-flop phase. Both moments make equal angles θ with respect to the z axis along which the applied field $\mathbf{H} = H_z \hat{\mathbf{k}}$ is aligned and have equal magnitudes μ at a given θ .

VI. MAGNETIC FIELDS APPLIED ALONG THE UNIAXIAL EASY AXIS: THE SPIN-FLOP PHASE

At sufficiently large H_z , the ordered moments in the collinear AFM phase aligned along the z axis can flop to an approximately perpendicular orientation, resulting in a canted AFM phase with a lower free energy and a net moment along the $+z$ direction as shown in Fig. 15. Here we assume that the spin-flop (SF) phase is coplanar, where the ordered moments on the two sublattices are aligned within the xz plane, each at an angle θ with the z axis.

A. Hamiltonian

From Fig. 15, the ordered moments on the two sublattices are described by

$$\vec{\mu}_i = \mu [\sin(\theta)\hat{\mathbf{i}} + \cos(\theta)\hat{\mathbf{k}}], \quad (93a)$$

$$\vec{\mu}_j = \mu [-\sin(\theta)\hat{\mathbf{i}} + \cos(\theta)\hat{\mathbf{k}}]. \quad (93b)$$

Substituting Eqs. (93a) into the general two-sublattice expression (22b) gives the exchange field seen by $\vec{\mu}_i$ as

$$\mathbf{H}_{\text{exchi}} = \frac{3k_B T_{NJ} \bar{\mu}}{g\mu_B(S+1)} [\sin(\theta)\hat{\mathbf{i}} + f_J \cos(\theta)\hat{\mathbf{k}}], \quad (94)$$

where the definition of $\bar{\mu}$ is given in Eqs. (13). Using

$$\bar{\mu}_x = \bar{\mu} \sin \theta, \quad \bar{\mu}_z = \bar{\mu} \cos \theta, \quad (95)$$

Eq. (94) becomes

$$\mathbf{H}_{\text{exchi}} = \frac{3k_B T_{NJ}}{g\mu_B(S+1)} (\bar{\mu}_x \hat{\mathbf{i}} + f_J \bar{\mu}_z \hat{\mathbf{k}}). \quad (96)$$

Since the magnetic moment operator is $\vec{\mu}_i = -g\mu_B \mathbf{S}$ where \mathbf{S} is the spin operator for spin i , the part of the Hamiltonian associated with spin i interacting with $\mathbf{H}_{\text{exchi}}$ in Eq. (96) is

$$\begin{aligned} \mathcal{H}_{\text{exchi}} &= -\vec{\mu}_i \cdot \mathbf{H}_{\text{exchi}} = g\mu_B \mathbf{S} \cdot \mathbf{H}_{\text{exchi}} \\ &= \frac{3k_B T_{NJ}}{S+1} (\bar{\mu}_x S_x + f_J \bar{\mu}_z S_z). \end{aligned} \quad (97)$$

Using the dimensionless reduced parameters in Eqs. (9) and (18), the normalized Hamiltonian for spin i in the SF phase including the exchange field, the single-ion anisotropy and the applied field is

$$\begin{aligned} \frac{\mathcal{H}}{k_B T_{NJ}} &= \frac{3\bar{\mu}_x}{S+1} S_x + \left(\frac{3f_J \bar{\mu}_z}{S+1} + h_z \right) S_z - dS_z^2 \\ &= b_x S_x + b_z S_z - dS_z^2. \end{aligned} \quad (98)$$

Given S , f_J and d , in general there are two unknowns $\bar{\mu}_x(t)$ and $\bar{\mu}_z(t)$ to solve for at each t and h_z . The PM state at high h_z corresponds to $\bar{\mu}_x = 0$. In that high-field regime, the energy eigenvalues of Hamiltonian (98) are identical to those already given in Eq. (46) for the PM state.

B. Néel Temperature in $H = 0$

Here we use the second-order perturbation theory described generically in Sec. II G to calculate the reduced Néel temperature t_N for continuous (second-order) transitions of the SF phase versus d in $h_z = 0$. For $h_z =$

$\bar{\mu}_z = 0$ for which $\theta = 90^\circ$ in Fig. 15, the reduced Hamiltonian (98) for the SF phase can be separated into unperturbed \mathcal{H}_0 and perturbed parts \mathcal{H}' as

$$\begin{aligned} \frac{\mathcal{H}}{k_B T_{NJ}} &= \frac{\mathcal{H}_0}{k_B T_{NJ}} + \frac{\mathcal{H}'}{k_B T_{NJ}}, \\ \frac{\mathcal{H}_0}{k_B T_{NJ}} &= -d S_z^2, \\ \frac{\mathcal{H}'}{k_B T_{NJ}} &= b_x S_x, \end{aligned} \quad (99a)$$

where

$$b_x = \frac{3\bar{\mu}_0}{S+1} \quad (99b)$$

is the reduced exchange field for AFM ordering in Eq. (19), assumed here to be infinitesimal. Also $\bar{\mu}_0 \equiv \bar{\mu}_{0x}$ for the central moment $\bar{\mu}_i$ under consideration that points in the $+x$ direction.

For $t \rightarrow t_N^-$, $\bar{\mu}_0$ becomes infinitesimally small, as assumed in the present perturbation theory treatment, and hence one can set $t = t_N \equiv T_N/T_{NJ}$ in this limit. To first order in $\bar{\mu}_0$, for integer spins Eqs. (35) yield the expression from which t_N can be numerically solved for, given by

$$1 = \frac{3}{dS(S+1)Z_S} \sum_{m_S=-S}^S \left[\frac{S(S+1) + m_S^2}{4m_S^2 - 1} \right] e^{dm_S^2/t_N},$$

$$Z_S = \sum_{m_S=-S}^S e^{dm_S^2/t_N} \quad (\text{integer spins}), \quad (100a)$$

where a multiplicative factor of $\bar{\mu}_0$ on both sides of the top equation has been divided out. Using Eqs. (44), t_N can be calculated for half-integer spins by solving for it in the expression

$$1 = \frac{3}{S(S+1)Z_S} \left\{ \frac{2}{d} \sum_{m_S=3/2}^S \left[\frac{S(S+1) + m_S^2}{4m_S^2 - 1} \right] e^{dm_S^2/t_N} + \frac{e^{d/4t_N}}{2} \left[\frac{S(S+1) + 1/4}{t_N} - \frac{S(S+1) - 3/4}{d} \right] \right\}$$

(half integer spins). (100b)

For numerical calculations of t_N we used the **FindRoot** utility of **Mathematica**.

One sees from Eqs. (100) that t_N of the SF phase in $H = 0$ only depends on S and d and not on f_J . From its derivation, the t_N obtained from Eqs. (100) is for continuous (second-order) transitions only. Plots of t_N versus d for $S = 1$ to $7/2$ in $1/2$ increments obtained using Eqs. (100) are shown in Fig. 16. All data sets have the correct limit $t_N(d \rightarrow 0) = 1$. One also sees that second-order transitions only occur for d values below an S -dependent maximum value to which a minimum t_N corresponds. This feature is reflected in plots of $\bar{\mu}_0(t)$ in Fig. 17(a) below which show first-order transitions versus t for $S = 1$ with $d \geq 3/2$ (cf. Fig. 16). One also

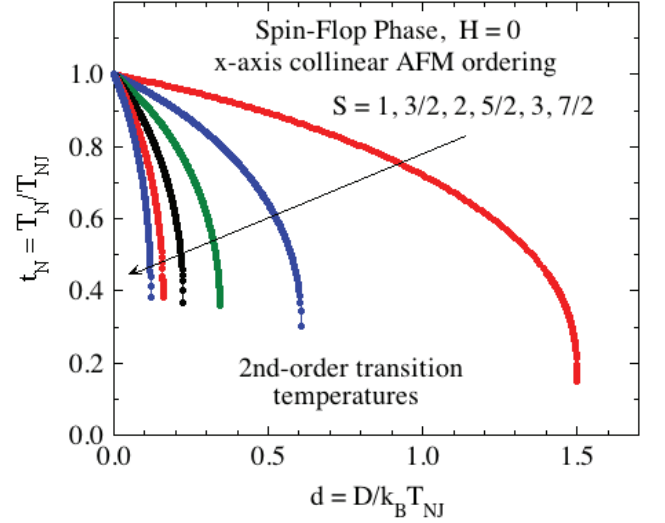


FIG. 16: (Color online) Reduced transition temperature t_N of the spin-flop phase versus reduced anisotropy parameter d calculated from Eqs. (100) for the listed spin values. These data give the t_N and d ranges for second-order transitions of $\bar{\mu}_0$ versus temperature. The missing part of each curve gives the t_N range for first-order transitions [see Fig. 17(a) for $S = 1$].

sees that with $d > 0$, t_N is suppressed with respect to the value for $d = 0$. This is opposite to the behavior for AFM ordering along the z axis, for which $d > 0$ increases the Néel temperature. Related to this feature, the stable phase for $H = 0$ is shown later to be the AFM phase for all t ; i.e., the SF phase is unstable at all temperatures in $H = 0$ as would have been anticipated.

C. Ordered Moment versus Temperature in Zero Field

For $h_z = \bar{\mu}_z = 0$ the reduced Hamiltonian for the SF phase is again given by Eq. (99a), but where here $\bar{\mu}_0$ is not assumed to be small so perturbation theory cannot be used to calculate it. The $2S + 1$ eigenenergies of the nondiagonal Hamiltonian are labeled ϵ_n . Using Eq. (14), the magnetic moment operator is given by

$$\bar{\mu}_{0n}^{\text{op}} = -\frac{1}{S} \frac{\partial \epsilon_n}{\partial h_{\text{exch}0}} = -\left(\frac{S+1}{3S} \right) \frac{\partial \epsilon_n}{\partial \bar{\mu}_0}. \quad (101)$$

The thermal-average $\bar{\mu}_0(t)$ is obtained by solving the self-consistency equation

$$\bar{\mu}_0 = -\frac{S+1}{3SZ_S} \sum_{n=1}^{2S+1} \frac{\partial \epsilon_n}{\partial \bar{\mu}_0} e^{-\epsilon_n/t}, \quad (102a)$$

$$Z_S = \sum_{n=1}^{2S+1} e^{-\epsilon_n/t}, \quad (102b)$$

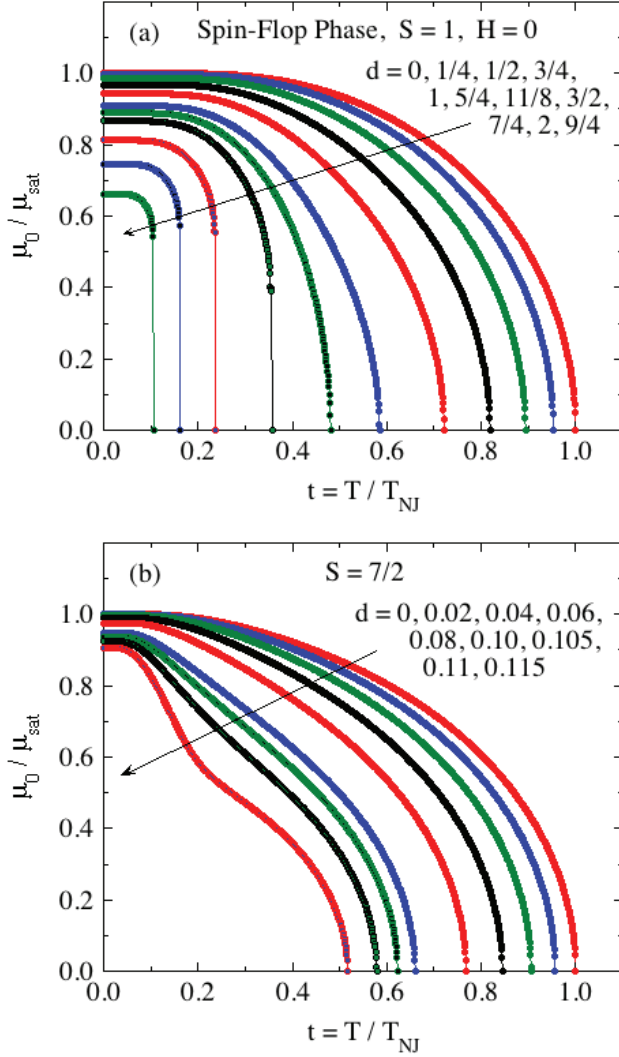


FIG. 17: (Color online) Reduced ordered moment $\bar{\mu}_0$ of the spin-flop phase in zero field for (a) $S = 1$ and (b) $S = 7/2$ for the listed values of reduced anisotropy parameter d , calculated from Eqs. (102). Several transitions in (a) are seen to be first order for sufficiently large d , consistent with Fig. 16. The d values for $S = 7/2$ in (b) are small enough that all transitions shown are second order (cf. Fig. 16).

where $\bar{\mu}_0$ on the right sides of these equations is contained in the each of the $2S+1$ expressions for ϵ_n . Equations (102) are valid for both integer and half-integer spins.

Shown in Fig. 17 are plots of $\bar{\mu}_0$ versus reduced temperature t for $S = 1$ and $S = 7/2$ and several values of reduced anisotropy parameter d as listed. For $S = 1$, plots with $d \geq 3/2$ are included for which no second-order transition exists for which $\bar{\mu}_0$ goes continuously to zero at the Néel temperature according to Fig. 16. Thus for these values of d the transitions are first order. Furthermore, for $d > 0$, the ordered moment at $t = 0$ is less than unity. This occurs because the ground state energy level

has negative curvature (see Fig. 39 in the Supplementary Information [19]), and because the exchange field at $t = 0$ is finite.

D. High-Field Magnetization

Using the full reduced spin Hamiltonian (98) and the magnetic moment operators

$$\bar{\mu}_x^{\text{op}} = -\frac{1}{S} \frac{\partial \epsilon_n}{\partial b_x} = -\frac{S+1}{3S} \frac{\partial \epsilon_n}{\partial \bar{\mu}_x}, \quad (103a)$$

$$\bar{\mu}_z^{\text{op}} = -\frac{1}{S} \frac{\partial \epsilon_n}{\partial b_z} \Big|_{b_z=3f_J \bar{\mu}_z/(S+1)+h_z}, \quad (103b)$$

the thermal-average values of $\bar{\mu}_x$ and $\bar{\mu}_z$ are calculated for each t and h_z by solving the two simultaneous equations

$$\bar{\mu}_x = -\frac{1}{SZ_S} \sum_{n=1}^{2S+1} \frac{\partial \epsilon_n}{\partial b_x} e^{-\epsilon_n/t} \quad (104a)$$

$$= -\frac{S+1}{3SZ_S} \sum_{n=1}^{2S+1} \frac{\partial \epsilon_n}{\partial \bar{\mu}_x} e^{-\epsilon_n/t},$$

$$\bar{\mu}_z = -\frac{1}{SZ_S} \sum_{n=1}^{2S+1} \frac{\partial \epsilon_n}{\partial b_z} \Big|_{b_z=h_z+3\frac{f_J \bar{\mu}_z}{S+1}} e^{-\epsilon_n/t}, \quad (104b)$$

$$Z_S = \sum_{n=1}^{2S+1} e^{-\epsilon_n/t}.$$

These two equations for $\bar{\mu}_x$ and $\bar{\mu}_z$ were solved iteratively for given values of S , f_J , d , t and h_z . First a starting value of $\bar{\mu}_x \sim 1$ was inserted into Eq. (104b), and $\bar{\mu}_z$ solved for. This value of $\bar{\mu}_z$ was inserted into Eq. (104a) and $\bar{\mu}_x$ solved for. This procedure was iterated until the difference in each variable in subsequent iterations was less than 10^{-10} .

Shown in Fig. 18(a) are plots of $\theta = \arctan(\bar{\mu}_x/\bar{\mu}_z)$ in Fig. 15 versus reduced field h_z calculated using Eqs. (104) for different reduced temperatures t with $S = 1$, $f_J = -1$ and $d = 0.5$. For each t one sees a second-order transition at which $\theta(t) \rightarrow 0$ at the reduced spin-flop field $h_z \equiv h_{\text{SF}}(t)$. The h_{SF} for $S = 1$, $f_J = -1$ and $d = 0.5$ is plotted versus t in Fig. 18(b). Also shown in Fig. 18(b) is the AFM critical field h_c versus t for the same parameters, obtained from the data in Fig. 12(a). The crossover between these two curves in Fig. 18(b) occurs in part because a given value of $d > 0$ suppresses the t_N of the SF phase below unity whereas it increases the t_N of the AFM phase above unity.

The normalized thermal-average moment $\bar{\mu}_z \equiv \mu_z/\mu_{\text{sat}}$ for the SF phase calculated using Eqs. (104) is plotted versus h_z in Fig. 19(a) for $S = 1$, $f_J = -1$ and $d = 0.5$ at the reduced temperatures t indicated. The slopes of $\bar{\mu}(h_z)$ in the SF state for given values of f_J , S and d at $t < t_N$ are seen to be field and temperature dependent. The black filled circles are the SF to PM transition

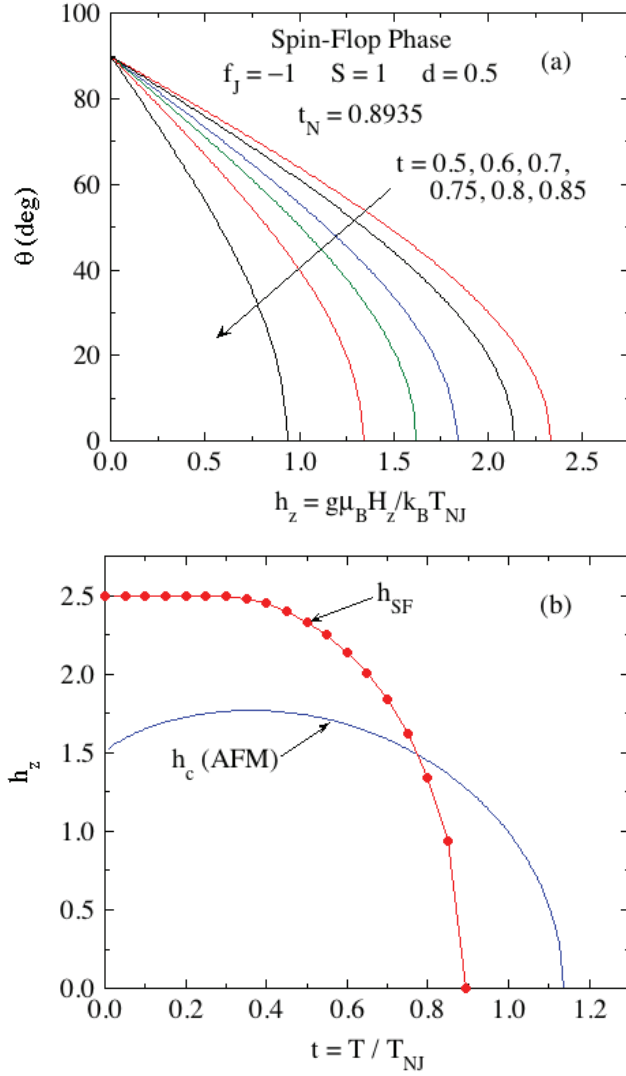


FIG. 18: (Color online) (a) Angle θ between an ordered moment in the spin-flop phase and the z axis versus h_z for $S = 1$, $f_J = -1$ and $d = 0.5$ for six values of the reduced temperature t . (b) Spin-flop transition field h_{SF} between the spin-flop (SF) and paramagnetic (PM) phases versus t for $S = 1$, $f_J = -1$ and $d = 0.5$. This transition field is the field at which $\theta \rightarrow 0$ with increasing h_z such as obtained from the data in (a). The data in (a) and (b) were calculated using Eqs. (104). Also shown in (b) is the AFM critical field h_c versus t for the same parameters, obtained from Fig. 12(a).

fields h_{SF} for the respective temperatures. At these values of h_z , there are discontinuities in the slopes of $\bar{\mu}_z$ versus t , indicative of the second-order nature of the SF-PM transition as shown more clearly in the chordal slope $\bar{\mu}_z/h_z$ versus t data in Fig. 19(b).

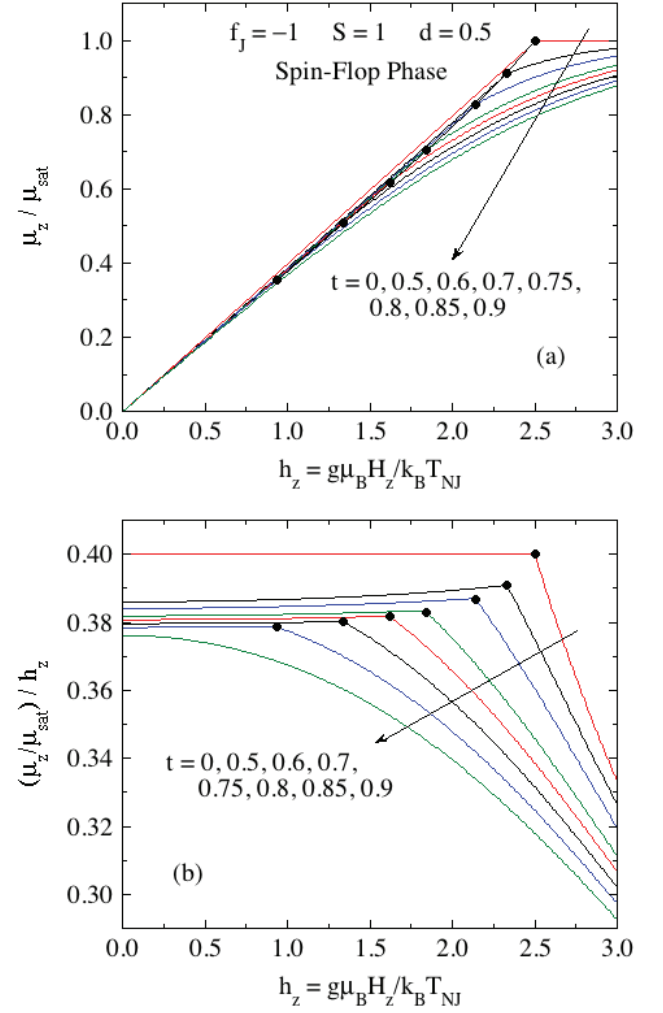


FIG. 19: (Color online) (a) Reduced ordered moment $\bar{\mu}_z$ of the SF phase versus reduced field h_z along the z axis for $S = 1$, $f_J = -1$ and $d = 0.5$ at the reduced temperatures t indicated. Also shown as filled black circles are the SF to PM transition fields h_{SF} for the respective t values from Fig. 18. For $t \geq t_N(h_z = 0) = 0.8935$ the system is in the PM state for all h_z . (b) Chordal slope $\bar{\mu}_z/h_z$ versus h_z obtained from the data in (a). The SF to PM phase transition at each t is characterized by a discontinuity in $\bar{\mu}_z/h_z$ versus t , again marked by a filled black circle for each t shown. The temperature $t = 0.9$ is slightly above $t_N(h_z = 0)$ so there is no transition versus h_z for this t .

VII. MAGNETIC FIELDS APPLIED ALONG THE UNIAXIAL EASY AXIS: PHASE DIAGRAMS

Which of the AFM, SF and PM phases at a given temperature and field is more stable is determined by which phase has the lowest free energy. Here we calculate the reduced free energies f_{mag} versus reduced z -axis field h_z at a number of reduced temperatures t for each of these phases for the same parameters $S = 1$, $d = 0.5$ and

$f_J = -1$. The free energy of the PM phase appears as part of the calculations of those of the AFM and SF phases versus t and h_z .

In order to calculate the partition function Z_S for the AFM phase one must first calculate the t -dependent energy eigenvalues using the t -dependent values of $\bar{\mu}_{1z}$ and $\bar{\mu}_{2z}$ from Eqs. (92) such as those plotted in Fig. 11. The reduced energy eigenvalues of the two sublattices 1 and 2 versus the respective spin magnetic quantum numbers m_{S1} and m_{S2} of sublattices 1 and 2 are

$$\epsilon(m_{S1}, m_{S2}) = (h_{\text{exch}1z} + h_z)m_{S1} + (h_{\text{exch}2z} + h_z)m_{S2} \quad (105)$$

where the reduced exchange fields are given in Eqs. (91). Since m_{S1} and m_{S2} are independent of each other, the energy of a pair of spins with one spin on each sublattice is

$$\begin{aligned} \epsilon(m_{S1}, m_{S2}) &= \epsilon_1(m_{S1}) + \epsilon_2(m_{S2}), \\ Z_S(t, h_z) &= Z_{S1}(t, h_z)Z_{S2}(t, h_z). \end{aligned} \quad (106)$$

The average free energy per spin is then obtained from Eq. (29a) as

$$f_{\text{mag}}(t, h_z) = -\frac{1}{2}t \ln Z_S(t, h_z). \quad (107)$$

For the SF phase, the reduced Hamiltonian is given in Eq. (98), where $\bar{\mu}_x(h_z, t)$ and $\bar{\mu}_z(h_z, t)$ are determined by solving Eqs (104) such as shown for $\bar{\mu}_z(h_z, t)$ in Fig. 19(a). One inserts these values into Eq. (98) and diagonalizes the Hamiltonian to obtain the t - and h_z -dependent energy eigenvalues. Using these, one then calculates the partition function and then $f_{\text{mag}}(h_z, t)$.

The f_{mag} for the AFM and SF phases versus h_z were calculated for $S = 1$, $d = 0.5$ and $f_J = -1$ at various reduced temperatures t as described above. Some of the results are shown for the AFM and SF phases in Figs. 20(a) and 20(b), respectively. By finding which of the AFM, SF or PM phases is stable versus h_z and t the phase diagram was constructed as shown in Fig. 21(a). The upper boundary of the SF phase is part of the $h_{\text{SF}}(t)$ curve in Fig. 18(b) and the phase boundary to the right of the AFM phase region is part of the $h_c(t)$ curve in the same figure. The AFM/PM and SF/PM transitions are inferred from our calculations to be thermodynamically of second-order because the free energy difference between them changes continuously on crossing the respective phase transition curve versus h_z at fixed t . On the other hand, the intrinsic first-order nature of the AFM/SF transition is manifested by a discontinuous change in the free energy on traversing the transition curve versus field. The phase diagram is qualitatively similar to phase diagrams from the literature for fields applied parallel to the easy axis of a collinear Heisenberg antiferromagnet with uniaxial anisotropy where no first-order phase transitions occur between the AFM and PM phases [21–23]. The XXZ model with uniaxial anisotropy in spin space shows similar phase diagrams [24, 25].

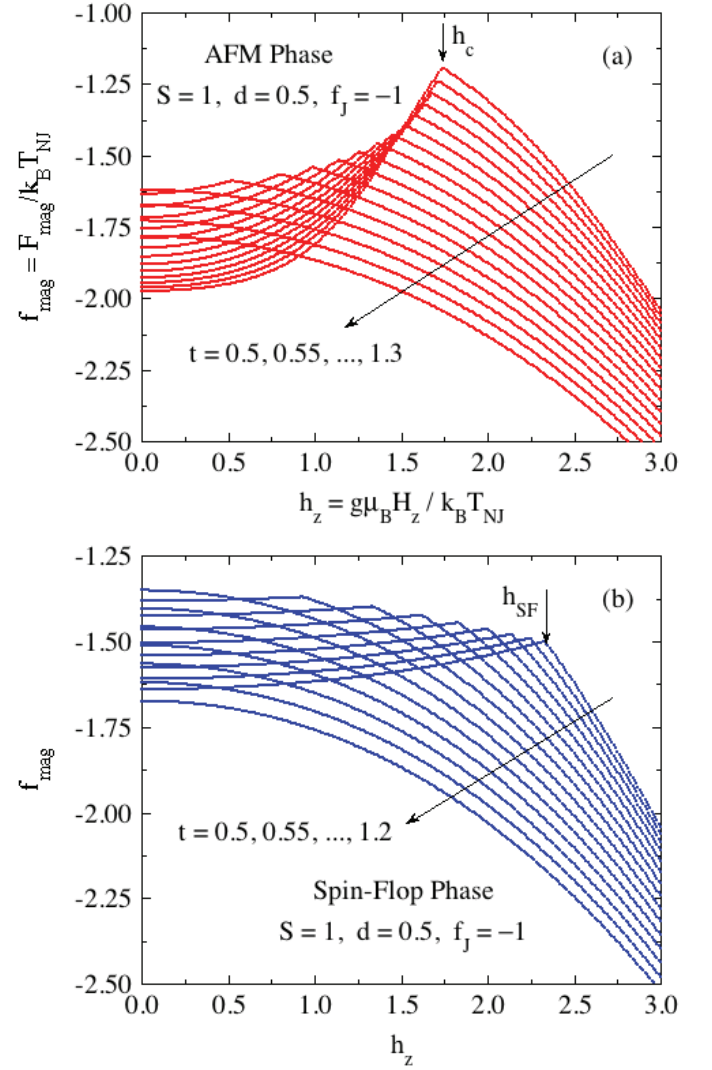


FIG. 20: (Color online) Reduced magnetic free energy f_{mag} versus reduced applied field h_z at the reduced temperatures t indicated for the (a) the antiferromagnetic phase and (b) spin-flop phase with $S = 1$, $d = 0.5$ and $f_J = -1$. The cusps in the data in (a) occur at the critical fields h_c and those in (b) occur at the spin-flop transition fields h_{SF} in Fig. 18, as indicated in the figures for $t = 0.5$, respectively.

We also calculated the phase diagrams for $S = 1$, $d = 0.5$ and two values of $f_J > -1$ in the same manner as for $f_J = -1$. This increase in $f_J = \theta_{PJ}/T_{NJ}$ from -1 corresponds to including ferromagnetic interactions between a representative spin and its neighbors. The phase diagram for $f_J = -0.75$ shown in Fig. 21(b) is similar to that for $f_J = -1$ in Fig. 21(a) but with shifted transition curves. On the other hand, the phase diagram for $f_J = 0$ shown in Fig. 21(c) has new features. First, the AFM/PM transition curve at fields above the SF phase region exhibits a tricritical point as already discussed with respect to Fig. 14. Second, the spin-flop phase is reentrant, appearing with decreasing field and then disappearing at a

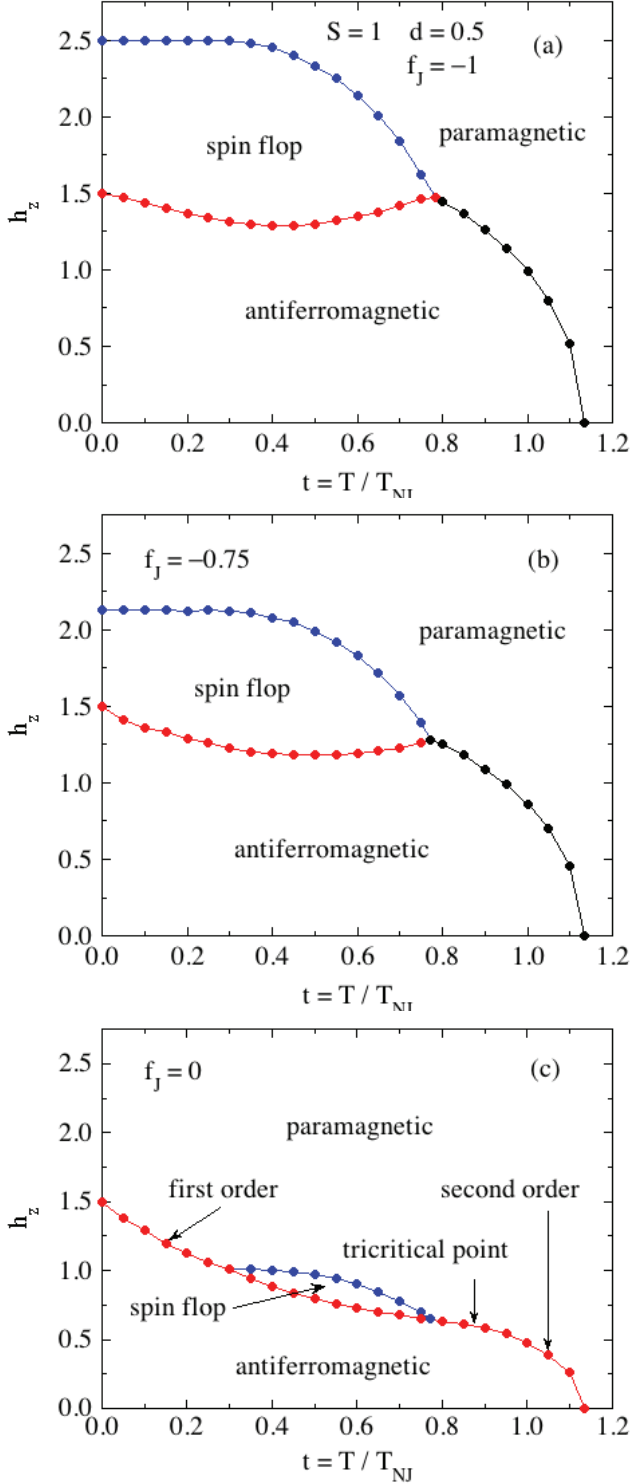


FIG. 21: (Color online) Phase diagram for collinear antiferromagnetic ordering along the z axis versus reduced temperature t and applied magnetic field h_z for spins $S = 1$ with reduced anisotropy parameter $d = D/k_B T_{NJ} = 0.5$ and parameter $f_J = \theta_{PJ}/T_{NJ}$ values of (a) -1 , (b) -0.75 and (c) 0 . The phases in competition are the antiferromagnetic (AFM) phase, the paramagnetic (PM) phase and the spin-flop (SF) phase. The AFM/SF transition is intrinsically first order and the SF/PM and AFM/PM transitions are both second order for $f_J = -1$ and -0.75 . For $f_J = 0$ one sees a reentrant spin-flop phase bubble and a tricritical point in the high-field region of the AFM/PM transition curve (cf. Fig. 14).

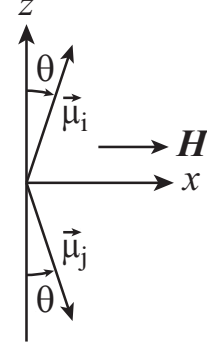


FIG. 22: (Color online) Geometry of two representative ordered moments $\vec{\mu}_i$ and $\vec{\mu}_j$ in the AFM phase with a field applied along the perpendicular x axis. Both moments have equal magnitudes and make equal angles θ with respect to the easy z axis.

lower field, resulting in a topological change to a spin-flop bubble in the phase diagram. The AFM/PM phase transitions are first order at all fields below the tricritical point including fields lower than the minimum field for stability of the SF phase.

VIII. MAGNETIC FIELDS APPLIED PERPENDICULAR TO THE EASY AXIS

When a field is applied along the x axis, perpendicular to the easy z axis for $D > 0$, in the AFM state below $T_N(d)$ the ordered moments tilt towards the applied field as shown in Fig. 22. According to Fig. 22,

$$\vec{\mu}_i = \mu[\sin(\theta)\hat{\mathbf{i}} + \cos(\theta)\hat{\mathbf{k}}], \quad (108a)$$

$$\vec{\mu}_j = \mu[\sin(\theta)\hat{\mathbf{i}} - \cos(\theta)\hat{\mathbf{k}}], \quad (108b)$$

where μ is the thermal-average magnitude of both $\vec{\mu}_i$ and $\vec{\mu}_j$. Inserting Eqs. (108) into (22b) and using the definitions $\bar{\mu} = \mu/gS\mu_B$ as in Eq. (13a) gives

$$\mathbf{H}_{\text{exchi}} = \frac{3k_B T_{NJ} \bar{\mu}}{g\mu_B(S+1)} [f_J \sin(\theta)\hat{\mathbf{i}} + \cos(\theta)\hat{\mathbf{k}}]. \quad (109)$$

A. Perpendicular Magnetic Susceptibility

Here we consider infinitesimally small fields H_x to calculate the perpendicular susceptibility $\chi_\perp \equiv \chi_x$ and we use second-order perturbation theory to obtain this quantity for arbitrary values of d , f_J , S and t .

For infinitesimal angle θ , to first order in H_x and θ the magnitude of each ordered moment is the value μ_0 in zero field. To first order in $\theta \propto \mu_x$, Eqs. (108) and (109)

give

$$\vec{\mu}_i = \mu_0(\theta\hat{\mathbf{i}} + \hat{\mathbf{k}}), \quad (110a)$$

$$\vec{\mu}_j = \mu_0(\theta\hat{\mathbf{i}} - \hat{\mathbf{k}}), \quad (110b)$$

$$\mathbf{H}_{\text{exchi}} = \frac{3k_B T_{NJ} \bar{\mu}_0}{g\mu_B(S+1)} (\theta f_J \hat{\mathbf{i}} + \hat{\mathbf{k}}), \quad (110c)$$

where $\bar{\mu}_0$ is the temperature-dependent reduced ordered moment in the AFM state at $H_x = 0$ as discussed in Sec. IV A. We assume $\theta \ll 1$ in Fig. 22 since $h_x \ll 1$. Therefore

$$\theta = \frac{\mu_x}{\mu_0} = \frac{\bar{\mu}_x}{\bar{\mu}_0}, \quad (111)$$

where μ_x is thermal average of the x component of the magnetic moment of a spin and μ_0 is unchanged to first order in θ as noted above. Substituting this into Eq. (110c) gives

$$\mathbf{H}_{\text{exchi}} = \frac{3k_B T_{NJ}}{g\mu_B(S+1)} (f_J \bar{\mu}_x \hat{\mathbf{i}} + \bar{\mu}_0 \hat{\mathbf{k}}). \quad (112)$$

The part of the Hamiltonian associated with the exchange field is then

$$\mathcal{H}_{\text{exchi}} = g\mu_B \mathbf{S} \cdot \mathbf{H}_{\text{exchi}} = \frac{3k_B T_{NJ}}{S+1} (f_J \bar{\mu}_x S_x + \bar{\mu}_0 S_z). \quad (113)$$

Normalizing the Hamiltonian by $k_B T_{NJ}$ and including the anisotropy and applied field terms gives

$$\frac{\mathcal{H}}{k_B T_{NJ}} = \left(\frac{3f_J \bar{\mu}_x}{S+1} + h_x \right) S_x + \left(\frac{3\bar{\mu}_0}{S+1} \right) S_z - d S_z^2, \quad (114)$$

where d is defined in Eq. (9) and according to Eq. (6) the reduced applied field is

$$h_x = \frac{g\mu_B H_x}{k_B T_{NJ}}. \quad (115)$$

To use second-order perturbation theory, we write Hamiltonian (114) as the sum of a diagonal unperturbed part \mathcal{H}_0 and a perturbed part \mathcal{H}' :

$$\frac{\mathcal{H}}{k_B T_{NJ}} = \frac{\mathcal{H}_0}{k_B T_{NJ}} + \frac{\mathcal{H}'}{k_B T_{NJ}}, \quad (116a)$$

$$\frac{\mathcal{H}_0}{k_B T_{NJ}} = b_z S_z - d S_z^2, \quad (116b)$$

$$\frac{\mathcal{H}'}{k_B T_{NJ}} = b_x S_x, \quad (116c)$$

$$b_x = \frac{3f_J \bar{\mu}_x}{S+1} + h_x, \quad (116d)$$

$$b_z = \frac{3\bar{\mu}_0}{S+1}, \quad (116e)$$

where $\bar{\mu}_0(t)$ is calculated using Eq. (69). The perpendicular magnetizations for both integer and half-integer S are calculated using Eqs. (35) in Sec. II G. These equations hold for integer spins at all temperatures. For the

temperature range $t \geq t_N$ in which the ordered moment $\bar{\mu}_0$ is zero, we set $b_z = 10^{-6}$ for half-integer spins, with negligible error in the derived perpendicular susceptibility.

To first order in b_x , Eqs. (35) yield

$$\bar{\mu}_x = b_x F_{x1}, \quad (117)$$

where the function $F_{x1}(d, b_z, t)$ is given in Eq. (35d). Inserting Eq. (116d) for b_x into (117) and solving for $\bar{\mu}_x$ gives

$$\bar{\mu}_x = \frac{\frac{S+1}{3} h_x}{\frac{S+1}{3F_{x1}} - f_J}. \quad (118)$$

Then using Eq. (25) gives the reduced perpendicular susceptibility $\bar{\chi}_\perp$ as

$$\bar{\chi}_\perp \equiv \frac{\chi_\perp T_{NJ}}{C_1} = \frac{1}{\frac{S(S+1)}{3F_{x1}} - f_J} \quad (\text{integer spins}). \quad (119)$$

where the single-spin Curie constant C_1 is given in Eq. (1b).

We find $\bar{\chi}_\perp$ to be finite at $t = 0$, given by

$$\frac{1}{\bar{\chi}_\perp(t=0)} = 1 - f_J + \frac{d}{3}(S+1)(2S-1). \quad (120)$$

Expanding Eq. (119) to second order in $1/t$ for the high-temperature behavior gives the Curie-Weiss law (1) with reduced Weiss temperature

$$\frac{\theta_{p\perp}}{T_{NJ}} = f_J - d \left[\frac{(2S-1)(2S+3)}{30} \right]. \quad (121a)$$

Multiplying both sides of this equation by T_{NJ} and using the definitions $f_J \equiv \theta_{pJ}/T_{NJ}$ and $d = D/k_B T_{NJ}$ gives

$$\theta_{p\perp} = \theta_{pJ} + \theta_{pD\perp}, \quad (121b)$$

$$\theta_{pD\perp} = -\frac{D}{k_B} \left[\frac{(2S-1)(2S+3)}{30} \right], \quad (121c)$$

which is the sum of the contributions from the exchange interactions θ_{pJ} and the uniaxial anisotropy $\theta_{pD\perp}$. The latter expression is identical to that found in Eq. (54) in the presence of exchange interactions and in Eq. (154) in the Supplementary Information [19] in the absence of these interactions. Thus the Weiss temperatures from different interactions are additive as noted previously.

Shown in Fig. 23 are plots of $\bar{\chi}_\perp$ versus t for fixed $f_J = -1$ and integer spins $S = 1$ to $7/2$ in increments of $1/2$ with $d = 0.1$ and $d = 0.5$ obtained using Eq. (119). Contrary to MFT predictions for the exchange interaction with or without a magnetic dipole anisotropy [4] or a generic anisotropy field where $\bar{\chi}_\perp$ is found to be independent of temperature for $T \leq T_N$, here we find that a uniaxial anisotropy with $D > 0$ causes $\bar{\chi}_\perp$ to decrease with decreasing temperature below T_N . The $\bar{\chi}_\perp(t=0)$

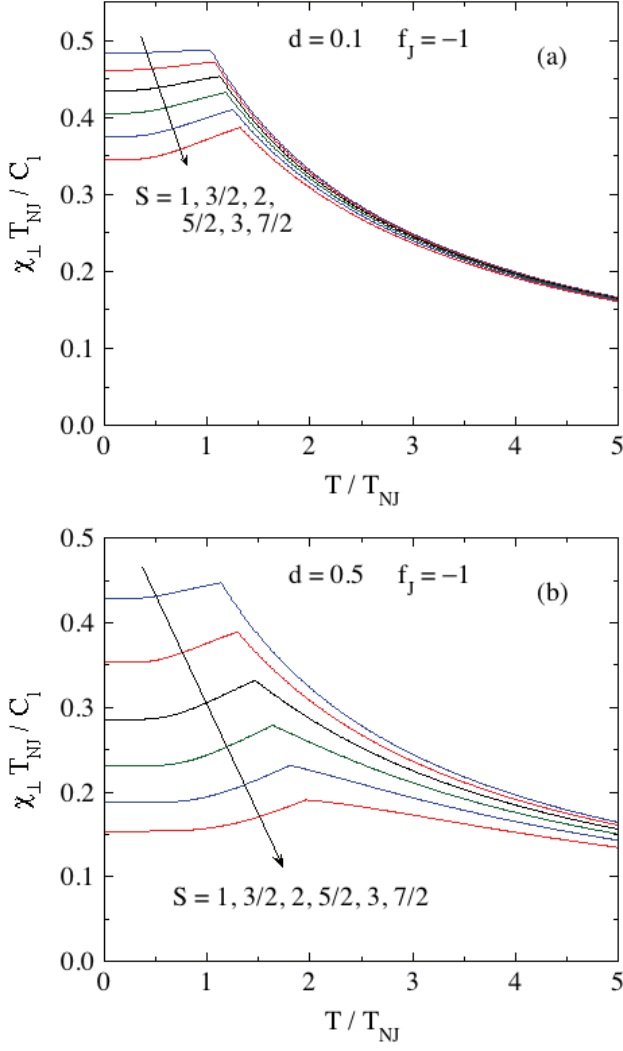


FIG. 23: (Color online) Normalized magnetic susceptibility $\bar{\chi}_{\perp}(T) \equiv \chi_{\perp} T_{NJ}/C_1$ versus $t = T/T_{NJ}$ obtained using Eq. (119) for spins $S = 1$, to $7/2$ with $f_J = -1$ and reduced anisotropies (a) $d = 0.1$ and (b) $d = 0.5$.

values in Fig. 23 are in agreement with the general expression (120). A similar decrease in χ_{\perp} upon cooling below T_N was found in a MFT study for $S = 2$ in the presence of single-ion anisotropy [26]. Figure 24 shows plots of both χ_{\perp} and χ_{\parallel} versus t with $f_J = -1$ and $d = 0, 0.1$ and 0.5 for spins $S = 1$ and $S = 3$. One sees that $\chi_{\perp}(t > 1)$ in the PM state is increasingly suppressed relative to $\chi_{\parallel}(t > 1)$ with increasing d , and that this effect is accentuated with increasing S .

B. Torque on an Integer-Spin Ordered Moment due to the Axial Anisotropy

In Fig. 22 above is shown a representative thermal-average magnetic moment $\bar{\mu}_i$ that makes a polar angle θ with respect to the uniaxial z axis. Intuitively, the DS_z^2

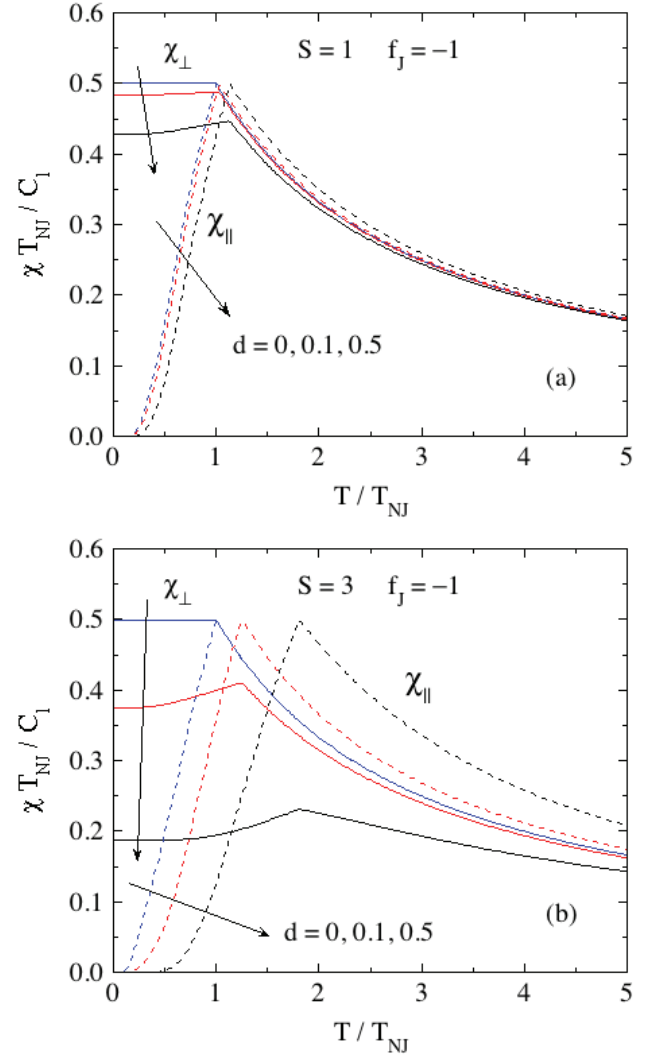


FIG. 24: (Color online) Normalized magnetic susceptibilities $\bar{\chi} \equiv \chi T_{NJ}/C_1$ where $\bar{\chi} = \bar{\chi}_{\perp}$ (solid curves) and $\bar{\chi} = \bar{\chi}_{\parallel}$ (dashed curves) versus $t = T/T_{NJ}$ obtained using Eqs. (119) and (90a), respectively, with $f_J = -1$ and $d = 0, 0.1$ and 0.5 for spins (a) $S = 1$ and (b) $S = 3$.

term in the spin Hamiltonian with $D > 0$ may lead to a torque $\vec{\tau}_D$ on $\bar{\mu}_i$ that tends to align $\bar{\mu}_i$ with the $+z$ axis. Here we show that this is the case and calculate $\vec{\tau}_D$ using a simple strategy. In equilibrium, the sum of the torques due to the axial anisotropy $\vec{\tau}_D$, the applied field $\vec{\tau}_H$ and the exchange field $\vec{\tau}_{\text{exch}i}$ on the thermal-average moment $\bar{\mu}_i$ must be zero. We know how to calculate the latter two torques. Hence we calculate $\vec{\tau}_D$ from

$$\vec{\tau}_D = -(\vec{\tau}_H + \vec{\tau}_{\text{exch}i}). \quad (122)$$

From that we calculate the lowest-order anisotropy energy

$$E_i = K_1 \sin^2 \theta \approx K_1 \theta^2 \quad (\theta \ll 1) \quad (123)$$

and the corresponding anisotropy constant K_1 . Although it has been stated that this is not a useful approach for

calculating K_1 [18], our approach gives the same expression for K_1 at $T = 0$ as they obtain by a different route. The temperature dependence of K_1 is also calculated and found to be proportional to the square of the ordered moment in the AFM state and therefore vanishes for $T \geq T_N$.

Here we calculate the torques on $\vec{\mu}_i$ using the same construct as used above to calculate χ_\perp with $D > 0$. We thus calculate the torques only to first order in θ . From Eqs. (108a) and (110c), one obtains

$$\vec{\tau}_{\text{exchi}} = \frac{3k_B T_{NJ} S \bar{\mu}_0^2}{S+1} \theta (f_J - 1) \hat{\mathbf{j}}. \quad (124)$$

The torque on $\vec{\mu}_i$ due to $\mathbf{H} = H_x \hat{\mathbf{i}}$ is

$$\vec{\tau}_H = \mu_0 H_x \hat{\mathbf{j}}. \quad (125)$$

Referring to Fig. 22, these torques both tend to rotate $\vec{\mu}_i$ away from the $+z$ axis. From Eq. (122) and the definitions of the reduced variables we thus obtain

$$\frac{\vec{\tau}_D}{k_B T_{NJ}} = - \left[S \bar{\mu}_0 h_x + \frac{3S \bar{\mu}_0^2 (f_J - 1)}{S+1} \theta \right] \hat{\mathbf{j}}. \quad (126)$$

The direction of this torque tends to align $\vec{\mu}_i$ parallel to the applied field in the $\hat{\mathbf{k}}$ direction.

In order to solve for K_1 in Eq. (123) one needs to write h_z in Eq. (126) in terms of θ . We first express $\bar{\mu}_x$ in terms of h_x . Using Eq. (25) one obtains

$$\bar{\mu}_x = \frac{S+1}{3} \bar{\chi}_\perp h_x. \quad (127)$$

From Fig. 22 and using $\theta \ll 1$ one has

$$\theta = \frac{\mu_x}{\mu_0} = \frac{\bar{\mu}_x}{\bar{\mu}_0}. \quad (128)$$

Inserting Eq. (127) into (128) and solving for h_x gives

$$h_x = \frac{\bar{\mu}_0 \theta}{\frac{S+1}{3} \bar{\chi}_\perp}. \quad (129)$$

Inserting this expression into Eq. (126) gives the torque from the axial anisotropy for $\theta \ll 1$ as

$$\frac{\vec{\tau}_D(t)}{k_B T_{NJ}} = - \left[\frac{3S \bar{\mu}_0^2(t)}{S+1} \right] \left[\frac{1}{\bar{\chi}_\perp(t)} + f_J - 1 \right] \theta \hat{\mathbf{j}}. \quad (130)$$

Finally, the anisotropy energy is obtained from τ_D as

$$\begin{aligned} \frac{E_i}{k_B T_{NJ}} &= \int_0^\theta \frac{\tau_D(\theta)}{k_B T_{NJ}} d\theta \\ &= \left[\frac{3S \bar{\mu}_0^2(t)}{S+1} \right] \left[\frac{1}{\bar{\chi}_\perp(t)} + f_J - 1 \right] \frac{\theta^2}{2}, \end{aligned} \quad (131)$$

and hence the anisotropy constant in Eq. (123) is

$$\frac{K_1(t)}{k_B T_{NJ}} = \left[\frac{3S \bar{\mu}_0^2(t)}{2(S+1)} \right] \left[\frac{1}{\bar{\chi}_\perp(t)} + f_J - 1 \right]. \quad (132)$$

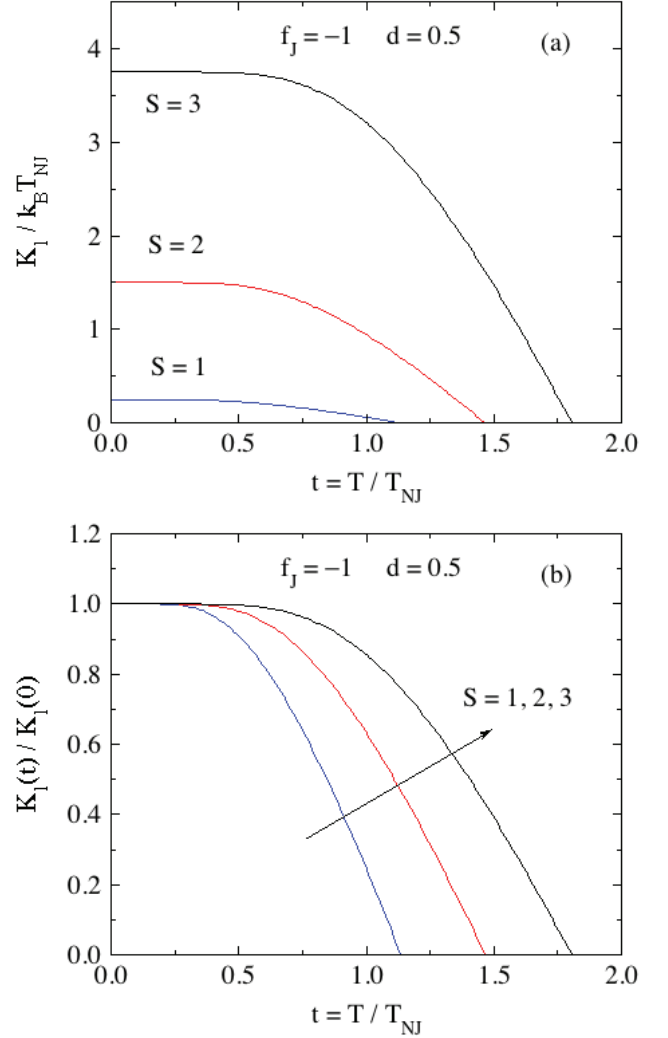


FIG. 25: (Color online) Normalized anisotropy constant (a) $K_1(t)/k_B T_{NJ}$ and (b) $K_1(t)/K_1(0)$ for integer spins $S = 1, 2$ and 3 and $d = 0.5$ versus reduced temperature t obtained using Eq. (132).

Since $\bar{\mu}_0 \rightarrow 0$ as $T \rightarrow T_N$, so does K_1 . From Eq. (132), in general K_1 is proportional to T_{NJ} and hence on the exchange interactions. However, as shown in the following section, for $t \rightarrow 0$ one finds, perhaps nonintuitively, that K_1 only depends on S and D and not on the exchange interactions explicitly.

Plots of $K_1(t)/k_B T_{NJ}$ and the normalized $K_1(t)/K_1(0)$ versus t are shown for integer spins $S = 1, 2, 3$, $d = 0.5$ and $f_J = -1$ in Figs. 25(a) and 25(b), respectively. The shapes of the curves do not depend strongly on S . The curves all approach zero linearly as $T \rightarrow T_N$ because $\bar{\mu}_0 \sim \sqrt{1-t}$ on approaching t_N from below. The curve in Fig. 25(b) for $S = 2$ is similar to those calculated from MFT for $S = 2$ and two values of d [27].

Anisotropy Constant K_1 at $T = 0$

Inserting $\bar{\mu}_0(t=0) = 1$ and $1/\bar{\chi}(t=0)$ in Eq. (120) into Eq. (132) gives

$$\frac{K_1(t=0)}{k_B T_{NJ}} = dS \left(S - \frac{1}{2} \right). \quad (133)$$

Then using the definition of d in Eq. (9) gives

$$K_1(t=0) = DS \left(S - \frac{1}{2} \right) \quad (\theta \ll 1). \quad (134)$$

The same result was given in Ref. [18] obtained using a different approach. Here, K_1 is obtained as the $t = 0$ limit of the t -dependent K_1 in Eq. (132). Indeed, the $t \rightarrow 0$ limits of $K_1(t)/k_B T_N$ in Fig. 25(a) are seen to agree with Eq. (133).

C. High-Field Perpendicular Magnetization and Perpendicular Critical Field

For the high-field behavior, it is convenient to use the same axes as in Fig. 15. The only change to be made to calculate the ordered moments in the parallel and perpendicular directions compared to the solutions for the SF phase with field along the z axis, is to change $-dS_z^2$ in the reduced spin Hamiltonian (98) to $-dS_x^2$. The field direction is still $\mathbf{H} = H_z \hat{\mathbf{k}}$, which is perpendicular to the easy x axis. In order to avoid confusion with the earlier notation for the SF phase, here we will refer to the z direction of the field as the \perp direction, so the induced magnetization is then $\mu_\perp(H_\perp)$. The method of solution is the same as given for the high-field magnetization of the SF phase in Sec. VID.

The dependence of $\bar{\mu}_\perp$ on h_\perp for $d = 0.5$, $f_J = -1$ and $S = 1$ is shown in Fig. 26(a) for several temperatures below t_N . The critical fields $h_{c\perp}$ for the second-order transitions from the canted AFM state to the PM state are denoted by filled black circles. The chordal slope $\bar{\mu}_\perp/h_\perp$ is plotted versus h_\perp for the same temperatures in Fig. 26(b). The same type of plots for $S = 3$ are shown in Fig. 27. These plots are qualitatively similar to the perpendicular magnetization curves of the spin-flop phase with $S = 1$, $d = 0.5$ and $f_J = -1$ in Fig. 19.

For plots as in Figs. 26(b) and 27(b), one defines the unreduced susceptibility as $\chi_\perp = \lim_{H_\perp \rightarrow 0} (\mu_\perp/H_\perp)$. The reduced susceptibility $\bar{\chi}_\perp$ is defined as in Eq. (119) and can be written in terms of $\bar{\mu}_\perp$ and h_\perp as

$$\bar{\chi}_\perp(t) \equiv \frac{\chi_\perp(t) T_{NJ}}{C_1} = \lim_{h_\perp \rightarrow 0} \left(\frac{3}{S+1} \right) \frac{\bar{\mu}_\perp(t)}{h_\perp}. \quad (135)$$

This relation is seen to be satisfied by comparing the low-field data in Figs. 26(b) and 27(b) with the corresponding data in Figs. 23 and 24.

The reduced perpendicular critical field $h_{c\perp}$ at each temperature is defined as the second-order transition field

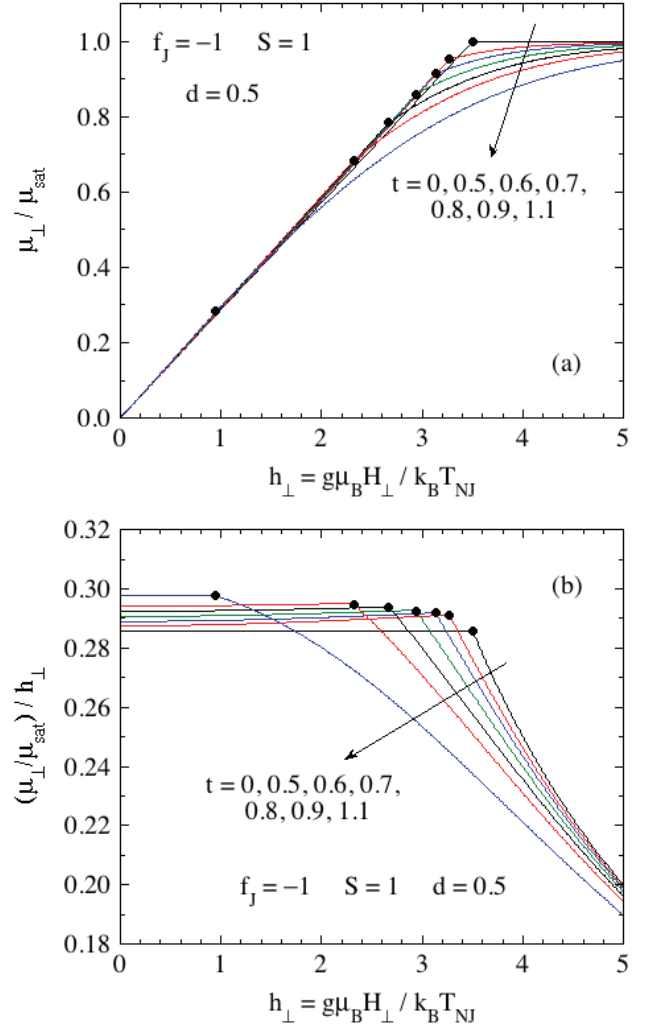


FIG. 26: (Color online) (a) Reduced magnetization $\bar{\mu}_\perp = \mu_\perp/\mu_{sat}$ versus reduced field h_\perp for the listed values of reduced temperature t for $f_J = -1$, $d = 0.5$ and $S = 1$. (b) Ratio of $\bar{\mu}_\perp/h_\perp$ versus h_\perp for the same temperatures as in (a). The filled black circles in (a) and (b) denote the normalized perpendicular critical fields $h_{c\perp}$.

between the canted AFM and the PM states. The $h_{c\perp}(t)$ is plotted versus t in Fig. 28, obtained from data as in Figs. 26 and 27. For each S , the $h_{c\perp}(t)$ curve separates the canted AFM state from the PM state, as indicated in Fig. 28.

In contrast to the case for $d = 0$ [16], the magnitude of the ordered moment in the canted AFM state

$$\bar{\mu} = \sqrt{\bar{\mu}_\parallel^2 + \bar{\mu}_\perp^2} \quad (136)$$

depends on the applied field, as shown in Fig. 29 for spins $S = 1$ and $S = 3$.

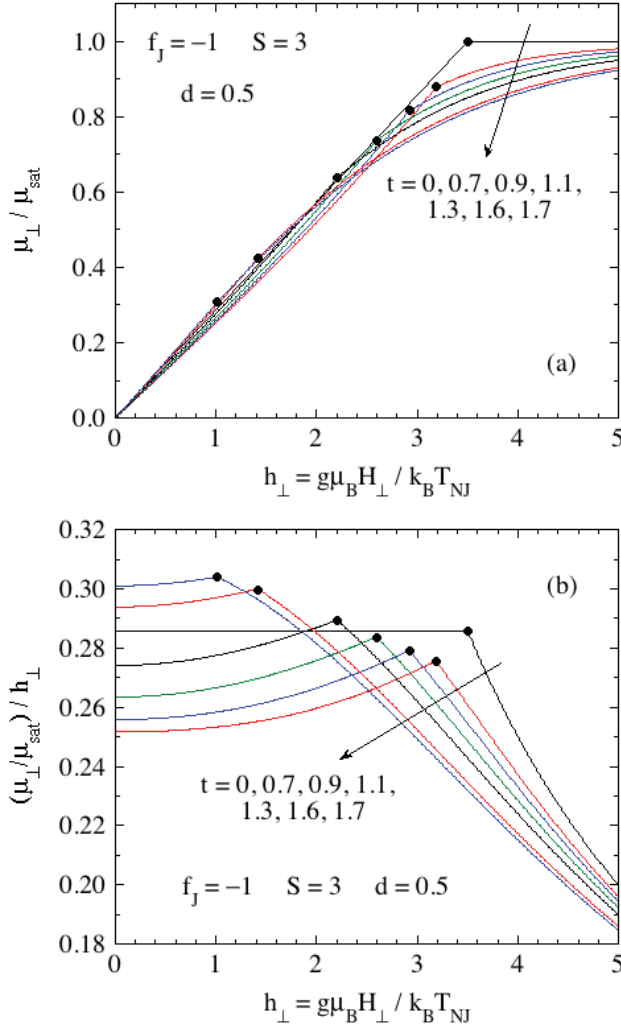


FIG. 27: (Color online) Same as Fig. 26 except with $S = 3$ and a different set of t values.

IX. IN-PLANE COLLINEAR AFM ORDERING WITH $D < 0$

When the axial anisotropy parameter $D < 0$, AFM ordering with ordered-moment alignments along the x axis, perpendicular to the z axis, is favored over z -axis AFM ordering because then the lowest-energy states have minimum values of $\langle S_z^2 \rangle$. In zero field, the magnetic induction \mathbf{B}_i seen by our central ordered moment $\vec{\mu}_i = \mu_x \hat{\mathbf{i}}$, assumed to be aligned in the $+x$ direction, consists only of the exchange field that is also aligned in the $+x$ direction and is given by Eq. (17) as

$$B_x = H_{\text{exch}0} = \frac{3k_B T_{NJ}}{g\mu_B(S+1)} \bar{\mu}_0. \quad (137a)$$

We use the definitions

$$\bar{\mu}_x \equiv \bar{\mu}_0 = \frac{\mu_x}{g\mu_B}, \quad d = \frac{D}{k_B T_{NJ}}, \quad t = \frac{T}{T_{NJ}}, \quad (137b)$$

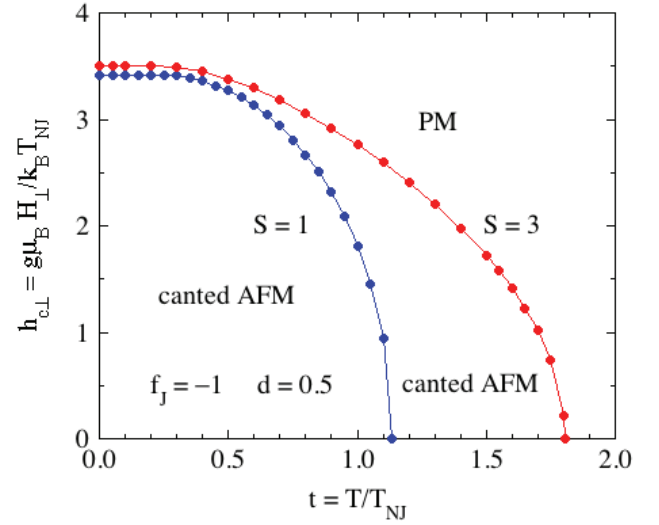


FIG. 28: (Color online) Reduced perpendicular critical field $h_{c\perp}$ versus reduced temperature t for spins $S = 1$ and $S = 3$ with reduced anisotropy parameter $d = 0.5$ and $f_J = -1$. These data were obtained from data such as in Figs. 26 and 27.

and utilize the second-order perturbation theory results for the moment μ_x induced by a magnetic induction B_x described generically in Sec. II G. As explained in that section, different expressions are obtained for integer and half-integer spins. Hence we expect and find the same dichotomy for the Néel temperatures.

A. Néel Temperature

For integer spins, substituting Eq. (137a) for B_x into Eq. (34c) and using the above definitions gives

$$\bar{\mu}_0 \equiv \frac{3\bar{\mu}_0}{S(S+1)d} F_{x1} \quad (\text{integer } S), \quad (138)$$

$$F_{x1} = \frac{1}{Z_S} \sum_{m_S=-S}^S \left[\frac{S(S+1) + m_S^2}{4m_S^2 - 1} \right] e^{dm_S^2/t},$$

where the partition function is

$$Z_S = \sum_{m_S=-S}^S e^{dm_S^2/t}. \quad (139)$$

For $t \rightarrow t_N^-$, one can divide out $\bar{\mu}_0$ on both sides of Eq. (138) and obtain an equation from which to numerically solve for the reduced ordering temperature $t_N = T_N/T_{NJ}$ versus d , given by

$$1 = \frac{3}{Z_S S(S+1)d} \sum_{m_S=-S}^S \frac{S(S+1) + m_S^2}{4m_S^2 - 1} \exp\left(\frac{dm_S^2}{t_N}\right) \quad (\text{integer } S). \quad (140a)$$

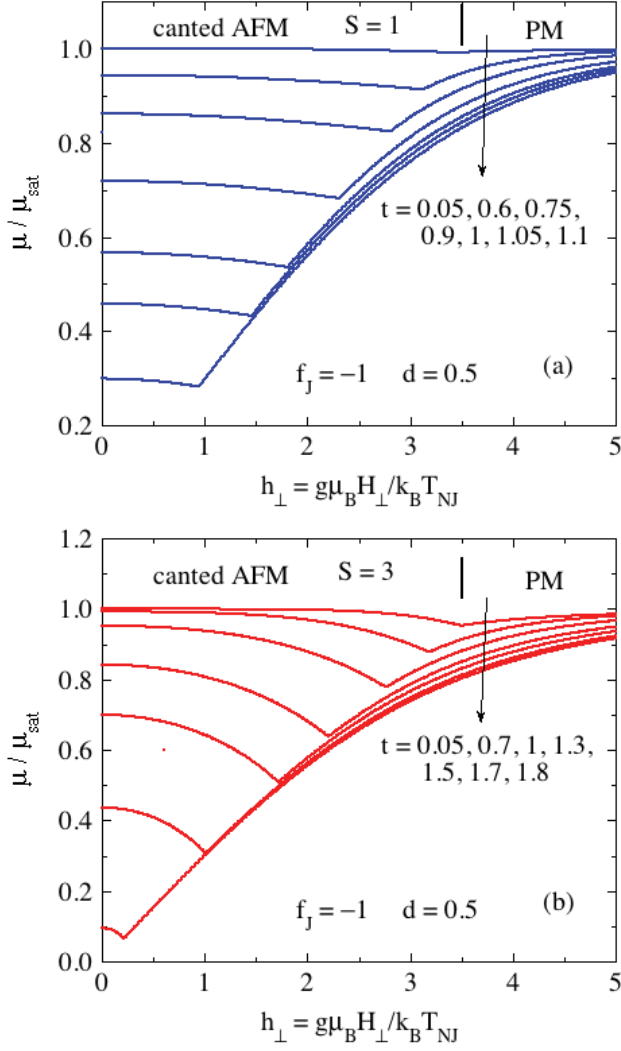


FIG. 29: (Color online) Dependence of the magnitude $\bar{\mu}$ on the reduced perpendicular field h_{\perp} at the listed temperatures for spins (a) $S = 1$ and (b) $S = 3$. The cusps in the data occur at the transition field between the canted AFM state at the lower fields and the PM state at higher fields, as indicated for $t = 0.05$ in each panel.

For half-integer spins, using Eq. (43) one obtains a different expression for t_N given by

$$1 = \frac{3}{Z_S S(S+1)d} \quad (\text{half integer } S) \quad (140b)$$

$$\times \left\{ \frac{1}{2} \left[\frac{S(S+1) + 1/4}{t_N/d} - S(S+1) + \frac{3}{4} \right] \exp\left(\frac{d}{4t_N}\right) + 2 \sum_{m_S=3/2}^S \frac{S(S+1) + m_S^2}{4m_S^2 - 1} \exp\left(\frac{dm_S^2}{t_N}\right) \right\}.$$

For $|d| \ll 1$, one obtains

$$t_N = 1 - \frac{dS(S+1)}{3} \quad (d < 0, |d| \ll 1, \text{ integer } S), \quad (141a)$$

$$t_N = 1 - \frac{d(2S-1)(16S^3 + 40S^2 + 36S + 9)}{96S(S+1)} \quad (d < 0, |d| \ll 1, \text{ half integer } S), \quad (141b)$$

which both yield $t_N = 1$ if $S = 1/2$ as required. The expression for integer S is quite different from that in Eq. (76a) for z -axis ordering with integer S and $d > 0$. For both integer and half-integer spins, one sees that a positive d suppresses t_N whereas a negative d enhances it, consistent with expectation for x -axis ordering.

The variations of t_N versus (negative) d for $S = 1$ to $S = 7/2$ are shown above in Figs. 4(b) and 4(c) for integer and half-integer spins, respectively. One sees that with increasingly negative values of d , t_N initially increases for all values of S , reaches a maximum at $d \sim -1$ and then decreases. For integer spins, t_N crashes to zero at $d = -3$. The reason is that the anisotropy energy is $-dS_z^2$ and for integer spins a negative d means the ground state has $S_z = 0$ and is hence nonmagnetic. For half-integer spins as in Figs. 4(c), the same situation leads to the ground state having $S_z = 1/2$ even though $S \geq 3/2$; hence the spin value is effectively diluted for large negative d but in this case t_N approaches a constant value for large negative values of d . In the limit of large negative d , for half-integer spins we obtain

$$t_N(d \rightarrow -\infty) = \frac{3}{4} \left[1 + \frac{1}{4S(S+1)} \right]. \quad (142)$$

B. Ordered Moment versus Temperature

For $h_z = \bar{\mu}_z = 0$, the ordered moments are aligned along the x axis and the reduced Hamiltonian for in-plane AFM ordering is given by Eq. (116b). Then using Eq. (15a) with $b_x = h_{\text{exch}0} = 3\bar{\mu}_0/(S+1)$ from Eq. (19), the thermal-average ordered moment $\bar{\mu}_0(t)$ at each t is obtained by solving

$$\bar{\mu}_0(t) = -\frac{S+1}{3SZ_S} \sum_{n=1}^{2S+1} \frac{\partial \epsilon_n}{\partial \bar{\mu}_0} e^{-\epsilon_n/t}, \quad (143a)$$

$$Z_S = \sum_{n=1}^{2S+1} e^{-\epsilon_n/t}. \quad (143b)$$

These equations are valid for both integer and half-integer spins.

Plots of $\bar{\mu}_0$ versus t and versus T/T_N for $S = 1$ and $S = 7/2$ are shown in Figs. 30 and 31, respectively, each with reduced anisotropy parameters $d = 0, -0.5, -2$ and -4 . For this in-plane orientation of the easy axis, the normalized saturation moment does not go to unity at $T \rightarrow 0$ for $d < 0$, contrary to the case of z -axis ordering with $d > 0$. On the other hand, with $d > 0$ a suppression

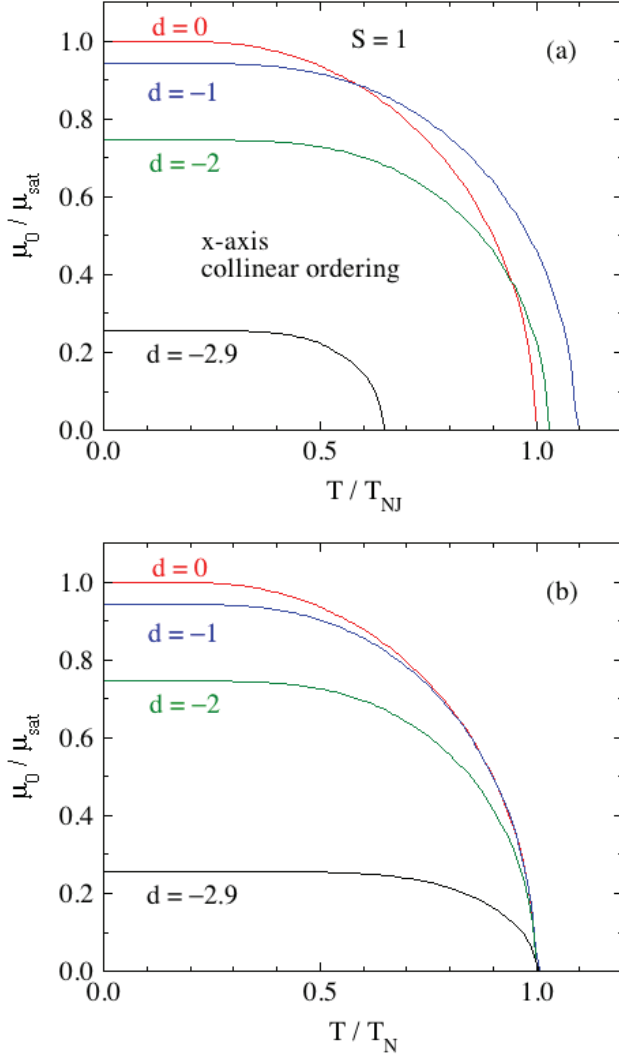


FIG. 30: (Color online) Reduced ordered moment $\bar{\mu}_0 = \mu_0/\mu_{\text{sat}}$ versus reduced temperatures (a) T/T_{NJ} and (b) T/T_N calculated using Eqs. (143) for spins $S = 1$ with x -axis collinear AFM ordering with reduced anisotropy parameters $d = D/k_B T_{\text{NJ}} = 0, -1, -2$ and -2.9 .

of the ordered moment at $T = 0$ was found for the spin-flop phase in Fig. 17, as with x -axis ordering in Figs. 30 and 31.

From Fig. 30(a), one sees that with increasingly negative values of d , t_N for $S = 1$ first increases, then decreases, and then strongly decreases for $d \rightarrow -3$, consistent with the explicit calculation of $t_N(d)$ for $S = 1$ in Fig. 4(b) above. On the other hand, with increasingly negative d , one sees from Fig. 31(a) that $T_N(d)$ for $S = 7/2$ initially increases but asymptotes to a constant value somewhat less than unity, consistent with $t_N(d)$ for $S = 7/2$ in Fig. 4(c).

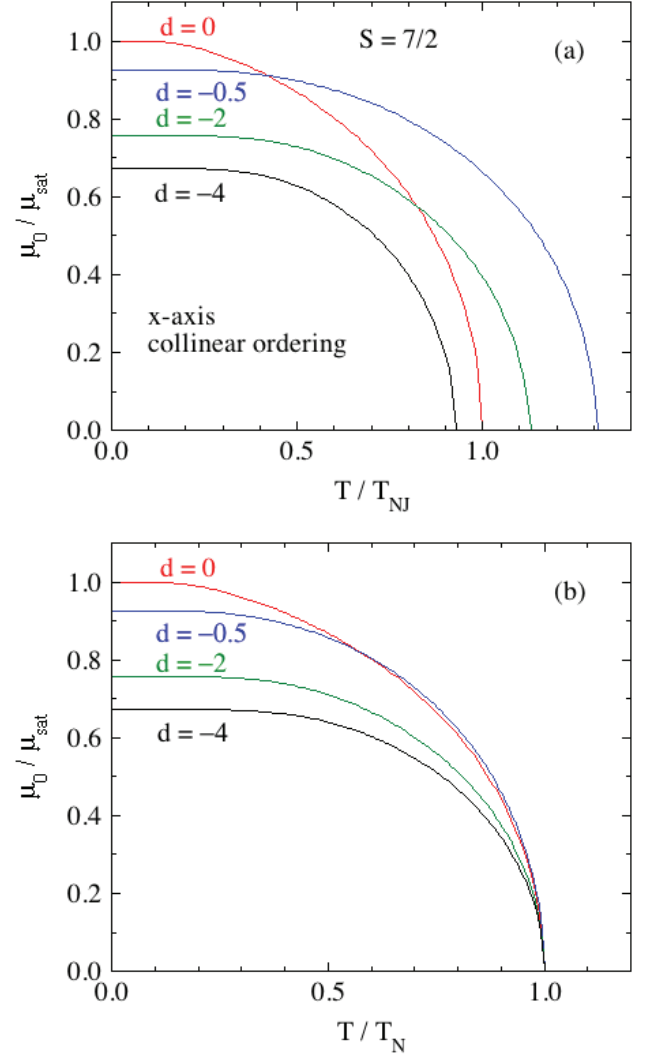


FIG. 31: (Color online) Same as Fig. 30 except for $S = 7/2$ and $d = D/k_B T_{\text{NJ}} = 0, -0.5, -2$ and -4 .

X. SUMMARY

Theory was presented to calculate the magnetic and thermal properties of Heisenberg antiferromagnets with quantum uniaxial anisotropy of $-DS_z^2$ type. The uniaxial anisotropy was included exactly and the Heisenberg interactions were treated within the unified molecular field theory in which the various parameters are expressed in terms of measurable properties. This feature facilitates comparison of the theoretical predictions with experimental results compared to previous treatments in which the magnetic properties were expressed in terms of the Heisenberg exchange interactions themselves in addition to D .

Once the basic theory was formulated in Sec. II, it was applied to calculate many properties of these spin systems. Of greatest interest are likely those associated with $D > 0$ for which collinear AFM occurs along the

z axis. The zero-field properties calculated include the Néel temperature T_N versus D , the ordered moment versus D and temperature T , and the magnetic entropy, internal energy, heat capacity and free energy versus D and T . In the absence of an ordered moment above T_N , the heat capacity is a Schottky anomaly arising from the zero-field splittings of the energy levels. In addition to calculating the parallel susceptibility, we also obtained the perpendicular susceptibility using second-order perturbation theory. The high-field uniform magnetization along the z axis was calculated versus D and T , together with the average staggered magnetization per spin (the ordered moment) which is the AFM order parameter. A complete treatment of the magnetic properties of the spin-flop (SF) phase was also presented in which the applied field was along the z axis. We also considered the influence of a perpendicular field along the x axis on the magnetization and presented the perpendicular critical field versus D and T for the resulting second-order AFM/PM transition.

Together with the results for the paramagnetic (PM) and SF phases, these results were used to construct phase diagrams in the $H_z - T$ plane for spin $S = 1$, a particular value of D , and for three different values of $f_J \equiv \theta_{PJ}/T_{NJ}$. The value $f_J = -1$ is obtained, e.g., for a bipartite AFM spin lattice with equal nearest-neighbor AFM exchange interactions and no further-neighbor interactions. Upon algebraically increasing f_J , as occurs if ferromagnetic interactions are present, the phase diagrams evolve. For $f_J = -1$ and -0.7 the phase diagrams are similar to previous calculations. However, for $f_J = 0$ we find a topologically distinct phase diagram in which the SF phase exists as a bubble at finite H_z and T . It would be very interesting to extend the present work to a detailed study of how the phase diagram evolves with increasing f_J at fixed D .

We also studied the magnetic properties of systems with $D < 0$, which results in AFM ordering within the xy plane. We considered the case of collinear AFM ordering for which $T_N(D)$ and the ordered moment versus D and T were calculated.

It is interesting and useful to compare the magnetic and thermal results on the above systems with correspond-

ing results on noninteraction spin systems with quantum uniaxial anisotropy only. For this purpose such calculations were carried out and plots of the results made, which are included in the Supplementary Information [19].

Our treatment of the spin interactions in this paper by MFT has a number of deficiencies when compared with more rigorous treatments, as discussed previously [16]. These include an exponential decay in the heat capacity at low T and an exponential approach to saturation of the magnetization at low T whereas spin-wave theory predicts power-law behaviors for both quantities when anisotropy gaps in the spin-wave spectra are negligible over the T range of interest. A more fundamental deficiency of MFT is that the dimensionality of the spin lattice exchange interaction connectivity and associated strong quantum fluctuations in low-dimensional systems are not taken into account which can strongly suppress T_N and the ordered moment at $T = 0$. Yet another significant deficiency is that short-range AFM ordering effects above T_N are also not taken into account, which can result in a suppression of T_N compared with the MFT prediction (see, e.g., Ref. [28]).

The main purpose of this work was to provide a convenient and detailed framework to quantitatively estimate the influence of uniaxial anisotropy on the measured thermal and magnetic properties of real Heisenberg antiferromagnets from measurements of the anisotropic properties of single crystals. The influence of the magnetic dipole interaction in producing such anisotropies was previously considered in detail for a variety of spin lattices within the same unified MFT utilized here [4].

Acknowledgments

This work was supported by the U.S. Department of Energy, Office of Basic Energy Sciences, Division of Materials Sciences and Engineering. Ames Laboratory is operated for the U.S. Department of Energy by Iowa State University under Contract No. DE-AC02-07CH11358.

-
- [1] T. Nagamiya, K. Yosida, and R. Kubo. Antiferromagnetism. *Adv. Phys.* **4**, 1 (1955).
 - [2] J. Kanamori. Anisotropy and Magnetostriction in Ferromagnetic and Antiferromagnetic Materials, in *Magnetism*, Vol. 1, ed. G. T. Rado and H. Suhl (Adademic Press, New York, 1963), Chap. 4, pp. 127–203.
 - [3] M. I. Darby and E. D. Isaac. Magnetocrystalline Anisotropy of Ferro- and Ferrimagnetics. *IEEE Trans. Magnetics* **MA10**(2), 259–304 (1974).
 - [4] D. C. Johnston. Magnetic dipole interactions in crystals. *Phys. Rev. B* **93**, 014421 (2016).
 - [5] J. H. Van Vleck. *The Theory of Electric and Magnetic Susceptibilities* (Oxford University Press, Glasgow, 1932).
 - [6] R. L. Carlin. *Magnetochemistry* (Springer-Verlag, Berlin, 1986).
 - [7] K. Yosida. On the Antiferromagnetism of Single Crystals. *Prog. Theor. Phys.* **VI**, 691 (1951).
 - [8] J. H. Van Vleck. On the Theory of Antiferromagnetism. *J. Chem Phys.* **9**, 85 (1941).
 - [9] F. Keffer. Spin Waves. *Encyclopedia of Physics*, Vol. XVIII/2, ed. H. P. J. Wijn (Springer-Verlag, Berlin, 1966), pp. 1–273.
 - [10] Y. Itoh and J. Kanamori. Spin Wave Theory of Princi-

- pal Susceptibilities of the Heisenberg Antiferromagnet. J. Phys. Soc. Jpn. **33**, 315 (1972).
- [11] M. E. Lines. Sensitivity of Curie Temperature to Crystal-Field Anisotropy. I. Theory. Phys. Rev. **156**, 534 (1967).
 - [12] J. F. Devlin. Effect of Crystal-Field Anisotropy on Magnetically Ordered Systems. Phys. Rev. B **4**, 136 (1971).
 - [13] M. Tanaka and Y. Kondo. A Green Function Theory of an Anisotropic Antiferromagnet. J. Phys. Soc. Jpn. **34**, 934 (1973).
 - [14] I. Vilfan and S. Galam. Multicritical properties of uniaxial Heisenberg antiferromagnets. Phys. Rev. B **34**, 6428 (1986).
 - [15] D. C. Johnston. Magnetic Susceptibility of Collinear and Noncollinear Heisenberg Antiferromagnets. Phys. Rev. Lett. **109**, 077201 (2012).
 - [16] D. C. Johnston. Unified molecular field theory for collinear and noncollinear Heisenberg antiferromagnets. Phys. Rev. B **91**, 064427 (2015).
 - [17] For extensive comparisons of the unified MFT with experimental data, see D. C. Johnston. Unified molecular field theory for collinear and noncollinear Heisenberg antiferromagnets. arXiv:1407.6353v1 (version 1).
 - [18] J. Kanamori and H. Minatono. The Magnetic Anisotropy Constant in the Case of Strong Anisotropy. J. Phys. Soc. Jpn. **17**, 1759 (1962). The left-hand side of Eq. (A.4) in this paper should be $kT_N/(zJ)$ instead of kT_N/J , where z is the number of nearest neighbors interacting with a central spin with AFM exchange interaction J .
 - [19] Supplementary Information URL:
 - [20] B. R. Cooper. Sublattice Magnetization and Resonance Frequency of Antiferromagnets with Large Uniaxial Anisotropy. Phys. Rev. **120**, 1171 (1960).
 - [21] C. J. Gorter and T. van Peski-Tinbergen. Transitions and Phase Diagrams in an Orthorhombic Antiferromagnetic Crystal. Physica **XXII**, 273 (1956).
 - [22] E. Stryjewski and N. Giordano. Metamagnetism. Adv. Phys. **26**, 487 (1977).
 - [23] R. L. Carlin and A. J. van Duynveldt. Field-Dependent Magnetic Phenomena. Acc. Chem. Res. **13**, 231 (1986).
 - [24] W. Selke, M. Holschneider, R. Leidl, S. Wessel, G. Bannasch, and D. Peters. Uniaxially anisotropic antiferromagnets in and field along the easy axis. Physics Procedia **6**, 84 (2010).
 - [25] W. Selke. Evidence for a bicritical point in the XXZ Heisenberg antiferromagnet on a simple cubic lattice. Phys. Rev. E **83**, 042102 (2011).
 - [26] A. Honma, On the Magnetic Susceptibility of FeF_2 . J. Phys. Soc. Jpn. **15**, 456 (1960).
 - [27] R. C. Ohlmann and M. Tinkham. Antiferromagnetic Resonance in FeF_2 at Far-Infrared Frequencies. Phys. Rev. **123**, 425 (1961).
 - [28] D. C. Johnston, R. J. McQueeney, B. Lake, A. Honecker, M. E. Zhitomirsky, R. Nath, Y. Furukawa, V. P. Antropov, and Y. Singh. Magnetic exchange interactions in BaMn_2As_2 : A case study of the J_1 - J_2 - J_c Heisenberg model. Phys. Rev. B **84**, 094445 (2011).
 - [29] R. L. Carlin. Magnetochemistry of Ions in the 4A_2 Electronic State. Science **227**, 1291 (1985).
 - [30] K. E. Merabet, R. Burriel, R. L. Carlin, P. B. Hitchcock, K. R. Seddon, J. A. Zora, C. Gang, and K. Kopinga. Magnetic susceptibilities, specific heat, and crystal structure of four $S = 3/2$, three-dimensional antiferromagnets. Phys. Rev. B **42**, 665 (1990).