

This is the accepted manuscript made available via CHORUS. The article has been published as:

On-site attractive multiorbital Hamiltonian for d-wave superconductors

Christopher B. Bishop, Guangkun Liu, Elbio Dagotto, and Adriana Moreo

Phys. Rev. B **93**, 224519 — Published 29 June 2016

DOI: [10.1103/PhysRevB.93.224519](https://doi.org/10.1103/PhysRevB.93.224519)

On-site Attractive Multiorbital Hamiltonian for d -Wave Superconductors

Christopher B. Bishop,^{1,2} Guangkun Liu,^{1,3} Elbio Dagotto,^{1,2} and Adriana Moreo^{1,2}

¹*Department of Physics and Astronomy, University of Tennessee, Knoxville, TN 37966, USA*

²*Materials Science and Technology Division, Oak Ridge National Laboratory, Oak Ridge, TN 37831, USA*

³*Department of Physics, Beijing Normal University, Beijing 100875, China*

(Dated: June 8, 2016)

We introduce a two-orbital Hamiltonian on a square lattice that contains on-site attractive interactions involving the two e_g orbitals. Via a canonical mean-field procedure similar to the one applied to the well-known negative- U Hubbard model, it is shown that the new model develops d -wave (B_{1g}) superconductivity with nodes along the diagonal directions of the square Brillouin zone. This result is also supported by exact diagonalization of the model in a small cluster. The expectation is that this relatively simple attractive model could be used to address the properties of multiorbital d -wave superconductors in the same manner that the negative- U Hubbard model is widely applied to the study of the properties of s -wave single-orbital superconductors. In particular, we show that by splitting the e_g orbitals and working at three-quarters filling, such that the $x^2 - y^2$ orbital dominates at the Fermi level but the $3z^2 - r^2$ orbital contribution is nonzero, the d -wave pairing state found here phenomenologically reproduces several properties of the superconducting state of the high T_c cuprates.

PACS numbers: 71.10.Fd, 74.20.Rp, 74.20.-z

I. INTRODUCTION

Simple model Hamiltonians that can capture the basic aspects of the electronic collective states observed in complex materials, such as in the cases of antiferromagnetism or superconductivity, are crucial to advance the theoretical understanding of these nontrivial phases and to interpret and guide experimental efforts. The standard Hubbard and $t - J$ models have successfully allowed for the study of the properties of antiferromagnetic compounds in the undoped limit^{1,2} while the negative- U Hubbard model is a useful tool for the study of canonical s -wave superconductors, from the BCS regime in weak coupling to the realm of Bose-Einstein condensation in its strong coupling limit.³⁻⁵ The discovery of d -wave superconductivity in the high T_c cuprates created the need for an equivalent simple Hamiltonian to analyze d -wave condensates.^{6,7} While it is widely believed that upon doping both the Hubbard and $t - J$ models develop d -wave superconductivity, this regime is difficult to study because the signals of superconductivity may be hidden by other more dominant energy scales such as the superexchange J . In fact, numerically the evidence for long-range order superconductivity in these models is rather weak in realistic regimes of couplings. On the contrary, for the negative U Hubbard model, even in small systems such as 2×2 lattices, the s -wave pairing tendencies are already clearly apparent.^{8,9}

For these reasons, several efforts have been devoted to develop the analogous of the negative- U Hubbard model but for d -wave superconductors.¹⁰⁻¹³ The simplest approach is based on the single orbital case, to keep the number of degrees of freedom to a minimum. This rational is based on the fact that one single band, albeit composed of hybridized oxygen p and copper d orbitals, does define the Fermi surface of the high T_c cuprates.

However, in this case of a single orbital system, a pairing operator with d -wave symmetry has to locate the two electrons that form the Cooper pair in two different lattice sites, as opposed to the negative- U s -wave pairing operator that describes a rotationally invariant pair of electrons with opposite spin on a single lattice site. While an attractive on-site potential readily allows the formation of on-site Cooper pairs in the negative- U Hubbard model, interactions that bonds electrons in nearest neighbor sites, as required for d -wave pairing, tend to induce the formation of extended clusters of carriers that eventually leads to phase separation rather than superconductivity, as argued in previous work.¹⁰ By fine tuning parameters, or including the effects of long-range Coulomb repulsion, eventually pairing could be stabilized, but these extra interactions lead to models that are difficult to study. In addition, Hamiltonians where short range attraction competes with long-range repulsion could also form complex structures such as stripes that may compete with pairing^{14,15} or D -wave pairing may arise from dynamical density fluctuations near a quantum critical point.¹⁶ While magnetism is considered a crucial factor in the mechanism that generates d -wave pairing in the cuprates,¹⁷⁻¹⁹ finding a simple effective model involving only charge and spin degrees of freedom that readily displays robust d -wave superconductivity remains elusive.

The discovery of high T_c superconductivity in the iron-based pnictides and selenides has provided a novel playground to investigate the potentially crucial role played by having many simultaneously active degrees of freedom involved in the mechanism of superconductivity.^{20,21} While there are indications of either s - or d -wave symmetry in the superconducting order parameter of representative members of this family of compounds, it is clear that the orbital degree of freedom must be included in the

theoretical description. In fact, at least three d -orbitals contribute to determine the Fermi surfaces. When these orbital degrees of freedom are included, it is sometimes forgotten that they themselves contribute to determine the symmetry of the order parameters. In fact, the pairing operators for the pnictides are classified according to both their spatial and orbital symmetry properties.^{22–25}

The key observation in this publication is that the addition of the orbital degree of freedom allows for the possibility of developing *on-site* pairing operators whose symmetry is non trivial, namely non s -wave. More specifically, in this publication we will explicitly show that an on-site pairing operator with d -wave (B_{1g}) symmetry can be constructed for a two-orbital system with hybridized bands on a square lattice. Moreover, we show that on-site inter-orbital pairing tendencies can be generated via an on-site interorbital attraction and an effectively antiferromagnetic “Hund coupling” term. The strength of the attraction and effective Hund coupling is tuned with a single parameter V which in turn determines the strength of the superconducting order. We believe that the weak coupling regime of this model will allow for the study of the properties of generic d -wave superconductors in the same manner that the BCS limit can be studied with the negative U Hubbard model, while the strong coupling limit will unveil a novel unexplored regime where a Bose condensation of d -wave pairs dominates. In other words, all the fruitful investigations carried out in the past for the negative U Hubbard model can be now revisited employing a novel model with robust d -wave pairing, without the complication of phase separation, opening a broad avenue of research.

The paper is organized as follows: in Section II the Hamiltonian for the new multiorbital d -wave model is presented. A mean-field study of the Hamiltonian is performed in Section III. Section IV is devoted to the exact diagonalization of the model in a small cluster and the calculation of the d -wave and s -wave pairing correlations. A final discussion of the main results is presented in Section V.

II. THE MD MODEL

The tight-binding term of the multiorbital d -wave model (dubbed the MD model) introduced here results from applying the Slater-Koster²⁶ method to the $x^2 - y^2$ and $3z^2 - r^2$ d -orbitals using a square lattice. It is well known that these are the two orbitals of relevance in the colossal magnetoresistive manganites.²⁷ Also several authors have considered these two same orbitals to model the cuprates: despite the fact that only one band of mostly $x^2 - y^2$ character determines the Fermi surface, in practice this band is at least weakly hybridized with the $3z^2 - r^2$ orbital.^{28–32} Using the Slater-Koster formalism

we obtain

$$H_{\text{TB}} = - \sum_{\mathbf{i}, \hat{\nu}, \alpha, \alpha', \sigma} (t_{\alpha, \alpha'} c_{\mathbf{i}, \alpha, \sigma}^\dagger c_{\mathbf{i} + \hat{\nu}, \alpha', \sigma} + h.c.) - \mu \sum_{\mathbf{i}, \alpha} n_{\mathbf{i}, \alpha} + \delta \sum_{\mathbf{i}} n_{\mathbf{i}, 2}, \quad (1)$$

where $c_{\mathbf{i}, \alpha, \sigma}^\dagger$ creates an electron at site \mathbf{i} , orbital α , and with spin projection σ . The orbital label $\alpha = 1$ (2) indicates the $x^2 - y^2$ ($3z^2 - r^2$) orbital. $\hat{\nu}$ is a unit vector that takes the values $\hat{\mathbf{x}}$ or $\hat{\mathbf{y}}$. The hoppings are given by $t_{1,1} = t_1$, $t_{2,2} = t_2$, and $t_{1,2} = \tau_\nu t_3$ where $\tau_{\hat{\mathbf{x}}} = 1$ and $\tau_{\hat{\mathbf{y}}} = -1$ (note that this last sign difference is crucial to obtain the d -wave pairing). While the actual amplitudes t_i depend on the overlap of integrals, it is customary to consider them as free parameters that are chosen to reproduce the shape of the Fermi surface of the system to be studied.³³ μ is the chemical potential and $n_{\mathbf{i}, \alpha}$ is the number operator. The parameter δ breaks the energy degeneracy between the e_g orbitals, as it occurs in the cuprates. The tight-binding portion of the Hamiltonian can be written in momentum-space via the Fourier transform $c_{\mathbf{j}, \alpha, \sigma}^\dagger = \frac{1}{\sqrt{N}} \sum_{\mathbf{k}} e^{-i\mathbf{k} \cdot \mathbf{j}} c_{\mathbf{k}, \alpha, \sigma}^\dagger$ becoming

$$H_{\text{TB}} = \sum_{\mathbf{k}, \sigma} [T_{\mathbf{k}}^{11} c_{\mathbf{k}, 1, \sigma}^\dagger c_{\mathbf{k}, 1, \sigma} + T_{\mathbf{k}}^{22} c_{\mathbf{k}, 2, \sigma}^\dagger c_{\mathbf{k}, 2, \sigma} + (T_{\mathbf{k}}^{12} c_{\mathbf{k}, 1, \sigma}^\dagger c_{\mathbf{k}, 2, \sigma} + h.c.)], \quad (2)$$

with

$$T_{\mathbf{k}}^{11} = -2t_1(\cos k_x + \cos k_y) - \mu, \quad (3)$$

$$T_{\mathbf{k}}^{22} = -2t_2(\cos k_x + \cos k_y) + \delta - \mu, \quad (4)$$

$$T_{\mathbf{k}}^{12} = 2t_3(\cos k_x - \cos k_y). \quad (5)$$

While indeed the hoppings t_i could be adjusted to reproduce the shape of a particular Fermi surface, to simplify the calculations we adopt the values

$$t_1 = \frac{3t_0}{4}, \quad (6)$$

$$t_2 = \frac{t_0}{4}, \quad (7)$$

and

$$t_3 = -\frac{\sqrt{3}t_0}{8}, \quad (8)$$

so that all the hoppings t_i can be expressed in terms of one single parameter t_0 (again, note that the hopping t_3 also has a sign difference between the x and y directions, crucial for d -wave pairing). The tight-binding dispersion, with the energy in units of t_0 , is shown in panel (a) of Fig. 1 for the non-hybridized special case where $t_3 = 0$.

In this case, the band with the larger (smaller) bandwidth has pure $x^2 - y^2$ ($3z^2 - r^2$) character and it is indicated with a red (blue) line in the figure. The band dispersion for the hybridized case (nonzero t_3), that will be our main focus with regards to the existence of d -wave pairing, is shown in panel (b) of Fig. 1. The colors indicate the mixture of the two orbitals in each of the bands. It can be observed that this orbital mixing is the strongest along the $\Gamma - X$ direction where a gap separates the bands that otherwise would cross as shown in the non-hybridized case. On the other hand, along the diagonal of the Brillouin zone, $M - \Gamma$, there is no gap and the two bands still cross each other regardless of the value of t_3 . The bandwidth is $W = 6t_0$ as long as $|\delta| \leq 3t_0$. Note that we have selected $\delta = -t_0$ and we have chosen a chemical potential μ , indicated by a dashed line in the figures, that fixes the electronic density to three electrons per site, which means that the lower band is filled and the upper band is half-filled with an overall electronic density $\langle n \rangle = 1.5$. It is clear that one band plays the dominant role to determine the Fermi surface shape shown in panel (c) for the hybridized case. The colors indicate that this Fermi surface is mostly of $d_{x^2-y^2}$ character, as in the case of the real cuprates, and the orbital mixing is maximized along the $\Gamma - X$ and $\Gamma - Y$ directions while it is zero along the diagonals.

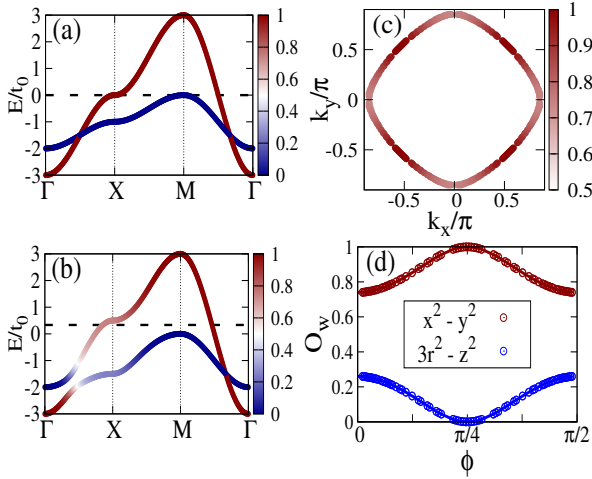


FIG. 1: (color online) Band dispersion for the tight-binding term of the MD model discussed here: (a) is the non-hybridized case ($t_3 = 0$) and (b) the hybridized case ($t_3 = -\sqrt{3}t_0/8$); the dashed line indicates the chemical potential position that leads to $\langle n \rangle = 1.5$; (c) Fermi surface corresponding to the tight-binding Hamiltonian of panel (b). In panels (a), (b), and (c) the colors indicate the orbital composition of the bands, with the scale ranging from 0 (blue, denoting $3z^2 - r^2$) to 1 (red, denoting $x^2 - y^2$). Panel (d) contains the orbital composition of the band that determines the Fermi surface of panel (c): the red (blue) circles indicate the weight of the $x^2 - y^2$ ($3z^2 - r^2$) orbital.

The Hamiltonian must transform as the A_{1g} representation of the C_{4v} group of the square lattice. Then, since $\cos k_x - \cos k_y$ transforms like B_{1g} in Eq. 5, the product of operators $c_{\mathbf{k},1,\sigma}^\dagger c_{\mathbf{k},2,\sigma}$ also has to transform like B_{1g} . In fact, Eq. 2 can be rewritten as

$$H_{\text{TB}}(\mathbf{k}) = \sum_{\mathbf{k},\sigma} \Psi_{\mathbf{k},\sigma}^\dagger \xi_{\mathbf{k}} \Psi_{\mathbf{k},\sigma}, \quad (9)$$

where $\Psi_{\mathbf{k},\sigma}^\dagger = (c_{\mathbf{k},1,\sigma}^\dagger, c_{\mathbf{k},2,\sigma}^\dagger)$ and

$$\xi_{\mathbf{k}} = \epsilon_{\mathbf{k}} \sigma_0 + \gamma_{\mathbf{k}} \sigma_1 + \delta_{\mathbf{k}} \sigma_3, \quad (10)$$

with σ_i the Pauli matrices and

$$\epsilon_{\mathbf{k}} = \frac{(T_{\mathbf{k}}^{11} + T_{\mathbf{k}}^{22})}{2} = -(t_1 + t_2)(\cos k_x + \cos k_y) + \frac{\delta}{2} - \mu, \quad (11)$$

$$\delta_{\mathbf{k}} = \frac{(T_{\mathbf{k}}^{11} - T_{\mathbf{k}}^{22})}{2} = -(t_1 - t_2)(\cos k_x + \cos k_y) - \frac{\delta}{2}, \quad (12)$$

and

$$\gamma_{\mathbf{k}} = T_{\mathbf{k}}^{12} = 2t_3(\cos k_x - \cos k_y). \quad (13)$$

The expressions above establish that the orbital matrix σ_1 transforms like B_{1g} , while σ_0 and σ_3 transform like A_{1g} .

The orbital composition of the band that determines the Fermi surface is displayed in Fig. 1 (d) as a function of the angle ϕ , which is 0 when \mathbf{k}_F is along the x axis and $\pi/2$ when it is along the y axis. The B_{1g} character of the hybridization becomes clear since at $\phi = \pi/4$ the band is not hybridized, namely it consists of a pure $x^2 - y^2$ orbital. This means that a pairing operator of the form

$$\Delta_{\mathbf{i}}^{(D)\dagger} = c_{\mathbf{i},1,\uparrow}^\dagger c_{\mathbf{i},2,\downarrow}^\dagger - c_{\mathbf{i},1,\downarrow}^\dagger c_{\mathbf{i},2,\uparrow}^\dagger, \quad (14)$$

will transform as B_{1g} and, therefore, it is a d -wave pairing operator.

The next step is to construct an interaction term to be added to the Hamiltonian that would favor d -wave pairing. Based on the symmetry considerations above, this term can be written as

$$H_{\text{int}} = -V \sum_{\mathbf{i}} \Delta_{\mathbf{i}}^{(D)\dagger} \Delta_{\mathbf{i}}^{(D)}, \quad (15)$$

by analogy with the attraction that leads to s -wave pairing ($-U \sum_{\mathbf{i}} n_{\mathbf{i},\uparrow} n_{\mathbf{i},\downarrow} = -U \sum_{\mathbf{i}} \Delta_{\mathbf{i}}^{(S)\dagger} \Delta_{\mathbf{i}}^{(S)}$ with $\Delta_{\mathbf{i}}^{(S)} = c_{\mathbf{i},\downarrow} c_{\mathbf{i},\uparrow}$) in the negative- U Hubbard model. Expanding Eq. 15 in terms of the $c_{\mathbf{i},\alpha,\sigma}^\dagger$ operators it can be shown that

$$H_{\text{int}} = 2V \sum_{\mathbf{i}} \mathbf{S}_{\mathbf{i},1} \cdot \mathbf{S}_{\mathbf{i},2} - \frac{V}{2} \sum_{\mathbf{i}} n_{\mathbf{i},1} n_{\mathbf{i},2}, \quad (16)$$

where $\mathbf{S}_{\mathbf{i},\alpha} = \frac{1}{2} \sum_{\sigma,\beta} c_{\mathbf{i},\alpha,\sigma}^\dagger \boldsymbol{\sigma}^{\gamma,\beta} c_{\mathbf{i},\alpha,\sigma}$ and $n_{\mathbf{i},\alpha} = \sum_{\sigma} c_{\mathbf{i},\alpha,\sigma}^\dagger c_{\mathbf{i},\alpha,\sigma}$. Notice that these are precisely two of

the terms that are already present in the interaction portion of the standard (repulsive) multiorbital Hubbard model, but now with couplings of opposite signs (qualitatively similar as to how the sign of U is reversed in the one-orbital Hubbard model to induce s -wave pairing).³⁴ Thus, an intuitive view of the interaction term introduced here is that it promotes spin singlet formation via an interorbital spin antiferromagnetic coupling (i.e. the opposite of the canonical Hund's rule coupling that is ferromagnetic) as well as promoting pairing via an interorbital electronic attraction, the latter being similar to the intraorbital electronic attraction of the negative- U Hubbard model. The total Hamiltonian for the multiorbital d -wave model is then

$$H_{\text{MD}} = H_{\text{TB}} + H_{\text{int}}. \quad (17)$$

As in the case of the negative- U Hubbard model, the attractive interactions that appear in H_{int} should be understood as *effective* interactions that mimic the net effect of the (often complex) actual physical mechanism that causes the attraction in the d -wave channel. This real pairing mechanism may involve the spin, orbital, and/or lattice, and our model is an effective-model representation of those physical processes.

III. MEAN FIELD STUDY

As in the case of the negative- U Hubbard model, a simple mean-field approximation is here expected to capture the essence of the ground state of the new proposed d -wave model. The interacting term H_{int} in momentum space is given by

$$H_{\text{int}} = -\frac{V}{N} \sum_{\mathbf{k}, \mathbf{k}', \sigma, \sigma'} \sigma \sigma' c_{\mathbf{k},1,\sigma}^\dagger c_{-\mathbf{k},2,-\sigma}^\dagger c_{-\mathbf{k}',2,\sigma'} c_{\mathbf{k}',1,-\sigma'}. \quad (18)$$

Introducing the standard mean-field expectation values $b_{\mathbf{k}'} = \langle c_{-\mathbf{k}',-\alpha,\downarrow} c_{\mathbf{k}',\alpha,\uparrow} \rangle$ and $b_{\mathbf{k}}^\dagger = \langle c_{\mathbf{k},\alpha,\uparrow}^\dagger c_{-\mathbf{k},-\alpha,\downarrow}^\dagger \rangle$ and performing the substitution $c_{\mathbf{k},\alpha,\uparrow}^\dagger c_{-\mathbf{k},-\alpha,\downarrow}^\dagger = b_{\mathbf{k}}^\dagger + (c_{\mathbf{k},\alpha,\uparrow}^\dagger c_{-\mathbf{k},-\alpha,\downarrow}^\dagger - b_{\mathbf{k}}^\dagger)$ (and an analogous substitution for the product of annihilation operators), the mean-field results are obtained. As usual, the fluctuations around the average given by $(c_{\mathbf{k},\alpha,\uparrow}^\dagger c_{-\mathbf{k},-\alpha,\downarrow}^\dagger - b_{\mathbf{k}}^\dagger)$ are assumed to be small. The resulting mean-field Hamiltonian is given by

$$H_{\text{MF}} = \sum_{\mathbf{k}} \Psi_{\mathbf{k}}^\dagger H_{\mathbf{k}} \Psi_{\mathbf{k}} + \sum_{\mathbf{k}} (T_{\mathbf{k}}^{11} + T_{\mathbf{k}}^{22}) + 2V\Delta^2 N, \quad (19)$$

where the generalized Nambu spinor is $\Psi_{\mathbf{k}} = (c_{\mathbf{k},1,\uparrow}, c_{\mathbf{k},2,\uparrow}, c_{-\mathbf{k},1,\downarrow}^\dagger, c_{-\mathbf{k},2,\downarrow}^\dagger)^T$, while $H_{\mathbf{k}}$ is a 4×4 matrix given by

$$H_{\mathbf{k}} = \begin{pmatrix} \xi_{\mathbf{k}} & -V\Delta\sigma_1 \\ -V\Delta\sigma_1 & -\xi_{\mathbf{k}} \end{pmatrix}, \quad (20)$$

where we have defined $\Delta = \langle c_{\mathbf{k},\alpha,\uparrow}^\dagger c_{-\mathbf{k},-\alpha,\downarrow}^\dagger \rangle = \langle c_{-\mathbf{k}',-\alpha,\downarrow} c_{\mathbf{k}',\alpha,\uparrow} \rangle$.

Similarly as for the case of magnetic order in the multiorbital Hubbard model,³⁵ here we found that a finite value of the attractive coupling strength V is needed to stabilize a nontrivial solution with a nonzero gap³⁶ (this is different from the case of the negative- U Hubbard model where a non-trivial solution occurs for any $|U| > 0$ at any density). More specifically, we have found numerically that a non-trivial solution appears for $V > t_0$ which is clearly still in the weak coupling regime since the bandwidth is $W = 6t_0$. In panel (a) of Fig. 2 the mean-field energy as a function of the gap parameter Δ is presented parametric with V at the electronic density $\langle n \rangle = 1.5$. The particular value of Δ that provides the minimum mean-field energy is indicated for each value of the attraction. The reason why pairing does not become

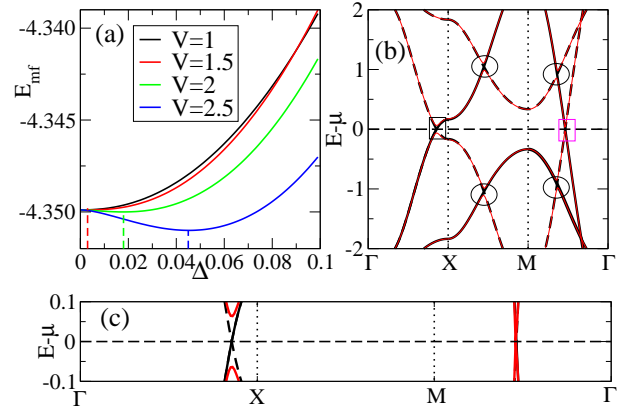


FIG. 2: (color online) (a) Mean-field energy vs. the gap parameter Δ parametric with the strength of the attraction V , at $\langle n \rangle = 1.5$. The value of Δ that minimizes the energy in each case is indicated with the dashed lines; (b) Band structure along the directions $\Gamma - X - M - \Gamma$ using the mean-field approximation for the H_{MD} model for the cases $V = 2$ (thin orange lines) and $V = 0$ (black line), with the continuous lines denoting the tight binding dispersion and the dashed lines the replicas mean-field “shadow” bands. The ellipses indicate the gaps that open below and above the FS due to the orbital mixing, the black rectangle shows the gap at the FS, and the magenta rectangle shows the d -wave node at the FS; (c) Detail corresponding to the black and magenta rectangles in panel (b).

stabilized with an infinitesimal attraction is due to the fact that if Eq. 20 is written in the base in which $\xi_{\mathbf{k}}$ is diagonal, the 2×2 blocks $B = -V\Delta\sigma_1$ become

$$B = \begin{pmatrix} V_{\text{intra}} & V_{\text{inter}} \\ V_{\text{inter}} & -V_{\text{intra}} \end{pmatrix}, \quad (21)$$

where $V_{\text{intra}} = 2V\Delta u_{\mathbf{k}} v_{\mathbf{k}}$ is the effective intraband pairing and $V_{\text{inter}} = V\Delta(u_{\mathbf{k}}^2 - v_{\mathbf{k}}^2)$ is the effective interband pairing and $u_{\mathbf{k}}$ and $v_{\mathbf{k}}$ are the elements of the unitarian matrix U that performs the change of base transformation and satisfy $u_{\mathbf{k}}^2 + v_{\mathbf{k}}^2 = 1$ ³⁷. The intraband potentials have opposite signs in each band. In addition, when

$|k_x| = |k_y|$ the matrix $\xi_{\mathbf{k}}$ is diagonal, since the orbitals are not hybridized along this line, and $u_{\mathbf{k}} = 1$ while $v_{\mathbf{k}} = 0$. In this case, the 4 eigenvalues of Eq. 20 are given by

$$\lambda = \pm T_{\mathbf{k}}^{22} \pm \sqrt{(T_{\mathbf{k}}^{22})^2 + V^2 \Delta^2}. \quad (22)$$

Since at the FS (see panel (d) of Fig. 1) $u_{\mathbf{k}}^2 - v_{\mathbf{k}}^2$ is always larger than 0 it is clear that V_{inter} never vanishes preventing the existence of a pure intraband attraction that would allow for the stabilization of a gap for any non-zero value of the attraction V .

As in the case of multi-orbital magnetism gaps in the band structure appear not only at the Fermi surface (FS), but also at lower energies inside the Fermi sea. The mean-field band structure for the case of $V = 2$ is indicated by the red lines in panel (b) of Fig. 2 while the continuous (dashed) black lines denote the (“shadow”) band dispersion in the non-interacting case. It can be observed that the interorbital attraction opens a gap at the FS, as indicated by the black rectangle along the $\Gamma - X$ direction and shown in detail in panel (c) of the figure. However, a node remains along the diagonal direction $M - \Gamma$, as highlighted by the magenta rectangle in panel (b) and detailed in panel (c) of the figure. Strictly speaking, Eq. 22 shows that at the node there is a small gap given by $2(T_{\mathbf{k}}^{22} - \sqrt{(T_{\mathbf{k}}^{22})^2 + V^2 \Delta^2})$ which is negligible for small values of V , as in Fig. 2, but eventually the node will be removed in the strong coupling limit³⁸.

The internal gaps that appear both above and below the FS due to the interorbital interaction are indicated with ellipses. Notice that the gap along the FS is modulated by a function $f(k_x, k_y)$ with nodes for $|k_x| = |k_y|$, which arises from the matrix elements of the change of base matrix that transforms the system from the orbital to the band representation³⁸.

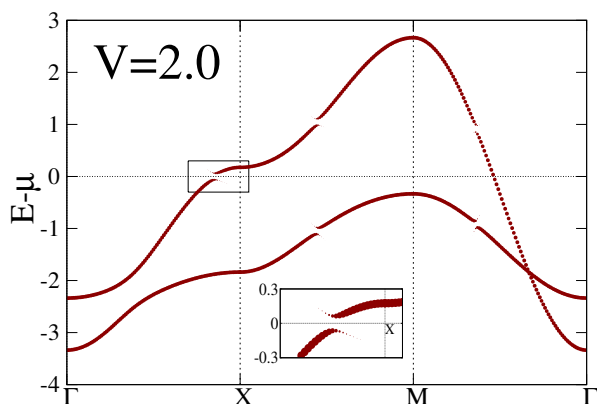


FIG. 3: (color online) The spectral function $A(\mathbf{k}, \omega)$ along the directions $\Gamma - X - M - \Gamma$ in the mean-field approximation for the H_{MD} model, working at $V = 2$. The inset highlights the weak intensity “shadow” spectral weight below and above the gaps opened by the attraction V .

We have also calculated the spectral function $A(\mathbf{k}, \omega)$ for the case of $V = 2$. This mean-field spectral weight is shown in Fig. 3. It can be observed that at the locations of the gaps, namely at the FS but also below and above that FS, the spectral weight is reduced and “shadow” spectral weight appears across the gap. In other words, the single peak in the spectral function now splits into two. Notice that the opening of gaps located away from the FS is an effect caused by the interorbital interaction and it could explain the puzzling result recently observed in some iron superconductors where a superconducting gap appears in a band that is below the Fermi surface.³⁹

IV. EXACT DIAGONALIZATION USING 2×2 CLUSTERS

It is well-known that the tendencies towards s -wave pairing are clear in the negative- U Hubbard model even already in a rather small 2×2 cluster.⁹ For this reason, we found useful to perform an exact diagonalization of the novel MD model in this small cluster size (because the number of degrees of freedom now includes the orbital, this is the largest non-tilted square cluster that can be fully diagonalized exactly). Working in subspaces with a fixed number of particles ranging from 0 to 16 we found the ground state energies and studied their behavior varying the chemical potential μ for several values of the attraction V . In Fig. 4 the squares indicate the zero-momentum Fourier transform of the d -wave pairing correlation functions $\langle \Delta_{\mathbf{i}}^{(D)} \Delta_{\mathbf{i}+\mathbf{r}}^{(D)\dagger} \rangle$ for the case $N = 12$, namely $\langle n \rangle = 1.5$ in the 2×2 cluster as a function of the attraction V . For comparison, the circles indicate the results for the s -wave pairing operator in the negative- U Hubbard model as a function of $|U|$ given by the $\mathbf{k} = 0$ Fourier transform of $\langle \Delta_U^{(S)}(\mathbf{i}) \Delta_U^{(S)\dagger}(\mathbf{i}+\mathbf{r}) \rangle$ with $\Delta_U^{(S)\dagger}(\mathbf{i}) = c_{\mathbf{i},\uparrow}^\dagger c_{\mathbf{i},\downarrow}^\dagger$. In both models, the pairing operators expectation values rapidly increase with the attraction, but in the inset it can be noticed that in the negative- U model the pairing monotonously increases with $|U|$ while in the MD model there is a jump at $V \approx 0.7$ with a monotonous increase only afterwards. This behavior is in qualitative agreement with the mean-field result indicating that the superconducting state is stabilized only at a finite value of V of order unity. For comparison the onsite intraorbital s -wave pairing correlations for the MD model using the pairing operator $\Delta_{\mathbf{i}}^{(S)\dagger} = \sum_{\alpha} c_{\mathbf{i},\alpha,\uparrow}^\dagger c_{\mathbf{i},\alpha,\downarrow}^\dagger$ were also calculated (see diamonds in the figure). Clearly, there is no pairing in the s -wave channel, as expected.

Additional evidence of pairing in the MD model is obtained by studying the behavior of the ground state energy varying the chemical potential. In Fig. 5 the ground state energies for the states with even (odd) number of particles are indicated with a straight (dashed) line. As in the negative- U Hubbard model, only states with *even* number of particles are stable, indicating that the system displays pairing tendencies at all densities. The in-

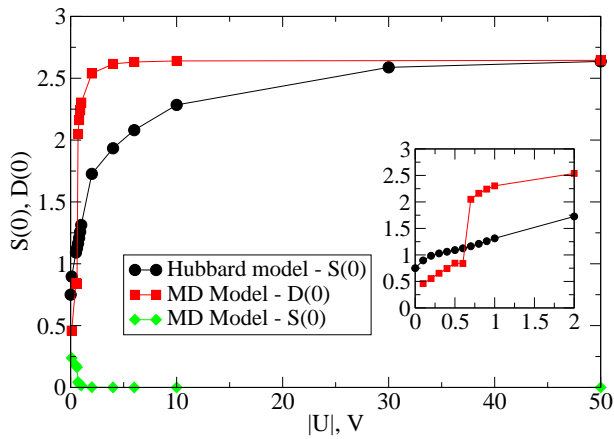


FIG. 4: (color online) Exact diagonalization results using 2×2 clusters. Shown is the Fourier transform at momentum zero, $D(0)$, of the d -wave pairing correlations for the MD model (with $\langle n \rangle = 1.5$ i.e. $N=12$) vs. the on-site attraction strength V (squares). The diamonds denote $S(0)$, the Fourier transform of the on-site s -wave pairing correlations. For comparison, $S(0)$ for the negative U Hubbard model is also shown varying the strength of the attraction U (circles). The inset shows $D(0)$ for the MD model and $S(0)$ for the negative- U Hubbard model in the weak coupling regime.

set shows in more detail that all states with even number of particles can be stabilized with an adequate chemical potential tuning suggesting that the system does not have phase separation⁴⁰, a problem previously observed in proposed d -wave models involving nearest-neighbor attraction, as opposed to the on-site attractions used here. We have also verified explicitly, by inspection of the wave functions, that the relative symmetry between all the N -even ground states is B_{1g} ,⁴¹ as expected.

V. DISCUSSION

In this publication, we have presented a two-orbital Hamiltonian H_{MD} with on-site attraction that can generate d -wave superconductivity due to the non-trivial symmetry of the overlap integrals between hybridized orbitals that form the bands at the Fermi surface. In particular, this minimum model for d -wave pairing contains two e_g orbitals on a square lattice. Via a canonical mean-field calculation, we have shown that this model, with an attractive on-site interorbital interaction and an effective antiferromagnetic Hund interaction, indeed supports d -wave superconductivity if the orbitals $x^2 - y^2$ and $3z^2 - r^2$ are non-degenerate. In multiorbital materials, it is possible that interorbital pairing occurs at the Fermi surface. Moreover, it was shown that the interorbital attraction also opens gaps away from the Fermi surface, a phenomenon already experimentally observed, but not yet explained, in the pnictides.³⁹ In addition, in analogy with

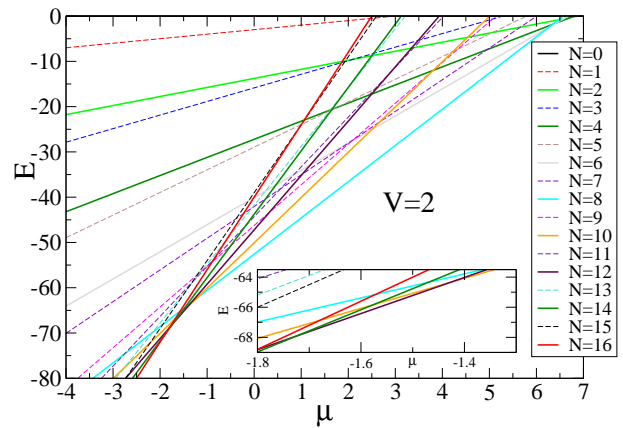


FIG. 5: (color online) Exact diagonalization results corresponding to a 2×2 cluster. Shown are the lowest energy levels for each possible value of N as a function of the chemical potential for the MD model. The inset allows to see that the states with $N = 14, 12$, and 10 can be stabilized as ground states by the chemical potential for $V = 2$.

the well known negative- U Hubbard model, that despite the local attraction can be used to study phenomenologically BCS superconductors with extended pairs in real space, it is expected that this new simple model could be applied to the phenomenological study of the properties of d -wave superconductors because the on-site character of the interactions in the MD model readily stabilizes the d -wave superconducting state without phase separation tendencies. This is to be contrasted with more physically realistic, but far more challenging, models in which d -wave pairing is expected to result from a fine tuning of the competition between long-range Coulomb repulsion and a short-range attraction induced by antiferromagnetism. In this context complex extended structures, such as stripes or inhomogeneous states, can be formed as observed both in the cuprates and in the colossal magnetoresistive manganites,^{14,27} and they tend to compete with uniform superconductivity.

Similarly as the negative U one-orbital Hubbard model can be deduced from the Holstein model with electron-phonon interactions under appropriate approximations, it would be desirable to couple electrons in a multiorbital context to bosonic degrees of freedom, representing either phonons or magnons, and find out what effective electronic toy model is found by “integrating out” the bosons. We conjecture that the model proposed here may be at least part of that resulting effective model.

It is important to remark that the symmetry of the pairing order parameter in the MD model can be changed by modifying the lattice geometry or the orbitals involved. For example, if the d_{xz} and d_{yz} orbitals are considered, still using a square lattice, the symmetry of the on-site order parameter becomes B_{2g} , i.e., with nodes along the x and y axes of the Brillouin zone.^{23,24} Also

note that while we have focused on electronic density $\langle n \rangle = 1.5$ in order to ensure a single band FS, the d -wave state is stabilized for all other densities as it is the case in the negative- U Hubbard model. The addition of hoppings beyond nearest-neighbor sites to the tight-binding portion of the Hamiltonian can be used to fine-tune the shape of any desired Fermi surface, as long as the hoppings are compatible with the constraints imposed by the Slater-Koster analysis. Finally, using different forms of the tight-binding portion of the Hamiltonian to study the properties of d -wave superconductors would allow to establish what non-trivial properties of d -wave supercon-

ductors are universal and which ones are merely material dependent.

VI. ACKNOWLEDGMENTS

The authors gratefully acknowledge discussions with Cristian Batista. This work was supported by the National Science Foundation, under Grant No. DMR-1404375.

-
- ¹ J. Hubbard, Proc. R. Soc. London, Ser. A **276**, 238 (1963).
 - ² F.C. Zhang and T.M. Rice, Phys. Rev. B **37**, 3759 (1988).
 - ³ R.T. Scalettar, E.Y. Loh, J.E. Gubernatis, A. Moreo, S.R. White, D.J. Scalapino, R.L. Sugar, and E. Dagotto, Phys. Rev. Lett. **62**, 1407 (1989).
 - ⁴ A. Moreo and D.J. Scalapino, Phys. Rev. Lett. **66**, 946 (1991).
 - ⁵ Mohit Randeria, Nandini Trivedi, Adriana Moreo and Richard T. Scalettar, Phys. Rev. Lett. **69**, 2001 (1992).
 - ⁶ J. G. Bednorz and K. A. Müller, Z. Phys. B **64**, 189 (1986).
 - ⁷ J. R. Kirtley, C. C. Tsuei, J. Z. Sun, C. C. Chi, Lock See Yu-Jahnes, A. Gupta, M. Rupp, and M. B. Ketchen, Nature **373**, 225 (1995).
 - ⁸ E. Dagotto, Rev. Mod. Phys. **66**, 763 (1994).
 - ⁹ A. Moreo, Phys. Rev. B **45**, 4907 (1992).
 - ¹⁰ E. Dagotto, J. Riera, Y. C. Chen, A. Moreo, A. Nazarenko, F. Alcaraz and F. Ortolani, Phys. Rev. B **49**, 3548 (1994).
 - ¹¹ A. Nazarenko, A. Moreo, E. Dagotto, and J. Riera, Phys. Rev. B **54**, R768 (1996).
 - ¹² D. S. Rokhsar and S. A. Kivelson, Phys. Rev. Lett. **61**, 2376 (1988).
 - ¹³ F.F. Assaad, M. Imada, and D.J. Scalapino, Phys. Rev. Lett. **77**, 4592 (1996).
 - ¹⁴ V. J. Emery and S. A. Kivelson, Physica C **209**, 597 (1993).
 - ¹⁵ J. M. Tranquada, B. J. Sternlieb, J. D. Axe, Y. Nakamura, and S. Uchida, Nature **375**, 561 (1995).
 - ¹⁶ A. Perali, C. Castellani, C. Di Castro, and M. Grilli, Phys. Rev. B **54**, 16216 (1996).
 - ¹⁷ D. J. Scalapino, Physics Reports **250**, 329 (1995).
 - ¹⁸ J. R. Schrieffer, X-G. Wen, and S.-C. Zhang, Phys. Rev. Lett. **60**, 944 (1988).
 - ¹⁹ P. W. Anderson, Science **235**, 1196 (1987).
 - ²⁰ D. C. Johnston, Adv. Phys. **59**, 803 (2010).
 - ²¹ P. Dai, J. P. Hu, and E. Dagotto, Nat. Phys. **8**, 709 (2012).
 - ²² Yuan Wan and Qiang-Hua Wang, EPL **85**, 57007 (2009).
 - ²³ M. Daghofer, A. Moreo, J. A. Riera, E. Arrigoni, D. J. Scalapino, and E. Dagotto, Phys. Rev. Lett. **101**, 237004 (2008).
 - ²⁴ A. Moreo, M. Daghofer, J. A. Riera, and E. Dagotto, Phys. Rev. B **79**, 134502 (2009).
 - ²⁵ M. Daghofer, A. Nicholson, A. Moreo, and E. Dagotto, Phys. Rev. B **81**, 014511 (2010).
 - ²⁶ J. C. Slater and G. F. Koster, Phys. Rev. **94**, 1498 (1954).
 - ²⁷ E. Dagotto, T. Hotta, and A. Moreo, Physics Reports **344**, 1 (2001).
 - ²⁸ L. F. Feiner, M. Grilli, and C. Di Castro, Phys. Rev. B **45**, 10647(1992).
 - ²⁹ F. Buda, D. L. Cox, and M. Jarrell, Phys. Rev. B **49**, 1255(1994).
 - ³⁰ H. Sakakibara, H. Usui, K. Kuroki, R. Arita, and H. Aoki, Phys. Rev. Lett. **105**, 057003 (2010).
 - ³¹ X. Wang, H. T. Dang, and A. J. Millis, Phys. Rev. B **84**, 014530 (2011).
 - ³² S. W. Jang, T. Kotani, H. Kino, K. Kuroki, and M. J. Han, Scientific Reports **5**, 12050 (2015).
 - ³³ For the manganites $t_1 = 3t_0/4$, $t_2 = t_0/4$ and $t_3 = -\sqrt{3}t_0/4$.
 - ³⁴ Notice that in the multiorbital Hubbard Hamiltonian the relationship $U = U' + 2J$ has to be satisfied to maintain the invariance under rotations for degenerate orbitals. However, in the model discussed here the two orbitals are not degenerate.
 - ³⁵ R. Yu, K. T. Trinh, A. Moreo, M. Daghofer, J.A. Riera, S. Haas, and E. Dagotto, Phys. Rev. B **79**, 104510 (2009).
 - ³⁶ This behavior also occurs in the $U - t - t'$ model, see for example D. Duffy and A. Moreo, Phys. Rev. B **52**, 15607 (1995).
 - ³⁷ Notice that the values of $u_{\mathbf{k}}^2$ ($v_{\mathbf{k}}^2$) along the Fermi surface are indicated in panel (d) of Fig. 1 by the red (blue) symbols.
 - ³⁸ We observe that the node along the diagonal is lifted for values of $V \approx 4$ when the value of the mean-field chemical potential becomes different from the non-interacting one.
 - ³⁹ H. Miao, T. Qian, X. Shi, P. Richard, T. K. Kim, M. Hoesch, L. Y. Xing, X.-C. Wang, C.-Q. Jin, J.-P. Hu, and H. Ding, Nature Communications **6**, 6056 (2015).
 - ⁴⁰ The absence of phase separation is to be expected as a result of the Pauli exclusion principle which also prevents phase separation in the negative U Hubbard model.
 - ⁴¹ We found that the ground state with N particles has A_{1g} (B_{1g}) symmetry if $N/2$ is even (odd). This means that the states with N and $N \pm 2$ particles have to be connected by a pairing operator with B_{1g} symmetry.